

Lane County

Tax Distribution Detail

For September 1 - 30, 2020

Funds Distributed on October 14, 2020





To all Lane County Taxing Districts:

Below is a summary, and detailed documents, showing the amount paid to your district either by LGP deposit or by ACH on October 14, 2020 for taxes collected 9/1/20 through 9/30/20. This includes the Home for Good (Formerly known as HACSA) distribution.

The summary sheets are in alphabetical order however you may notice we have combined information for those of you who collect for multiple districts.

To find your detailed Fund Revenue Distribution sheet(s), please do a search (Ctrl+F) for your specific identifying fund-code located to the left of your district name. If you need to search for multiple districts, utilize Adobe's prior screen navigation keyboard shortcut (Alt + Left Arrow) which acts as a browser "back" button.

These reports are also available on our website at https://lanecounty.org/cms/One.aspx?portalId=3585881&pageId=4082568. If you have any questions please contact Andrew Bemiller at andrew.bemiller@co.lane.or.us or Crystal Nevins at crystal.nevins@co.lane.or.us.

^{*}Please note: Since early 2017, Lane County has posted all tax distribution reports online. Please note that Lane County will no longer be providing year end summary reports. All distribution information will be available at our website anytime. Please contact us if you need any assistance navigating to our website or obtaining your districts detailed information.



				In Lieu of Tax -	
Fund-Code	<u>District Name</u>	Tax Distribution	CG UR Taxes	<u>HACSA</u>	<u>Total</u>
45-4114	Alsea School District 7J	23.91	-	-	23.91
60-6004	Bailey Spencer Rural Fire Protection District	301.16	-	-	301.16
45-4052	Bethel School District 52	39,247.33	-	754.62	40,001.95
47-4521	Bethel School District 52 Bond	9,909.69	-	232.43	10,142.12
45-4090	Blachly School District	753.94	-	-	753.94
67-6705	Blue River Water District	49.05	-	-	49.05
50-5005	City of Coburg	1,538.15	-	-	1,538.15
50-5006	Coburg Urban Renewal	786.83	-	-	786.83
50-5010	City of Cottage Grove	10,236.80	11.56	4,882.88	15,131.24
50-5015	City of Creswell	2,148.30	-	1,051.87	3,200.17
50-5030	City of Eugene	263,694.62	-	30,995.58	294,690.20
50-5031	Eugene Urban Renewal Downtown	5,482.91	-	649.99	6,132.90
50-5033	Eugene Urban Renewal Riverfront	5,002.99	-	714.49	5,717.48
50-5032	Eugene Urban Renewal SL Downtown	114.30	-	-	114.30
50-5037	Eugene 10	0.70	-	-	0.70
50-5036	Eugene Tax 13	1.55	-	-	1.55
50-5038	Eugene TD93-06	3.90	-	-	3.90
50-5034	Eugene Urban Renewal Special Levy-Riverfront	30.47	-	-	30.47
50-5039	City of Eugene-Eug93-06TD	0.93	-	-	0.93
50-5041	City of Eugene-Eug97-05	0.48	-	-	0.48
50-5035	City of Florence	6,016.29	-	1,363.29	7,379.58
50-5040	City of Junction City	5,788.38	-	3,063.62	8,852.00
50-5045	City of Lowell	317.36	-	-	317.36
50-5050	City of Oakridge	2,342.78	-	-	2,342.78
50-5055	City of Springfield	70,036.98	-	24,046.55	94,083.53
50-5057	Glenwood Urban Renewal Dist.	2,011.64	-	5,727.30	7,738.94
50-5056	Springfield Downtown UR	1,391.20	-	553.01	1,944.21
81-8101	Lane County Metropolitan WW Ser District	626.91	-	-	626.91
81-8102	LANE COUNTY MWWSDIL	0.17	-	-	0.17
50-5060	City of Veneta	3,449.24	-	2,923.25	6,372.49
50-5065	City of Westfir	282.49	-	-	282.49
60-6008	Coburg Rural Fire Protection District	1,305.53	-	-	1,305.53
62-6008	Coburg RFPD - Bond	45.19	-	-	45.19
45-4040	Creswell School District 40	11,751.63	-	2,669.17	14,420.80
67-6707	Creswell Water Control District	4.61	-	-	4.61
45-4066	Crow-Applegate-Lorane School District 66	3,948.43	-	-	3,948.43
05-0000	Lane Education Service District	17,277.21	0.42	2,162.89	19,440.52
45-4071	Lowell School District 71	3,183.45	-	-	3,183.45
45-4079	Marcola School District 79J	2,926.71	-	-	2,926.71
68-9010	Dearborn Island Water Control	11.23	-		11.23
60-6020	Dexter Rural Fire Protection District	757.74	-		757.74
74-0000	Dexter Sanitary Dist.	20.95	-	-	20.95
60-6028	Eugene Rural Fire Protection District	815.61	-	-	815.61
45-4004	Eugene School District 4J	268,702.39	-	31,750.66	300,453.05
69-6925	Fern Ridge Library District	1,389.70	-	391.58	1,781.28
45-4028	Fern Ridge School District 28J	14,850.50	-	3,565.76	18,416.26
68-6830	Fertile District Improvement	3.32	-	-	3.32



Fund-Code	District Name	Tax Distribution	CG UR Taxes	<u>In Lieu of Tax -</u> HACSA	Total
67-6710	Glenwood Water District	424.34	-	-	424.34
60-6032	Goshen Rural Fire Protection District	1,444.99	_	_	1,444.99
60-6048	Pleasant Hill Rural Fire Protection District	857.70	<u> </u>	<u> </u>	857.70
45-4155 45-4055	Harrisburg School District 7 Harrisburg School District/Wyatt	481.52 11.65	-	-	481.52 11.65
47-4111	HARRISBURG SCHOOL DISTRICT	69.52		<u> </u>	69.52
60-6034	Hazeldell Fire District	323.13	_		323.13
			-	-	
67-6715	Heceta Water District	46.51	-	-	46.51
60-6036	Junction City Rural Fire Protection District	2,801.53	-	803.05	3,604.58
45-4069	Junction City School District 69	15,955.68	-	3,081.82	19,037.50
68-6835	Junction City Water Control District	609.96	-	-	609.96
68-6836	Junction City Water Control District-SPECIAL	76.12	-	-	76.12
60-6039	Lake Creek Rural Fire Protection District	256.55	-	-	256.55
48-4180	Lane Community College	64,088.93	1.65	8,201.78	72,292.36
24-1789	LANE COUNTY General Fund	95,274.51	2.67	12,393.07	107,670.25
24-1900	LANE COUNTY General Fund (Late file penalty)	741.44	-	· -	741.44
15-1715	LANE COUNTY OPERATING GENERAL FUND	93.92	-	-	93.92
290-170	Lane County Local Option	35,835.64	-	5,483.92	41,319.56
30-0690	Lane County	45.63	-	-	45.63
36-1706	Lane County General Obligation Bonds	913.98	-	-	913.98
67-6720	Mapleton Water District CAFR Interest Tier 1&2	0.18 117,762.38	-	-	0.18
56-0001 24-0109	Lane County Misc Fees	231,623.28	-	-	231,623.28
68-6840	MOHAWK DISTRICT IMPROVEMENT CO.	0.02	-	-	0.02
242-576	Lane County Ext Svc Local Option - OSU	980.18	-	149.60	1,129.78
60-6040	Lane Fire Authority	8,859.14	-	1,007.16	9,866.30
60-6030	Lane County Fire District #1	1,111.42		1,007.10	1,111.42
		874.51		232.39	1,106.90
69-6950	Lane Library District		-	232.39	
45-4143	Lincoln County School District 143	559.40	-	-	559.40
45-4165	Lincoln County School District 165	4.60	-	-	4.60
45-4170	Linn-Benton-Lincoln ESD	67.30	-	-	67.30
60-6042	Lorane Rural Fire Protection District	238.53	-	-	238.53
60-6044	Lowell Rural Fire Protection District	1,028.87	-	-	1,028.87
57-0000	Manufactured Structure Ombudsman Fee	100.80	-	-	100.80
60-6060	Mapleton Fire Department	225.07	-	-	225.07
45-4032	Mapleton School District 32	2,057.22	-	-	2,057.22
67-6725	Marcola Water District	25.67	-	-	25.67
60-6072	McKenzie Fire & Rescue	3,127.42	-	-	3,127.42
62-6072	McKenzie RFPD - Bond	3.52	-	-	3.52
67-6727	McKenzie Palisades Water Supply Corp	13.46	-	-	13.46
73-6727	Water District Bond Retirement	0.19	-	-	0.19
45-4068	McKenzie School District 68	4,599.07	-	-	4,599.07
60-6045	Mohawk Valley Rural Fire Protection District	1,597.52	-	-	1,597.52
60-6046	Monroe Rural Fire Protection District	65.88	-	-	65.88
45-4102	Monroe School District 1J	177.50	-	-	177.50
64-0000	Noti Lighting	0.56	-	-	0.56



				In Lieu of Tax -	
Fund-Code	<u>District Name</u>	Tax Distribution	CG UR Taxes	<u>HACSA</u>	<u>Total</u>
45-4076	Oakridge School District 76	3,857.25	-	-	3,857.25
55-0000	Oregon Dept. of Forestry	663.57	-	-	663.57
55-0001	Oregon Dept. of Forestry	639.05	-	-	639.05
55-0002 55-0003	Oregon Dept. of Forestry Oregon Dept. of Forestry	949.07 1,224.57	-	<u>-</u>	949.07 1,224.57
45-4001	Pleasant Hill School District 1	10,087.61	-	-	10,087.61
75-0000	Port of Siuslaw	697.33	-	66.50	763.83
67-6735	Rainbow Water & Fire District	3,172.29	-	172.12	3,344.41
70-7010	River Road Park & Rec District	4,204.67	-	374.36	4,579.03
68-6845	River Road Water Control Subdistrict 1	28.54	-	-	28.54
67-6740	River Road Water District	2,205.56	-	173.68	2,379.24
60-6052	Santa Clara Rural Fire Protection District	2,240.32	-	66.75	2,307.07
67-6900	Shangri La Water District	111.52	-	-	111.52
69-6975	Siuslaw Public Library District	2,102.82	-	232.76	2,335.58
60-6056	Siuslaw Rural Fire Protection District	4,825.06	-	694.50	5,519.56
45-4097	Siuslaw School District 97J	21,639.71	-	2,109.95	23,749.66
60-6065	South Lane Co. Fire & Rescue	7,299.81	1.94	1,887.11	9,188.86
60-6064	South Lane Co. Fire Protection District	74.51	-	-	74.51
60-6012	South Lane Co. Fire & Rescue(Creswell RFPD)	34.88	-	-	34.88
45-4045	South Lane School District 45J	22,466.81	12.44	4,173.68	26,652.93
45-4019	Springfield School District 19	79,051.57	-	19,410.61	98,462.18
60-6068	Swisshome Deadwood Rural Fire Protection District	147.20	-	-	147.20
60-6075	Upper McKenzie Rural Fire Protection District	503.74	-	-	503.74
50-5043	Urban Renewal-City of Florence	1,013.58	-	260.07	1,273.65
50-5061	Veneta Urban Renewal Agency	1,556.45	-	1,345.52	2,901.97
65-0000	Western Lane Ambulance District	3,259.06	-	357.19	3,616.25
60-6080	Willakenzie Rural Fire Protection District	1,248.41	-	37.92	1,286.33
70-7020	Willamalane Park & Rec District	24,539.73	-	7,509.15	32,048.88
60-6084	Zumwalt Rural Fire Protection District	689.95	-	-	689.95
Total		1,554,577.23	30.68	187,723.60	1,742,331.51

Amount to be Distributed	Current Pay Pe	\$	30.68	
	No Row River Urbar	n Renewal		
City of Cottage Grove Urba	n Renewal Distribution			
		Percent of		Amount
Taxing District		Total		Distributed
Lane County	24-1789	7.7604103%	\$	2.38
Lane County Bond	24-1769	0.9488338%		0.29
City of Cottage Grove	50-5010	37.6645500%		11.56
Lane Community College	40,4400	3.7800708%	<u>'</u>	1.16
LCC Bond	48-4180	1.5868848%		0.49
Lane ESD	05-0000	1.3628038%		0.42
South Lane School Dist.	45 4045	29.0218586%	'	8.89
South Lane SD Bond	45-4045	11.5642936%		3.55
South Lane RFPD	60-6065	6.3102943%		1.94
			\$	30.68
Any amount collected for the				
Has been added to the Fund	Revenue Distribution for yo	our LGP or Bank	Deposit Tota	l.



Fund Revenue Distribution For Period

District	Fund	Account	Description	Year	Period Revenue
LANE CO	UNTY				
	15-1715	OPERATING GENERAL FUND			
		15-1715-27101	Revenue	1987	\$1.25
				1986	\$17.16
		15-1715-27102	Interest Revenue	1987	\$5.02
				1986	\$70.49
				Fund Total:	\$93.92
	24-1789		_		
		24-1789-27101	Revenue	2019	\$41,161.40
				2018	\$15,064.05
				2017	\$10,536.84
				2016	\$5,292.31
				2015	\$2,803.44
				2014	\$1,726.10
				2013	\$140.02
				2012	\$101.36
				2011	\$120.42
				2010	\$95.54
				2009	\$34.06
				2008	\$45.11
				2005	(\$33.51)
				2002	\$61.53
				2001	\$56.73
				1996	\$7.23
				1995	\$1.60
				1987	\$152.32
				1986	\$93.84
				1985	\$131.09
				1984	\$120.02
				1983	\$12.46
		24-1789-27102	Interest Revenue	2019	\$2,706.01
				2018	\$2,814.67
				2017	\$3,116.37
				2016	\$2,145.17
				2015	\$1,530.45
				2014	\$1,188.29
				2013	\$102.59
				2012	\$84.09
				2011	\$113.83
				2010	\$100.29
				2009	\$39.53
				2008	\$57.35
				2005	(\$50.64)
				2002	\$118.90
				2001	\$115.94
				1987	\$611.55
				1986	\$385.57
				1985	\$1,118.82
				1984	\$1,121.16
				1983	\$130.61
		24-1789-27103	Refund Interest Revenue	2020	\$0.00
		24-1789-27203	In Lieu Of	2020	\$12,393.07



Fund Revenue Distribution For Period

trict Fur	nd Account	Description	Year	Period Revenu
			Fund Total:	\$107,667.5
24-	1900 LATE FILING PENALTIES	_		
	24-1900-27101	Revenue	2019	\$358.9
			2018	\$122.0
			2017	\$74.8
			2016	\$39.5
			2015	\$19.4
			2014	\$12.2
			2013	\$0.9
			2012	\$0.7
			2011	\$1.0
			2010	\$0.8
			2009	\$0.3
			2008	\$0.3
			2005	(\$0.2
			2002	\$0.3
			2001	\$0.6
	24-1900-27102	Interest Revenue	2019	\$23.5
			2018	\$22.8
			2017	\$22.1
			2016	\$16.0
			2015	\$10.5
			2014	\$8.4
			2013	\$0.7
			2012	\$0.6
			2011	\$0.9
			2010	\$0.9
			2009	\$0.3
			2008	\$0.5 \$0.5
			2005	(\$0.4
			2002	\$0.7
			2001	\$1.3
242	2-5766015 LANE COUNTY EXT SV	C L OCAL OPTION	Fund Total:	\$741.4
	242-5766015-27101	Revenue	2019	\$486.9
	242 37 000 13 27 10 1	revende	2018	\$178. <i>′</i>
			2017	\$176. \$124.8
			2016	\$62.6
	242-5766015-27102	Interest Revenue	2019	
	242-3700013-27102	interest Revenue		\$32.0
			2018	\$33.3
			2017	\$36.9
		5 (11 () 5	2016	\$25.3
		Refund Interest Revenue	2020	\$0.0
	242-5766015-27103			\$149.6
	242-5766015-27103 242-5766015-27203	In Lieu Of	2020	
290	242-5766015-27203		Fund Total:	\$1,129.7
290				
290	242-5766015-27203 0-1706 LANE COUNTY LOCAL OP	ΓΙΟΝ	Fund Total:	\$1,129.7
290	242-5766015-27203 0-1706 LANE COUNTY LOCAL OP	ΓΙΟΝ	Fund Total:	\$1,129.7 \$17,854.
290	242-5766015-27203 0-1706 LANE COUNTY LOCAL OP	ΓΙΟΝ	Fund Total: 2019 2018	\$1,129.7 \$17,854. \$6,115.





Fund Revenue Distribution For Period

District	Fund	Account	Description	Year	Period Revenue
		290-1706-27101	Revenue	2014	\$741.18
				2013	\$59.58
		290-1706-27102	Interest Revenue	2019	\$1,173.76
				2018	\$1,142.63
				2017	\$935.26
				2016	\$642.72
				2015	\$659.98
				2014	\$510.22
				2013	\$43.67
		290-1706-27103	Refund Interest Revenue	2020	\$0.05
		290-1706-27203	In Lieu Of	2020	\$5,483.92
				Fund Total:	\$41,319.56
	30-0690	LANE COUNTY			
		30-0690-27101	Revenue	1987	\$4.22
				1986	\$4.79
		30-0690-27102	Interest Revenue	1987	\$16.95
				1986	\$19.67
				Fund Total:	\$45.63
	36-1706		_		
		36-1706-27101	Revenue	2014	\$142.01
				2013	\$11.85
				2012	\$8.83
				2011	\$10.83
				2010	\$8.42
				2009	\$3.12
				2008	\$4.27
				2005	(\$3.40
				2002	\$8.07
				2001	\$7.87
				1996	\$1.34
				1995	\$0.48
				1987	\$13.07
		36-1706-27102	Interest Revenue	2014	\$97.76
				2013	\$8.69
				2012	\$7.34
				2011	\$10.23
				2010	\$8.84
				2009	\$3.65
				2008	\$5.47
				2005	(\$5.14
				2002	\$15.58
				2001	\$16.09
				1987	\$52.46
				1985	\$224.13
				1984	\$225.67
				1983	\$26.45
				Fund Total:	\$913.98
	64-0000		Davianus	2042	# 0.40
		64-0000-27101	Revenue	2018	\$0.12
				2016	\$0.12
				2015	\$0.05





Fund Revenue Distribution For Period

64-0000-27101 64-0000-27102	Revenue Interest Revenue	2014 1987 1986 1985 1984 2018 2002 2001 1987 1986 1985	\$0.02 \$0.01 \$0.01 \$0.02 \$0.02 \$0.01 \$0.01 \$0.01 \$0.04 \$0.04
64-0000-27102	Interest Revenue	1986 1985 1984 2018 2002 2001 1987 1986 1985	\$0.01 \$0.02 \$0.02 \$0.01 \$0.01 \$0.01 \$0.04 \$0.04
64-0000-27102	Interest Revenue	1985 1984 2018 2002 2001 1987 1986 1985	\$0.02 \$0.02 \$0.01 \$0.01 \$0.04 \$0.04
64-0000-27102	Interest Revenue	1984 2018 2002 2001 1987 1986 1985	\$0.02 \$0.01 \$0.01 \$0.01 \$0.04 \$0.04
64-0000-27102	Interest Revenue	2018 2002 2001 1987 1986 1985	\$0.01 \$0.01 \$0.01 \$0.04 \$0.04
64-0000-27102	Interest Revenue	2002 2001 1987 1986 1985	\$0.01 \$0.01 \$0.04 \$0.04
		2001 1987 1986 1985	\$0.01 \$0.04 \$0.04
		1987 1986 1985	\$0.04 \$0.04
		1986 1985	\$0.04
		1985	
			\$0.04
		1984	
			\$0.04
		Fund Total:	\$0.56
		District Total:	\$151,912.45
		Totals by Year: 2020	\$18,026.64
		2019	\$63,796.80
		2018	\$25,493.34
		2017	\$18,009.48
		2016	\$9,809.58
		2015	\$6,232.90
		2014	\$4,426.26
		2013	\$368.08
		2012	\$202.97
		2011	\$257.29
		2010	\$214.85
		2009	\$81.04
		2008	\$113.09
		2005	(\$93.42)
		2002	\$205.21
		2001	\$198.70
		1996	\$8.57
		1995	\$2.08
		1987	\$856.89
		1986	\$591.57
		1985	\$1,474.10
		1983	\$1,474.10 \$1,466.91
		1984	\$1,466.91 \$169.52





Fund Revenue Distribution For Period

District	Fund	Account	Description	Year	Period Revenue
LANE CO	OUNTY -	MISCELLANEOUS REVENUE			
	01-9000	D PREPAYMENTS			
		01-9000-27101-011	Prepay Suspense	2020	(\$3,250.40)
		01-9000-27101-020	Prepay Exempt Transfer	2020	\$2,209.49
		01-9000-27101-022	Prepay Personal	2020	\$5,650.74
		01-9000-27101-023	Prepay Manufactured Structure	2020	\$32,931.88
		01-9000-27101-024	Prepay Plat	2020	\$125,671.40
		01-9000-27101-025	Prepay Farm Deferrals	2020	\$3,203.89
		01-9000-27101-032	Prepay Forest	2020	\$1,271.54
		01-9000-27101-033	Prepay Clerical Error	2020	\$337.60
				Fund Total:	\$168,026.14
	1001	REFUNDS & OVER/SHORT			
		01-0000-11002	Over and Short	2020	\$5,628.97
		01-0000-27105	Refund	2020	\$29,700.92
				Fund Total:	\$35,329.89
	24-0000				
		24-0000-27101	Revenue	2019	\$280.00
				2018	\$140.00
				2017	\$60.00
				2016	\$7,032.07
				2015	\$2,975.44
				2014	\$6,214.71
				2013	\$60.00
				2012	\$40.00
				2011	\$60.00
				2010	\$20.00
				2009	\$45.76
				1983	\$3,674.21
		24-2710450-46652	Warrant Recording Fee Revenue	2019	\$448.00
				2018	\$224.00
				2017	\$96.00
				2016	\$32.00
				2015	\$73.80
				2014	\$96.00
				2013	\$96.00
				2012	\$64.00
				2011	\$96.00
				2010	\$32.00
				2009	\$73.22
		24-2710460-46652	HCSD Recording Fee Revenue	2016	\$21.00
				2015	\$48.43
				2014	\$63.00
				2013	\$63.00
				2012	\$32.00
				2011	\$48.00
				2010	\$16.00
				2009	\$36.61
	24-0109	9 LC - MISC FEES		Fund Total:	\$22,261.25
	∠∪ I U	24-0109-43370-040	Foreclosure Fee	2016	\$100.00
				2015	\$950.00



Run: 10/1/2020 11:01:39 AM

Fund Revenue Distribution For Period

District	Fund	Account	Description	Year	Period Revenue
		24-0109-43370-040	Foreclosure Fee	2014	\$4,125.00
				1983	\$50.00
		24-0109-44450-020	Public Information(PTM)	2020	\$386.00
		24-0109-44450-080	Public Information(Appraisal)	2020	\$85.00
		24-0109-46684-020	AT Application Fee	2020	\$100.00
		24-0109-48985-040	Bank Return Item Fee	2019	\$105.00
				2018	\$35.00
				2016	\$70.00
				Fund Total:	\$6,006.00
				District Total:	\$231,623.28
				Totals by Year: 2020	\$203,927.03
				2019	\$833.00
				2018	\$399.00
				2017	\$156.00
				2016	\$7,255.07
				2015	\$4,047.67
				2014	\$10,498.71
				2013	\$219.00
				2012	\$136.00
				2011	\$204.00
				2010	\$68.00
				2009	\$155.59
				1983	\$3,724.21



Fund Revenue Distribution For Period

District	Fund	Account	Description	Year	Period Revenue
STATE C	OF OREG	GON			
	56-0000	CAFR INTEREST TIER 1			
		56-0000-27102	Interest Revenue	2019	\$16,206.91
				2018	\$15,746.55
				2017	\$14,767.28
				2016	\$8,663.49
				2015	\$5,111.29
				2014	\$3,912.70
				2013	\$589.75
				2012	\$457.54
				2011	\$627.20
				2010	\$560.88
				2009	\$225.53
				2008	\$320.47
				2005	(\$276.59)
				2002	\$654.23
				2001	\$630.00
				1987	\$4,663.44
				1986	\$4,749.93
				1985	\$5,424.80
				1984	\$5,461.82
				1983	\$640.08
				Fund Total:	\$89,137.30
	56-0001				
		56-0001-27102	Interest Revenue	2019	\$5,244.88
				2018	\$5,160.56
				2017	\$4,875.18
				2016	\$2,929.04
				2015	\$1,774.09
				2014	\$1,379.35
				2013	\$195.24
				2012	\$157.10
				2011	\$211.45
				2010	\$190.01
				2009	\$75.48
				2008	\$104.27
				2005	(\$96.75)
				2002	\$211.38 \$208.67
				2001	\$208.67 \$1,031.73
				1987	\$1,031.73 \$1,057.85
				1986	\$1,057.85 \$1,842.76
				1985	\$1,842.76 \$1,855.36
				1984 1983	\$1,855.36 \$217.43
				Fund Total:	\$28,625.08
				i unu i vial.	Ψ20,020.00



Run: 10/1/2020 11:01:39 AM

Fund Revenue Distribution For Period

From 09-01-2020 To 09-30-2020

Totals by Year: 2019 \$21,451.7 2018 \$20,907. 2017 \$19,642.4 2016 \$11,592.5 2015 \$6,885.5 2014 \$5,292.6 2013 \$784.5 2012 \$614.6 2011 \$838.6 2010 \$750.6 2009 \$301.6 2009 \$301.6 2008 \$424.7 2008 \$424.7 2002 \$865.6 2001 \$838.6 1987 \$5,695.7	trict	Fund	Account	Description	Year	r Period Revenue
2018 \$20,907. 2017 \$19,642.4 2016 \$11,592.8 2015 \$6,885.3 2014 \$5,292.0 2013 \$784.8 2012 \$614.6 2011 \$838.6 2010 \$750.8 2009 \$301.0 2009 \$301.0 2008 \$424.3 2005 (\$373.3 2002 \$865.6 2001 \$838.6 1987 \$5,695.7 1986 \$5,807.7					District Tota	al: \$117,762.38
2017 \$19,642.4 2016 \$11,592.6 2015 \$6,885.3 2014 \$5,292.0 2013 \$784.6 2012 \$614.6 2011 \$838.6 2010 \$750.8 2009 \$301.0 2008 \$424.7 2005 (\$373.3 2002 \$865.6 2001 \$838.6 1987 \$5,695.7					Totals by Year: 2019	9 \$21,451.79
2016 \$11,592.6 2015 \$6,885.3 2014 \$5,292.0 2013 \$784.5 2012 \$614.6 2011 \$838.6 2010 \$750.8 2009 \$301.0 2008 \$424.3 2005 (\$373.3 2002 \$865.6 2001 \$838.6 1987 \$5,695.7					2018	8 \$20,907.11
2015 \$6,885.3 2014 \$5,292.0 2013 \$784.5 2012 \$614.6 2011 \$838.6 2010 \$750.6 2009 \$301.0 2008 \$424.3 2005 (\$373.3 2002 \$865.6 2001 \$838.6 1987 \$5,695.7					2017	7 \$19,642.46
2014 \$5,292.0 2013 \$784.9 2012 \$614.6 2011 \$838.6 2010 \$750.8 2009 \$301.0 2008 \$424.7 2005 (\$373.3 2002 \$865.6 2001 \$838.6 1987 \$5,695.7					2016	6 \$11,592.53
2013 \$784.5 2012 \$614.6 2011 \$838.6 2010 \$750.8 2009 \$301.0 2008 \$424.7 2005 (\$373.3 2002 \$865.6 2001 \$838.6 1987 \$5,695.7					2015	5 \$6,885.38
2012 \$614.6 2011 \$838.6 2010 \$750.6 2009 \$301.6 2008 \$424.7 2005 (\$373.6 2002 \$865.6 2001 \$838.6 1987 \$5,695.7					2014	4 \$5,292.05
2011 \$838.6 2010 \$750.8 2009 \$301.0 2008 \$424.7 2005 (\$373.3 2002 \$865.6 2001 \$838.6 1987 \$5,695.7 1986 \$5,807.7					2013	3 \$784.99
2010 \$750.8 2009 \$301.0 2008 \$424.3 2005 (\$373.3 2002 \$865.6 2001 \$838.6 1987 \$5,695.7					2012	2 \$614.64
2009 \$301.0 2008 \$424.7 2005 (\$373.3 2002 \$865.6 2001 \$838.6 1987 \$5,695.7					2011	1 \$838.65
2008 \$424.7 2005 (\$373.3 2002 \$865.6 2001 \$838.6 1987 \$5,695.7 1986 \$5,807.7					2010	0 \$750.89
2005 (\$373.3 2002 \$865.6 2001 \$838.6 1987 \$5,695.7 1986 \$5,807.7					2009	9 \$301.01
2002 \$865.6 2001 \$838.6 1987 \$5,695. 1986 \$5,807.7					2008	8 \$424.74
2001 \$838.6 1987 \$5,695. 1986 \$5,807.7					2005	5 (\$373.34
1987 \$5,695. ⁻ 1986 \$5,807. ⁻					2002	2 \$865.61
1986 \$5,807.7					2001	1 \$838.67
					1987	7 \$5,695.17
					1986	6 \$5,807.78
					1985	

1984

1983

\$7,317.18

\$857.51



District Fund	Account	Description	Year	Period Revenue
CITY OF COBUR	G			
50-500	5 CITY OF COBURG			
	50-5005-27101	Revenue	2019	\$751.01
			2018	\$254.70
			2017	\$169.15
			2016	\$84.94
			2015	\$44.32
			2014	\$22.18
			2013	\$1.90
			2012	\$1.56
			2011	\$1.87
			2010	\$1.53
			2009	\$0.54
			2008	\$0.76
			2005	(\$0.60)
			2002	\$1.03
			2001	\$0.95
			1996	\$0.09
			1995	\$0.02
			1987	\$1.88
			1986	\$1.94
			1985	\$2.13
			1984	\$2.04
			1983	\$0.23
	50-5005-27102	Interest Revenue	2019	\$31.34
			2018	\$31.01
			2017	\$34.89
			2016	\$25.39
			2015	\$18.73
			2014	\$11.85
			2013	\$0.88
			2012	\$0.81
			2011	\$1.12
			2010	\$1.03
			2009	\$0.40
			2008	\$0.61
			2005	(\$0.58)
			2002	\$1.26 \$1.24
			2001	
			1987	\$5.19 \$5.50
			1986 1985	\$5.50 \$10.99
			1984	\$11.03 \$1.29
	50-5005-27103	Refund Interest Revenue	1983 2020	\$1.29 \$0.00
			Fund Total:	\$1,538.15



Run: 10/1/2020 11:01:39 AM

Fund Revenue Distribution For Period

From 09-01-2020 To 09-30-2020

CRECON			110111 03-01-2020 10 03-30-	2020	
District	Fund	Account	Description	Year	Period Revenue
				District Total:	\$1,538.15
				Totals by Year: 2020	\$0.00
				2019	\$782.35
				2018	\$285.71
				2017	\$204.04
				2016	\$110.33
				2015	\$63.05
				2014	\$34.03
				2013	\$2.78
				2012	\$2.37
				2011	\$2.99
				2010	\$2.56
				2009	\$0.94
				2008	\$1.37
				2005	(\$1.18)
				2002	\$2.29
				2001	\$2.19
				1996	\$0.09
				1995	\$0.02
				1987	\$7.07
				1986	\$7.44
				1985	\$13.12
				1	

\$13.07

\$1.52



District Fund	I Account	Description	Year	Period Revenue
CITY OF COTT	AGE GROVE			
50-50	010 CITY OF COTTAGE GROVE			
	50-5010-27101	Revenue	2019	\$4,639.19
			2018	\$1,695.74
			2017	\$1,185.83
			2016	\$600.02
			2015	\$318.00
			2014	\$197.32
			2013	\$15.95
			2012	\$11.60
			2011	\$14.20
			2010	\$11.22
			2009	\$3.93
			2008	\$5.23
			2005	(\$3.81)
			2002	\$6.37
			2001	\$5.90
			1996	\$1.02
			1995	\$0.25
			1987	\$16.70
			1986	\$18.84
			1985	\$21.81
			1984	\$19.85
			1983	\$2.44
	50-5010-27102	Interest Revenue	2019	\$193.58
			2018	\$206.35
			2017	\$244.44
			2016	\$179.25
			2015	\$134.51
			2014	\$105.47
			2013	\$7.43
			2012	\$6.11
			2011	\$8.52
			2010	\$7.48
			2009	\$2.90
			2008	\$4.23
			2005	(\$3.68)
			2002	\$7.82
			2001	\$7.65
			1987	\$46.13
			1986	\$53.26
			1985	\$112.35
			1984	\$112.16
			1983	\$13.24
	50-5010-27103	Refund Interest Revenue	2020	\$0.00
	50-5010-27203	In Lieu Of	2020	\$4,882.88
			Fund Total:	\$15,119.68



Run: 10/1/2020 11:01:39 AM

Fund Revenue Distribution For Period

From 09-01-2020 To 09-30-2020

CHECK					
District	Fund	Account	Description	Year	Period Revenue
				District Total:	\$15,119.68
				Totals by Year: 2020	\$4,882.88
				2019	\$4,832.77
				2018	\$1,902.09
				2017	\$1,430.27
				2016	\$779.27
				2015	\$452.51
				2014	\$302.79
				2013	\$23.38
				2012	\$17.71
				2011	\$22.72
				2010	\$18.70
				2009	\$6.83
				2008	\$9.46
				2005	(\$7.49
				2002	\$14.19
				2001	\$13.55
				1996	\$1.02
				1995	\$0.25
				1987	\$62.83
				1986	\$72.10

\$134.16

\$132.01

\$15.68

1985



District Fund	Account	Description	Year	Period Revenue
CITY OF CRES	WELL			
50-50	15 CITY OF CRESWELL			
	50-5015-27101	Revenue	2019	\$1,010.80
			2018	\$365.81
			2017	\$252.03
			2016	\$126.53
			2015	\$66.51
			2014	\$40.97
			2013	\$3.35
			2012	\$2.42
			2011	\$2.84
			2010	\$2.24
			2009	\$0.76
			2008	\$1.01
			2005	(\$0.67)
			2002	\$0.92
			2001	\$0.82
			1996	\$0.08
			1995	\$0.02
			1987	\$1.93
			1986	\$1.82
			1985	\$1.97
			1984	\$1.83
			1983	\$0.21
	50-5015-27102	Interest Revenue	2019	\$42.19
			2018	\$44.49
			2017	\$51.95
			2016	\$37.77
			2015	\$28.13
			2014	\$21.90
			2013	\$1.56
			2012	\$1.27
			2011	\$1.71
			2010	\$1.48
			2009	\$0.56
			2008	\$0.80
			2005	(\$0.65)
			2002	\$1.14
			2001	\$1.06
			1987	\$5.34
			1986	\$5.16
			1985	\$8.62
			1984	\$8.61
			1983	\$1.01
	50-5015-27103	Refund Interest Revenue	2020	\$0.00
	50-5015-27203	In Lieu Of	2020	\$1,051.87
			Fund Total:	\$3,200.17



Run: 10/1/2020 11:01:39 AM

Fund Revenue Distribution For Period

From 09-01-2020 To 09-30-2020

CHARLICH				-0-0	
District	Fund	Account	Description	Year	Period Revenue
				District Total:	\$3,200.17
				Totals by Year: 2020	\$1,051.87
				2019	\$1,052.99
				2018	\$410.30
				2017	\$303.98
				2016	\$164.30
				2015	\$94.64
				2014	\$62.87
				2013	\$4.91
				2012	\$3.69
				2011	\$4.55
				2010	\$3.72
				2009	\$1.32
				2008	\$1.81
				2005	(\$1.32
				2002	\$2.06
				2001	\$1.88
				1996	\$0.08
				1995	\$0.02
				1987	\$7.27
				1986	\$6.98
				1985	\$10.59

\$10.44

\$1.22



Fund Revenue Distribution For Period

District F	Fund	Account	Description	Year	Period Revenue
CITY OF E	UGENI	E			
5	50-5030	CITY OF EUGENE			
		50-5030-27101	Revenue	2019	\$120,934.98
				2018	\$44,608.39
				2017	\$30,454.30
				2016	\$15,363.90
				2015	\$8,089.35
				2014	\$4,939.32
				2013	\$403.19
				2012	\$291.48
				2011	\$345.72
				2010	\$284.57
				2009	\$103.23
				2008	\$125.30
				2005	(\$108.22)
				2002	\$179.80
				2001	\$167.56
				1996	\$18.31
				1995 1987	\$4.69 \$440.44
				1987	\$449.11 \$460.04
				1985	\$509.67
				1984	\$477.94
				1983	\$57.54
		50-5030-27102	Interest Revenue	2019	\$5,046.14
		00 0000 27 102	microst Novolido	2018	\$5,428.74
				2017	\$6,277.74
				2016	\$4,589.86
				2015	\$3,420.44
				2014	\$2,639.88
				2013	\$187.39
				2012	\$153.31
				2011	\$207.29
				2010	\$189.47
				2009	\$75.94
				2008	\$102.08
				2005	(\$104.62)
				2002	\$220.35
				2001	\$217.32
				1987	\$1,240.65
				1986	\$1,300.32
				1985	\$2,050.17
				1984	\$2,050.14
		50 5000 07400	Defendation of Deve	1983	\$241.87
		50-5030-27103	Refund Interest Revenue	2020	(\$0.03)
		50-5030-27203	In Lieu Of	2020	\$30,995.58
				Fund Total:	\$294,690.20



Run: 10/1/2020 11:01:39 AM

Fund Revenue Distribution For Period

From 09-01-2020 To 09-30-2020

CHEDON					
District	Fund	Account	Description	Year	Period Revenue
				District Total:	\$294,690.20
				Totals by Year: 2020	\$30,995.55
				2019	\$125,981.12
				2018	\$50,037.13
				2017	\$36,732.04
				2016	\$19,953.76
				2015	\$11,509.79
				2014	\$7,579.20
				2013	\$590.58
				2012	\$444.79
				2011	\$553.01
				2010	\$474.04
				2009	\$179.17
				2008	\$227.38
				2005	(\$212.84
				2002	\$400.15
				2001	\$384.88
				1996	\$18.31
				1995	\$4.69
				1987	\$1,689.76
				1986	\$1,760.36
				1985	\$2,559.84

\$2,528.08

\$299.41



District Fund	Account	Description	Year	Period Revenue
CITY OF FLORE	NCE			
50-503	5 CITY OF FLORENCE			
	50-5035-27101	Revenue	2019	\$2,700.51
			2018	\$987.75
			2017	\$697.09
			2016	\$353.30
			2015	\$188.62
			2014	\$123.58
			2013	\$10.59
			2012	\$6.73
			2011	\$8.13
			2010	\$7.34
			2009	\$2.58
			2008	\$3.45
			2005	(\$2.51)
			2002	\$4.55
			2001	\$4.40
			1996	\$0.57
			1995	\$0.16
			1987	\$13.57
			1986	\$14.67
			1985	\$6.56
			1984	\$11.04
			1983	\$1.23
	50-5035-27102	Interest Revenue	2019	\$112.70
			2018	\$120.19
			2017	\$143.71
			2016	\$105.58
			2015	\$79.76
			2014	\$66.07
			2013	\$4.91
			2012	\$3.55
			2011	\$4.88
			2010	\$4.90
			2009	\$1.90
			2008	\$2.76
			2005	(\$2.43)
			2002	\$5.59
			2001	\$5.70
			1987	\$37.48
			1986	\$41.46
			1985	\$61.51
			1984	\$64.61
	50 5005 07400	B (11) (5	1983	\$7.55
	50-5035-27103	Refund Interest Revenue	2020	\$0.00
	50-5035-27203	In Lieu Of	2020	\$1,363.29
			Fund Total:	\$7,379.58



Run: 10/1/2020 11:01:39 AM

Fund Revenue Distribution For Period

From 09-01-2020 To 09-30-2020

CHARLICH					
District	Fund	Account	Description	Year	Period Revenue
				District Total:	\$7,379.58
				Totals by Year: 2020	\$1,363.29
				2019	\$2,813.21
				2018	\$1,107.94
				2017	\$840.80
				2016	\$458.88
				2015	\$268.38
				2014	\$189.65
				2013	\$15.50
				2012	\$10.28
				2011	\$13.01
				2010	\$12.24
				2009	\$4.48
				2008	\$6.21
				2005	(\$4.94
				2002	\$10.14
				2001	\$10.10
				1996	\$0.57
				1995	\$0.16
				1987	\$51.05
				1986	\$56.13
				1985	\$68.07

\$75.65

\$8.78

1984



District Fund Account	Description	Year	Period Revenue
CITY OF JUNCTION CITY			
50-5040 CITY OF JUNCTION CITY			
50-5040-27101	Revenue	2019	\$2,721.75
		2018	\$964.72
		2017	\$657.07
		2016	\$327.91
		2015	\$172.79
		2014	\$105.50
		2013	\$8.52
		2012	\$6.17
		2011	\$7.23
		2010	\$5.68
		2009	\$1.96
		2008	\$2.60
		2005	(\$1.79)
		2002	\$3.28
		2001	\$3.03
		1996	\$0.38
		1995	\$0.10
		1987	\$9.60
		1986	\$9.57
		1985	\$10.79
		1984	\$10.25
		1983	\$1.23
50-5040-27102	Interest Revenue	2019	\$113.56
		2018	\$117.39
		2017	\$135.44
		2016	\$98.00
		2015	\$73.06
		2014	\$56.38
		2013	\$3.96
		2012	\$3.24
		2011	\$4.34
		2010	\$3.78
		2009	\$1.45
		2008	\$2.02
		2005	(\$1.73)
		2002	\$4.02
		2001	\$3.94
		1987	\$26.54
		1986	\$27.05
		1985	\$41.33
		1984	\$41.39
E0 E0:0 ==:00	B (11 () 5	1983	\$4.88
50-5040-27103	Refund Interest Revenue	2020	\$0.00
50-5040-27203	In Lieu Of	2020	\$3,063.62
		Fund Total:	\$8,852.00



Run: 10/1/2020 11:01:39 AM

Fund Revenue Distribution For Period

From 09-01-2020 To 09-30-2020

District	Fund	Account	Description	Yea	r Period Revenue
_	_			District Tota	al: \$8,852.00
				Totals by Year: 202	0 \$3,063.62
				2019	9 \$2,835.31
				2018	8 \$1,082.11
				201	7 \$792.51
				2010	6 \$425.91
				201:	5 \$245.85
				2014	4 \$161.88
				201:	3 \$12.48
				201:	2 \$9.41
				201	1 \$11.57
				2010	0 \$9.46
				2009	9 \$3.41
				200	8 \$4.62
				200	5 (\$3.52
				2003	2 \$7.30
				200	1 \$6.97
				1990	6 \$0.38
				1999	5 \$0.10
				198	7 \$36.14
				1980	6 \$36.62
				198	5 \$52.12

\$51.64

\$6.11

1984



District	Fund	Account	Description	Year	Period Revenue
CITY OF I	LOWELL	-			
	50-5045	CITY OF LOWELL			
		50-5045-27101	Revenue	2019	\$143.17
				2018	\$52.14
				2017	\$36.87
				2016	\$18.66
				2015	\$9.86
				2014	\$6.12
				2013	\$0.49
				2012	\$0.36
				2011	\$0.44
				2010	\$0.33
				2009	\$0.10
				2008	\$0.15
				2005	(\$0.10)
				2002	\$0.17
				2001	\$0.16
				1996	\$0.02
				1995	\$0.01
				1987	\$0.74
				1986	\$0.85
				1985	\$1.04
				1984	\$1.06
				1983	\$0.12
		50-5045-27102	Interest Revenue	2019	\$5.97
				2018	\$6.35
				2017	\$7.56
				2016	\$5.54
				2015	\$4.19
				2014	\$3.27
				2013	\$0.24
				2012	\$0.18
				2011	\$0.26
				2010	\$0.21
				2009	\$0.08
				2008	\$0.11
				2005	(\$0.10)
				2002	\$0.21
				2001	\$0.21
				1987	\$2.04
				1986	\$2.42
				1985	\$2.75
				1984	\$2.79
				1983	\$0.32
				Fund Total:	\$317.36



Run: 10/1/2020 11:01:39 AM

Fund Revenue Distribution For Period

From 09-01-2020 To 09-30-2020

District	Fund	Account	Description	Year	Period Revenue
				District Total	: \$317.36
				Totals by Year: 2019	\$149.14
				2018	\$58.49
				2017	\$44.43
				2016	\$24.20
				2015	\$14.05
				2014	\$9.39
				2013	\$0.73
				2012	\$0.54
				2011	\$0.70
				2010	\$0.54
				2009	\$0.18
				2008	\$0.26
				2005	(\$0.20
				2002	\$0.38
				2001	\$0.37
				1996	\$0.02
				1995	\$0.01
				1987	
				1986	
				1985	

\$3.85

\$0.44

1984



District Fund	Account	Description	Year	Period Revenue
CITY OF OAKRI	DGE			
50-505	0 CITY OF OAKRIDGE			
	50-5050-27101	Revenue	2019	\$1,052.25
			2018	\$380.54
			2017	\$267.52
			2016	\$134.79
			2015	\$71.62
			2014	\$47.75
			2013	\$3.91
			2012	\$2.86
			2011	\$3.47
			2010	\$2.78
			2009	\$0.97
			2008	\$1.29
			2005	(\$0.96)
			2002	\$1.86
			2001	\$1.76
			1996	\$0.26
			1995	\$0.07
			1987	\$5.78
			1986	\$5.71
			1985	\$6.83
			1984	\$6.31
			1983	\$0.49
	50-5050-27102	Interest Revenue	2019	\$43.91
			2018	\$46.32
			2017	\$55.14
			2016	\$40.28
			2015	\$30.28
			2014	\$25.54
			2013	\$1.82
			2012	\$1.52
			2011	\$2.09
			2010	\$1.86
			2009	\$0.72
			2008	\$1.03
			2005	(\$0.93)
			2002	\$2.27
			2001	\$2.28
			1987	\$15.96
			1986	\$16.14
			1985	\$27.82
			1984	\$27.76
		-	1983	\$3.11
	50-5050-27103	Refund Interest Revenue	2020	\$0.00
			Fund Total:	\$2,342.78



Run: 10/1/2020 11:01:39 AM

Fund Revenue Distribution For Period

From 09-01-2020 To 09-30-2020

CREDON			From 09-01-2020 10 09-30-	2020		
District	Fund	Account	Description		Year	Period Revenue
				District 1	Total:	\$2,342.78
				Totals by Year:	2020	\$0.00
					2019	\$1,096.16
					2018	\$426.86
					2017	\$322.66
					2016	\$175.07
					2015	\$101.90
					2014	\$73.29
					2013	\$5.73
					2012	\$4.38
					2011	\$5.56
					2010	\$4.64
					2009	\$1.69
					2008	\$2.32
					2005	(\$1.89)
					2002	\$4.13
					2001	\$4.04
					1996	\$0.26
					1995	\$0.07
					1987	\$21.74
					1986	\$21.85
					1985	\$34.65

\$34.07

\$3.60



So-5055 CITY OF SPRINGFIELD So-5055-27101 Revenue 2019 \$33,120.68 \$11,371.13 \$2017 \$7,847.55 \$2016 \$4,028.57 \$2016 \$4,028.57 \$2015 \$2,124.79 \$2014 \$1,407.66 \$2013 \$2,124.79 \$2014 \$1,407.66 \$2013 \$2,124.79 \$2014 \$3,407.66 \$2019 \$27.63 \$2006 \$36.28 \$2011 \$56.80 \$2009 \$27.53 \$2005 \$36.22 \$2005 \$36.22 \$2005 \$32.23 \$36.22 \$2005 \$36.22 \$2005 \$36.22 \$2005 \$34.65 \$36.22 \$	District Fund	Account	Description	Year	Period Revenue
50-5065-27101 Revenue 2019 \$33,120,08 \$11,371.13 2017 \$7,471.55 2016 \$4,028,57 2015 \$2,124.79 2014 \$1,407.86 2019 \$13,131.79 2012 \$81,68 2011 \$96,80 2010 \$76,66 2009 \$27.53 2006 \$30,20 2010 \$76,66 2009 \$27.53 2016 \$2,240.99 \$20,20 2016 \$1,207.99 \$1,309.99 \$20,20 2016 \$1,207.99 \$1,207.9	CITY OF SPRING	GFIELD			
2018 \$11,371,13 2017 \$7,847,55 2016 \$4,028,57 2016 \$4,028,57 2016 \$4,028,57 2016 \$2,124,79 2014 \$1,407,86 2013 \$113,17 2012 \$81,88 2011 \$98,80 2010 \$75,86 2009 \$27,53 2008 \$38,42 2006 (\$22,80) 2002 \$34,86 2001 \$32,38 1996 \$4,16 1995 \$1,00 1987 \$106,99 1986 \$104,76 1985 \$129,43 1984 \$124,86 1995 \$1,00 1987 \$108,99 1988 \$104,76 1985 \$129,43 1983 \$1,23,65 2011 \$1,331,99 2018 \$1,381,99 2018 \$1,381,99 2019 \$1,381,99 2019 \$1,381,99 2019 \$1,381,99 2019 \$1,381,99 2019 \$1,381,99 2010 \$1,205,55 2015 \$388,45 2017 \$1,617,67 2016 \$1,205,55 2015 \$388,45 2017 \$5,808,45 2014 \$752,50 2013 \$52,82 2014 \$752,50 2013 \$52,82 2014 \$752,50 2013 \$52,82 2012 \$43,02 2011 \$58,09 2010 \$51,08 2020 \$22,40 2030 \$20,30 2040 \$27,46 2050 \$22,30 2060 \$27,46 2060 \$20,30 2070 \$42,20 2071 \$42,00 2072 \$42,20 2073 \$42,20 2074 \$42,00 2075 \$42,20 2077 \$42,20 2077 \$42,20 2078 \$42,20 2079 \$20,30 2079 \$20,30 2079 \$20,30 2079 \$20,30 2079 \$20,30 2079 \$20,30 2079 \$20,30 2079 \$20,30 2079 \$20,30 2079 \$20,30 2079 \$20,30 2079 \$20,30 2079 \$20,30 2079 \$20,30 2079 \$42,20 2071 \$42,00 2071 \$42,00 2072 \$42,00 2073 \$42,00 2074 \$42,00 2075 \$42,00 2075 \$42,00 2075 \$42,00 2075 \$42,00 2075 \$42,00 2075 \$42,00 2075 \$42,00 2075 \$20,00 2075 \$	50-505	5 CITY OF SPRINGFIELD			
2017 \$7,847.55 2016 \$4,028.57 2015 \$2,124.79 2014 \$1,407.86 2013 \$113.47 2012 \$18.68 2011 \$98.60 2010 \$76.66 2010 \$76.66 2010 \$76.66 2010 \$76.66 2010 \$32.28 2016 \$1.000 \$32.28 2016 \$32.20 20		50-5055-27101	Revenue	2019	\$33,120.68
2016 \$4,028.57				2018	\$11,371.13
2015 \$2,124.79 2014 \$1,407.86 2013 \$11,517 2012 \$81,68 2011 \$96,80 2010 \$76,66 2009 \$27,53 2008 \$36,42 2006 \$52,260 2002 \$34,65 2001 \$32,38 1996 \$4,16 1995 \$1,00 1987 \$100,99 1986 \$104,76 1985 \$124,43 1984 \$124,86 1985 \$1,284,34 1984 \$124,86 1985 \$1,381,99 2018 \$1,381,99 2019 \$1,381,99 2019 \$1,381,99 2010 \$1,381,99 2011 \$58,98 2012 \$43,02 2014 \$752,50 2015 \$898,45 2016 \$1,203,55 2016 \$1,203,55 2017 \$1,617,67 2018 \$1,285,69 2019 \$2,030 2019 \$2,030 2019 \$2,030 2010 \$51,08 2010 \$51,08 2010 \$51,08 2010 \$51,08 2010 \$52,09 2010 \$52,00 201				2017	\$7,847.55
2014 \$1,407,86 2013 \$113,17 2012 \$81,68 2011 \$96,80 2010 \$76,66 2009 \$27,53 2008 \$36,42 2005 \$62,260 2002 \$34,65 2001 \$96,80 2002 \$34,65 2001 \$32,38 1996 \$41,66 1995 \$1,00 1987 \$10,59 1986 \$104,76 1995 \$1,00 1987 \$10,59 1986 \$104,76 1995 \$1,20				2016	\$4,028.57
\$113.17 2012 \$81.68 2011 \$96.80 2010 \$76.66 2009 \$27.53 2008 \$36.42 2005 \$(\$22.60) 2002 \$34.65 2001 \$32.38 1996 \$4.16 1995 \$1.00 1987 \$106.99 1986 \$104.76 1985 \$129.43 1994 \$1124.86 1985 \$129.43 1994 \$1124.86 2017 \$1,381.99 2018 \$1,381.99 2018 \$1,381.99 2018 \$1,381.99 2019 \$1,381.99 2016 \$1,203.55 2015 \$398.45 2014 \$752.50 2013 \$\$56.08 2009 \$20.30 2008 \$27.46 2009 \$20.30 2008 \$27.46 2009 \$20.30 2009					
2012 \$81.68 2011 \$96.80 2010 \$76.66 2009 \$27.53 2008 \$36.42 2005 \$22.60) 2002 \$34.65 2001 \$32.38 1996 \$4.16 1995 \$1.00 1997 \$108.99 1996 \$4.16 1995 \$1.00 1997 \$108.99 1996 \$104.76 1993 \$12.46 1993 \$12.46 1993 \$12.46 1993 \$12.46 1993 \$12.46 1993 \$12.46 1993 \$12.36 50-5055-27102 Interest Revenue 2019 \$1,381.99 1996 \$1.333.84 2017 \$1,817.67 2016 \$1,203.58 2017 \$1,817.67 2016 \$1,203.58 2017 \$1,817.67 2016 \$1,203.58 2014 \$752.50 2015 \$398.45 2014 \$752.50 2015 \$398.45 2014 \$752.50 2015 \$398.45 2014 \$5752.50 2015 \$398.45 2014 \$5752.50 2015 \$598.45 2014 \$5752.50 2015 \$598.45 2014 \$5752.50 2015 \$598.45 2016 \$1,203.58 2017 \$1,817.67 2016 \$1,203.58 2017 \$1,817.67 2018 \$1,203.58 2019 \$2,203.08 2019					
2011 \$96.80 2010 \$76.66 2009 \$27.53 2008 \$36.42 2005 (\$22.60) 2002 \$34.65 2001 \$32.38 1996 \$4.16 1995 \$1.00 1987 \$106.99 1986 \$104.76 1985 \$129.43 1986 \$104.76 1983 \$12.36 1984 \$12.36 1984 \$12.36 1985 \$12.34 1986 \$1.03.81 1987 \$10.99 1986 \$1.03.81 1987 \$1.06.99 1986 \$1.04.76 1985 \$12.94 1983 \$12.36 1984 \$12.36 1984 \$12.36 1983 \$12.36 2017 \$1.617.67 2016 \$1,203.55 2015 \$3898.45 2014 \$752.50 2015 \$3898.45 2014 \$752.50 2015 \$3898.45 2014 \$5752.50 2015 \$3898.45 2011 \$568.09 2010 \$51.08 2009 \$20.30 2010 \$51.08 2009 \$20.30 2010 \$51.08 2009 \$20.30 2010 \$51.08 2009 \$20.30 2010 \$51.08 2009 \$20.30 2010 \$51.08 2009 \$20.30 2010 \$51.08 2009 \$20.30 2010 \$51.08 2009 \$20.30 2010 \$51.08 2009 \$20.30 2011 \$580.09 2010 \$51.08 2009 \$20.30 2010 \$51.08 2009 \$20.30 2010 \$51.08 2000 \$22.42.49 2011 \$42.00 1987 \$2.95.56 1984 \$48.84 1985 \$48.670 1984 \$488.49 1983 \$56.08 50-5055-27103 Refund Interest Revenue 2020 \$0.00 50-5055-27103 Refund Interest Revenue 2020 \$0.00 50-5055-27203 In Lieu Of					
2010 \$76.66 2009 \$27.53 2008 \$36.42 2005 \$(\$22.60) 2002 \$34.65 2001 \$32.38 1996 \$4.16 1995 \$1.00 1987 \$106.99 1986 \$104.76 1986 \$104.76 1988 \$129.43 1984 \$124.86 1983 \$12.36 50-5055-27102 Interest Revenue 2019 \$1,381.99 2018 \$1,383.84 2017 \$1,617.67 2016 \$1,203.55 2015 \$398.45 2014 \$752.50 2013 \$52.62 2014 \$752.50 2013 \$52.62 2014 \$752.50 2013 \$52.62 2014 \$52.50 2015 \$398.45 2016 \$1,203.55 2015 \$398.45 2016 \$1,203.55 2015 \$398.45 2016 \$5.205.66 1986 \$2.205 2011 \$58.09 2010 \$51.08 2009 \$27.46 2005 \$27.46 2006 \$27.46 2007 \$42.49 2001 \$42.40 2002 \$42.49 2003 \$20.50 2008 \$27.46 2005 \$20.50 2008 \$27.46 2005 \$20.50 2008 \$27.46 2005 \$20.50 2008 \$27.46 2005 \$20.50 2008 \$27.46 2005 \$20.50 2008 \$27.46 2005 \$20.50 2008 \$27.46 2005 \$20.50 2008 \$27.46 2007 \$42.49 2007 \$42.49 2007 \$42.40 2008 \$20.50 2008 \$20.50 2008 \$27.46 2009 \$20.50 2					
2009 \$27.53 2008 \$36.45 2005 \$(\$22.60) \$(\$22.60) \$(\$22.60) \$(\$22.60) \$(\$22.60) \$(\$22.60) \$(\$22.60) \$(\$2					
2008 \$3.6.42 2005 (\$22.60) 2002 \$34.65 2001 \$32.38 1996 \$4.16 1995 \$1.00 1987 \$106.99 1986 \$104.76 1985 \$1.29.43 1986 \$104.76 1983 \$12.84 1983 \$12.84 1983 \$12.84 1983 \$1.38.99 1986 \$104.76 1983 \$1.38.99 1986 \$1.38.99 1986 \$1.29.43 1984 \$1.38.99 1986 \$1.38.99 1986 \$1.29.43 1984 \$1.38.99 1986 \$1.29.43 1983 \$1.20.55 2016 \$1.30.55 2016 \$1.20.3.55 2016 \$1.20.3.55 2016 \$1.20.3.55 2014 \$7.52.50 2013 \$52.62 2014 \$7.52.50 2011 \$58.09 2010 \$51.08 2011 \$58.09 2010 \$51.08 2009 \$20.30 2011 \$56.09 2010 \$51.08 2009 \$20.30 2008 \$27.46 2005 \$21.85) 2002 \$42.49 2001 \$42.00 1987 \$2.95.56 1986 \$2.96.11 1987 \$2.95.56 1986 \$2.96.11 1986 \$2.96.11 1987 \$2.95.56 1986 \$2.96.11 1988 \$3.86.08					
2005 (\$22.60) (\$					
2002 \$34.65					
2001 \$32.38 1996 \$4.16 1995 \$1.00 1987 \$106.99 1986 \$1104.76 1985 \$129.43 1984 \$124.86 1983 \$12.36 1983 \$12.36 1983 \$12.36 1983 \$12.36 1983 \$1.38.38 2017 \$1,617.67 2016 \$1,203.55 2015 \$898.45 2014 \$752.50 2013 \$52.62 2012 \$43.02 2011 \$58.09 2010 \$51.08 2010 \$51.08 2010 \$51.08 2010 \$51.08 2010 \$51.08 2010 \$51.08 2010 \$51.08 2010 \$51.08 2010 \$1.08 2010 \$51.08 2001 \$42.00 1987 \$295.56 1986 \$295.16 1986 \$295.16 1986 \$295.16 1986 \$295.56 1986 \$29					
1996 \$4.16 1995 \$1.00 1987 \$106.99 1986 \$1.01.76 1986 \$1.02.01 1986 \$1.02.01 1986 \$1.02.01 1986 \$1.02.01 1986 \$1.03.01 1986 \$1.03.01 1983 \$1.2.36 1983 \$1.2.36 1983 \$1.2.36 1983 \$1.2.36 1983 \$1.2.36 1983 \$1.2.36 1983 \$1.2.36 1983 1984 1983 1984 1983 1984 1983 1984 1983 1984 1985 1986 19					
\$1,00 1987 \$1,00 1987 \$106.99 1986 \$104.76 1985 \$129.43 1984 \$124.86 1983 \$12.36 1984 \$124.86 1983 \$12.36 1984 \$1381.99 \$2018 \$1,383.84 2017 \$1,617.67 2016 \$1,203.55 2015 \$898.45 2014 \$752.50 2013 \$52.62 2012 \$43.02 2011 \$88.09 2010 \$51.08 2009 \$20.30 2008 \$27.46 2005 \$21.85 2005 \$21.85 2002 \$42.49 2001 \$42.00 1987 \$295.56 1986 \$296.11 1985 \$486.70 1984 \$488.49 1984 \$488.49 1983 \$56.08 50-5055-27103 Refund Interest Revenue 2020 \$0.00 50-5055-27203 In Lieu Of 2020 \$24,046.55 \$24,046.55 \$254,046.55 \$254,046.55 \$254,046.55 \$254,046.55 \$254,046.55 \$255,065 \$254,046.55 \$254,					
1987 \$106.99 1986 \$104.76 1985 \$129.43 1984 \$12.48 1983 \$12.36 1983 \$12.36 1983 \$12.36 1983 \$12.36 1983 \$12.36 1983 \$12.36 1983 \$12.36 1983 \$12.36 1983 \$12.36 1983 \$12.36 1983 \$12.36 1983 \$12.36 1983 \$12.36 1983 \$12.36 1983 \$12.36 1983 \$12.36 1983 \$12.36 1983 \$1.383.84 2017 \$1.617.67 2016 \$1.203.55 2015 \$898.45 2014 \$752.50 2015 \$898.45 2014 \$752.50 2014 \$752.50 2014 \$752.50 2014 \$752.50 2011 \$51.08 2009 \$20.30 2010 \$51.08 2009 \$20.30 2009 \$20.00					
1986 \$104.76 1985 \$129.43 1984 \$124.86 1983 \$12.36 50-5055-27102 Interest Revenue 2019 \$1,381.99 2018 \$1,383.84 2017 \$1,617.67 2016 \$1,203.55 2015 \$898.45 2014 \$752.50 2013 \$52.62 2012 \$43.02 2011 \$58.09 2010 \$51.08 2009 \$20.30 2008 \$27.46 2009 \$20.30 2009 \$20.30 2008 \$27.46 2005 \$42.49 2001 \$42.00 1987 \$295.56 1986 \$296.11 1987 \$295.56 1986 \$296.11 1987 \$295.56 1986 \$296.11 1987 \$295.56 1988 \$486.70 1984 \$488.49 50-5055-27103 Refund Interest Revenue 2020 \$0.00 50-5055-27203 In Lieu Of 2020 \$24,046.55					
\$1985 \$129.43 \$1984 \$124.86 \$124.86 \$1983 \$112.36 \$1985 \$129.43 \$1985 \$129.43 \$1985 \$129.43 \$1985 \$129.43 \$1985 \$129.43 \$124.86 \$1983 \$112.36 \$1985 \$129.43 \$12.36 \$1985 \$129.43 \$12.36 \$1985 \$129.45 \$1985 \$129.45 \$129.45 \$12017 \$1.617.67 \$1.617.67 \$2016 \$1.203.55 \$12015 \$1898.45 \$2015 \$1898.45 \$2014 \$752.50 \$2014 \$752.50 \$2014 \$752.50 \$2014 \$752.50 \$2014 \$752.50 \$2011 \$58.09 \$2010 \$51.08 \$2009 \$20.30 \$2010 \$51.08 \$2009 \$20.30 \$2009 \$20.30 \$2009 \$20.30 \$2009 \$20.30 \$2009 \$20.30 \$2009 \$20.30 \$2009 \$20.30 \$2009 \$20.30 \$2009 \$20.30 \$2009 \$20.30 \$2009 \$20.30 \$2009 \$20.30 \$2009 \$2009 \$20.30 \$2009 \$2009 \$20.30 \$2009 \$2009 \$20.30 \$2009 \$2009 \$20.30 \$2009 \$2009 \$20.30 \$2009 \$20.30 \$2009 \$20.30 \$2009 \$20.30 \$2009 \$20.30 \$20.					
1984 \$124.86 1983 \$12.36 50-5055-27102 Interest Revenue 2019 \$1,381.99 2018 \$1,383.84 2017 \$1,617.67 2016 \$1,203.55 2015 \$898.45 2014 \$752.50 2013 \$52.62 2012 \$43.02 2011 \$58.09 2010 \$51.08 2009 \$20.30 2009 \$20.30 2008 \$27.46 2005 (\$21.85) 2002 \$42.49 2001 \$42.00 1987 \$295.56 1986 \$296.11 1985 \$486.70 1984 \$488.49 50-5055-27103 Refund Interest Revenue 2020 \$0.00 50-5055-27203 In Lieu Of 2020 \$24,046.55					
\$1983 \$12.36\$ \$50-5055-27102 Interest Revenue 2019 \$1,381.99\$ 2018 \$1,383.84\$ 2017 \$1,617.67\$ 2016 \$1,203.55\$ 2015 \$898.45\$ 2014 \$752.50\$ 2013 \$52.62\$ 2012 \$43.02\$ 2011 \$58.09\$ 2010 \$51.08\$ 2009 \$20.30\$ 2008 \$27.46\$ 2005 (\$21.85) 2002 \$42.49\$ 2001 \$42.00\$ 1987 \$295.56\$ 1986 \$296.11 1987 \$295.56\$ 1986 \$296.11 1987 \$295.56\$ 1986 \$296.11 1987 \$488.49\$ 1983 \$56.08\$ 50-5055-27103 Refund Interest Revenue 2020 \$0.00 50-5055-27203 In Lieu Of 2020 \$24,046.55\$					
50-5055-27102 Interest Revenue 2019 \$1,381.99 2018 \$1,383.84 2017 \$1,617.67 2016 \$1,203.55 2015 \$898.45 2014 \$752.50 2013 \$52.62 2011 \$58.09 2011 \$58.09 2010 \$51.08 2009 \$20.30 2009 \$20.30 2005 (\$21.85) 2002 \$42.49 2001 \$42.00 1987 \$295.56 1986 \$296.11 1985 \$486.70 1984 \$488.49 \$50-5055-27103 Refund Interest Revenue 2020 \$24,046.55 \$0.5055-27203 In Lieu Of 2020 \$24,046.55					
2018 \$1,383.84 2017 \$1,617.67 2016 \$1,203.55 2015 \$898.45 2014 \$752.50 2013 \$52.62 2012 \$43.02 2011 \$58.09 2010 \$51.08 2009 \$20.30 2008 \$27.46 2005 (\$21.85) 2002 \$42.49 2001 \$42.00 1987 \$295.56 1986 \$296.11 1985 \$486.70 1984 \$488.49 1983 \$56.08 50-5055-27103 Refund Interest Revenue 2020 \$0.00 50-5055-27203 In Lieu Of 2020 \$24,046.55					
2017 \$1,617.67		50-5055-27102	Interest Revenue		
2016 \$1,203.55					
\$898.45 2014 \$752.50 2013 \$52.62 2012 \$43.02 2011 \$58.09 2010 \$51.08 2009 \$20.30 2008 \$27.46 2005 (\$21.85) 2002 \$42.49 2001 \$42.00 1987 \$295.56 1986 \$296.11 1985 \$486.70 1984 \$488.49 1983 \$56.08 50-5055-27103 Refund Interest Revenue 2020 \$2.00 50-5055-27203 In Lieu Of 2020 \$24,046.55					
2014 \$752.50 2013 \$52.62 2012 \$43.02 2011 \$58.09 2010 \$51.08 2009 \$20.30 2008 \$27.46 2005 (\$21.85) 2002 \$42.49 2001 \$42.00 1987 \$295.56 1986 \$296.11 1985 \$486.70 1984 \$488.49 1983 \$56.08 50-5055-27103 Refund Interest Revenue 2020 \$0.00 50-5055-27203 In Lieu Of 2020 \$24,046.55					
2013 \$52.62 2012 \$43.02 2011 \$58.09 2010 \$51.08 2009 \$20.30 2008 \$27.46 2005 (\$21.85) 2002 \$42.49 2001 \$42.00 1987 \$295.56 1986 \$296.11 1985 \$486.70 1984 \$488.49 1983 \$56.08 50-5055-27103 Refund Interest Revenue 2020 \$0.00 50-5055-27203 In Lieu Of 2020 \$24,046.55					
2012 \$43.02 2011 \$58.09 2010 \$51.08 2009 \$20.30 2008 \$27.46 2005 (\$21.85) 2002 \$42.49 2001 \$42.00 1987 \$295.56 1986 \$296.11 1985 \$486.70 1984 \$488.49 1983 \$56.08 50-5055-27103 Refund Interest Revenue 2020 \$0.00 50-5055-27203 In Lieu Of 2020 \$24,046.55					
2011 \$58.09 2010 \$51.08 2009 \$20.30 2008 \$27.46 2005 (\$21.85) 2002 \$42.49 2001 \$42.00 1987 \$295.56 1986 \$296.11 1985 \$486.70 1984 \$488.49 1983 \$56.08 50-5055-27103 Refund Interest Revenue 2020 \$0.00 50-5055-27203 In Lieu Of 2020 \$24,046.55					
2010 \$51.08 2009 \$20.30 2008 \$27.46 2005 (\$21.85) 2002 \$42.49 2001 \$42.00 1987 \$295.56 1986 \$296.11 1985 \$486.70 1984 \$488.49 1983 \$56.08 50-5055-27103 Refund Interest Revenue 2020 \$0.00 50-5055-27203 In Lieu Of 2020 \$24,046.55					
2009 \$20.30					
2008 \$27.46					
2005 (\$21.85) 2002 \$42.49 2001 \$42.00 1987 \$295.56 1986 \$296.11 1985 \$486.70 1984 \$488.49 1983 \$56.08 \$50-5055-27103 Refund Interest Revenue 2020 \$0.00 50-5055-27203 In Lieu Of 2020 \$24,046.55 \$200 \$200					
2002 \$42.49 2001 \$42.00 542.00 1987 \$295.56 1986 \$296.11 1985 \$446.70 1984 \$448.49 1983 \$56.08 50-5055-27103 Refund Interest Revenue 2020 \$0.00 50-5055-27203 In Lieu Of 2020 \$224,046.55 \$224,046.55 \$224,046.55 \$224,046.55 \$225 \$225 \$224,046.55 \$225 \$224,046.55 \$225 \$224,046.55 \$225 \$225 \$224,046.55 \$225 \$2					
2001 \$42.00 1987 \$295.56 1986 \$296.11 1985 \$486.70 1984 \$488.49 1983 \$56.08 50-5055-27103 Refund Interest Revenue 2020 \$0.00 50-5055-27203 In Lieu Of 2020 \$24,046.55					
1987 \$295.56 1986 \$296.11 1985 \$486.70 1984 \$488.49 1983 \$56.08 50-5055-27103 Refund Interest Revenue 2020 \$0.00 50-5055-27203 In Lieu Of 2020 \$24,046.55					
1986 \$296.11 1985 \$486.70 1984 \$488.49 1983 \$56.08 50-5055-27103 Refund Interest Revenue 2020 \$0.00 50-5055-27203 In Lieu Of 2020 \$24,046.55					
1985 \$486.70 1984 \$488.49 1983 \$56.08 50-5055-27103 Refund Interest Revenue 2020 \$0.00 50-5055-27203 In Lieu Of 2020 \$24,046.55					
1984 \$488.49 1983 \$56.08 50-5055-27103 Refund Interest Revenue 2020 \$0.00 50-5055-27203 In Lieu Of 2020 \$24,046.55					
50-5055-27103 Refund Interest Revenue 2020 \$0.00 50-5055-27203 In Lieu Of 2020 \$24,046.55					
50-5055-27103 Refund Interest Revenue 2020 \$0.00 50-5055-27203 In Lieu Of 2020 \$24,046.55					
50-5055-27203 In Lieu Of 2020 \$24,046.55		50 5055 27102	Potund Interest Payanus		
					
Fund Total: \$94.083.53				Fund Total:	\$94,083.53



Run: 10/1/2020 11:01:39 AM

Fund Revenue Distribution For Period

From 09-01-2020 To 09-30-2020

CHECK					
District	Fund	Account	Description	Year	Period Revenue
				District Total:	\$94,083.53
				Totals by Year: 2020	\$24,046.55
				2019	\$34,502.67
				2018	\$12,754.97
				2017	\$9,465.22
				2016	\$5,232.12
				2015	\$3,023.24
				2014	\$2,160.36
				2013	\$165.79
				2012	\$124.70
				2011	\$154.89
				2010	\$127.74
				2009	\$47.83
				2008	\$63.88
				2005	(\$44.45
				2002	\$77.14
				2001	\$74.38
				1996	\$4.16
				1995	\$1.00
				1987	\$402.55
				1986	\$400.87

\$616.13

\$613.35

\$68.44

1985



Fund Revenue Distribution For Period

District Fund	Account	Description	Year	Period Revenue
CITY OF VENE	ТА			
50-50	60 CITY OF VENETA			
	50-5060-27101	Revenue	2019	\$1,584.84
			2018	\$579.82
			2017	\$412.64
			2016	\$203.24
			2015	\$107.79
			2014	\$66.07
			2013	\$5.30
			2012	\$4.05
			2011	\$4.87
			2010	\$3.83
			2009	\$1.26
			2008	\$1.63
			2005	(\$1.02)
			2002	\$1.55
			2001	\$1.42
			1996	\$0.20
			1995	\$0.06
			1987	\$4.80
			1986	\$4.97
			1985	\$5.82
			1984	\$5.61
	50 5000 07400		1983	\$0.66
	50-5060-27102	Interest Revenue	2019	\$66.13
			2018	\$70.58
			2017	\$85.04
			2016	\$60.70
			2015	\$45.58
			2014	\$35.31
			2013	\$2.46
			2012	\$2.14
			2011	\$2.93
			2010	\$2.54 \$0.03
			2009	\$0.93 \$1.31
			2008 2005	
			2003	(\$0.99) \$1.90
			2002	\$1.90 \$1.84
			1987	\$13.25
			1986	\$13.23 \$14.04
			1985	\$20.81
			1984	\$20.88
			1983	\$2.45
	50-5060-27103	Refund Interest Revenue	2020	\$0.00
	50-5060-27203	In Lieu Of	2020	\$2,923.25
			Fund Total:	\$6,372.49



Run: 10/1/2020 11:01:39 AM

Fund Revenue Distribution For Period

From 09-01-2020 To 09-30-2020

CRECON			1 10111 03-01-2020 10 09-30-	2020	
District	Fund	Account	Description	Year	Period Revenue
				District Total:	\$6,372.49
				Totals by Year: 2020	\$2,923.25
				2019	\$1,650.97
				2018	\$650.40
				2017	\$497.68
				2016	\$263.94
				2015	\$153.37
				2014	\$101.38
				2013	\$7.76
				2012	\$6.19
				2011	\$7.80
				2010	\$6.37
				2009	\$2.19
				2008	\$2.94
				2005	(\$2.01
				2002	\$3.45
				2001	\$3.26
				1996	\$0.20
				1995	\$0.06
				1987	\$18.05
				1986	\$19.01
				1985	\$26.63

\$26.49

\$3.11



LANE COUNTY

District	Fund	Account	Description	Year	Period Revenue
CITY OF V	WESTFI	R			
	50-5065	CITY OF WESTFIR			
		50-5065-27101	Revenue	2019	\$126.57
				2018	\$46.04
				2017	\$32.78
				2016	\$17.26
				2015	\$9.24
				2014	\$5.57
				2013	\$0.44
				2012	\$0.30
				2011	\$0.38
				2010	\$0.29
				2009	\$0.10
				2008	\$0.14
				2005	(\$0.10)
				2002	\$0.19
				2001	\$0.19
				1996	\$0.02
				1995	\$0.01
				1987	\$0.66
				1986	\$0.67
				1985	\$0.74
				1984	\$0.65
				1983	\$0.08
		50-5065-27102	Interest Revenue	2019	\$5.31
				2018	\$5.62
				2017	\$6.76
				2016	\$5.17
				2015	\$3.95
				2014	\$3.00
				2013	\$0.20
				2012	\$0.18
				2011	\$0.22
				2010	\$0.20
				2009	\$0.07
				2008	\$0.09
				2005	(\$0.10)
				2002	\$0.24
				2001	\$0.24
				1987	\$1.83
				1986	\$1.89
				1985	\$2.56
				1984	\$2.54
				1983	\$0.30
				Fund Total:	\$282.49



Run: 10/1/2020 11:01:39 AM

Fund Revenue Distribution For Period

From 09-01-2020 To 09-30-2020

District	Fund	Account	Description	_	Year	Period Revenue
				District	Total:	\$282.49
			Totals	s by Year:	2019	\$131.88
					2018	\$51.66
					2017	\$39.54
					2016	\$22.43
					2015	\$13.19
					2014	\$8.57
					2013	\$0.64
					2012	\$0.48
					2011	\$0.60
					2010	\$0.49
					2009	\$0.17
					2008	\$0.23
					2005	(\$0.20)
					2002	\$0.43
					2001	\$0.43
					1996	\$0.02
					1995	\$0.01
					1987	\$2.49
					1986	\$2.56
					1985	\$3.30

\$3.19

\$0.38

1984

Run: 10/1/2020 11:01:39 AM

Fund Revenue Distribution For Period

District Fund Account	Description	Year	Period Revenue
EUG TAX 13			
50-5036 EUG TAX 13			
50-5036-27101	Revenue	1996	\$0.01
50-5036-27102	Interest Revenue	1985	\$0.72
		1984	\$0.73
		1983	\$0.09
		Fund Total:	\$1.55
		District Total:	\$1.55
		Totals by Year: 1996	\$0.01
		1985	\$0.72
		1984	\$0.73
		1983	\$0.09

A SE

Run: 10/1/2020 11:01:39 AM

LANE COUNTY

Fund Revenue Distribution For Period

District	Fund	Account	Description	Year	Period Revenue
EUG93-0	O6TD				
	50-5039	EUG93-06TD			
		50-5039-27102	Interest Revenue	1985	\$0.44
				1984	\$0.44
				1983	\$0.05
				Fund Total:	\$0.93
			1	District Total:	\$0.93
			Totals by	Year: 1985	\$0.44
				1984	\$0.44
				1983	\$0.05

LA LA

Run: 10/1/2020 11:01:39 AM

LANE COUNTY

Fund Revenue Distribution For Period

District	Fund	Account	Description	Year	Period Revenue
EUG97-0	05TD				
	50-5041	EUG97-05TD			
		50-5041-27102	Interest Revenue	1985	\$0.22
				1984	\$0.23
				1983	\$0.03
			Fu	ınd Total:	\$0.48
			Dist	rict Total:	\$0.48
			Totals by Yea	r: 1985	\$0.22
				1984	\$0.23
				1983	\$0.03



LANE COUNTY

Fund Revenue Distribution For Period

District	Fund	Account	Description	Year	Period Revenue
EUGENI	E 10				
	50-5037	ZEUGENE 10 - GENERAL FUND			
		50-5037-27102	Interest Revenue	1985	\$0.33
				1984	\$0.33
				1983	\$0.04
				Fund Total:	\$0.70
			Di	strict Total:	\$0.70
			Totals by Y	ear: 1985	\$0.33
				1984	\$0.33
				1983	\$0.04

- A. T.

Run: 10/1/2020 11:01:39 AM

LANE COUNTY

Fund Revenue Distribution For Period

District Fund Account	Description	Year	Period Revenue
EUGENE TD93-06			
50-5038 EUGENE TD93-06			
50-5038-27101	Revenue	1996	\$0.02
50-5038-27102	Interest Revenue	1985	\$1.82
		1984	\$1.84
		1983	\$0.22
		Fund Total:	\$3.90
		District Total:	\$3.90
		Totals by Year: 1996	\$0.02
		1985	\$1.82
		1984	\$1.84
		1983	\$0.22



LANE COUNTY

District Fund	Account	Description	Year	Period Revenue
BAILEY SPEN	CER RURAL FIRE PROTECTION DIS			
60-60	004 BAILEY SPENCER RFPD			
	60-6004-27101	Revenue	2019	\$137.49
			2018	\$50.55
			2017	\$35.17
			2016	\$17.44
			2015	\$9.13
			2014	\$5.67
			2013	\$0.45
			2012	\$0.33
			2011	\$0.38
			2010	\$0.30
			2009	\$0.10
			2008	\$0.14
			2005	(\$0.11)
			2002	\$0.20
			2001	\$0.19
			1996	\$0.02
			1995	\$0.01
			1987	\$0.54
			1986	\$0.49
			1985	\$0.62
			1984	\$0.73
			1983	\$0.09
	60-6004-27102	Interest Revenue	2019	\$5.74
			2018	\$6.12
			2017	\$7.25
			2016	\$5.22
			2015	\$3.89
			2014	\$3.04
			2013	\$0.21
			2012	\$0.18
			2011	\$0.23
			2010	\$0.21
			2009	\$0.07
			2008	\$0.10
			2005	(\$0.10)
			2002	\$0.24
			2001	\$0.24
			1987	\$1.48
			1986	\$1.40
			1985	\$2.65
			1984	\$2.74
			1983	\$0.32
			Fund Total:	\$301.16



Run: 10/1/2020 11:01:39 AM

Fund Revenue Distribution For Period

From 09-01-2020 To 09-30-2020

District	Fund	Account	Description	Year	Period Revenue
				District Total:	\$301.16
				Totals by Year: 2019	\$143.23
				2018	\$56.67
				2017	\$42.42
				2016	\$22.66
				2015	\$13.02
				2014	\$8.71
				2013	\$0.66
				2012	\$0.51
				2011	\$0.61
				2010	\$0.51
				2009	\$0.17
				2008	\$0.24
				2005	(\$0.21)
				2002	\$0.44
				2001	\$0.43
				1996	\$0.02
				1995	\$0.01
				1987	\$2.02
				1986	\$1.89
				1985	\$3.27

\$3.47

\$0.41

1984



LANE COUNTY

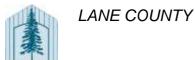
District Fund Account	Description	Year	Period Revenue
COBURG RURAL FIRE PROTECTION DISTRICT			
60-6008 COBURG RFPD			
60-6008-27101	Revenue	2019	\$649.48
		2018	\$228.34
		2017	\$133.16
		2016	\$66.61
		2015	\$35.08
		2014	\$20.92
		2013	\$1.64
		2012	\$1.27
		2011	\$1.51
		2010	\$1.23
		2009	\$0.43
		2008	\$0.59
		2005	(\$0.44)
		2002	\$0.77
		2001	\$0.71
		1996	\$0.08
		1995	\$0.02
		1987	\$0.93
		1986	\$1.23
		1985	\$1.48
		1984	\$1.41
		1983	\$0.17
60-6008-27102	Interest Revenue	2019	\$27.12
		2018	\$27.79
		2017	\$27.46
		2016	\$19.90
		2015	\$14.84
		2014	\$11.18
		2013	\$0.75
		2012	\$0.66
		2011	\$0.89
		2010	\$0.82
		2009	\$0.31
		2008	\$0.47
		2005	(\$0.42)
		2002	\$0.94
		2001	\$0.93
		1987	\$2.58
		1986	\$3.49
		1985	\$9.05
		1984	\$9.08
		1983	\$1.07
60-6008-27103	Refund Interest Revenue	2020	\$0.00
		Fund Total:	\$1,305.53
62-6008 COBURG RFPD - BOND	_		*. ~
62-6008-27101	Revenue	2017	\$16.98
		2016	\$7.58
		2015	\$4.11
		2014	\$3.08
		2013	\$0.28





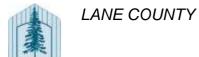
Fund Revenue Distribution For Period

District Fund	Account	Description	Year	Period Revenue
	62-6008-27101	Revenue	2012	\$0.23
			2011	\$0.28
			2010	\$0.24
			2009	\$0.08
			2008	\$0.13
			2005	(\$0.13
			1996	\$0.01
			1987	\$0.30
	62-6008-27102	Interest Revenue	2017	\$3.52
			2016	\$2.25
			2015	\$1.73
			2014	\$1.65
			2013	\$0.12 \$0.43
			2012	\$0.12
			2011 2010	\$0.18
			2010	\$0.15 \$0.06
			2008	\$0.08
			2005	(\$0.13
			1987	\$0.82
			1985	\$0.69
			1984	\$0.70
			1983	\$0.08
			Fund Total:	\$45.19
			District Total:	\$1,350.72
			Totals by Year: 2020	\$0.00
			2019	\$676.60
			2018	\$256.13
			2017	\$181.12
			2016	\$96.34
			2015	\$55.76
			2014	\$36.83
			2013	\$2.79
			2012	\$2.28
			2011	\$2.86
			2010	\$2.44
			2009	\$0.88
			2008	\$1.27
			2005	(\$1.12
			2002	\$1.7
			2001	\$1.64
			1996	\$0.09
			1995	\$0.02
			1987	\$4.63
			1986	\$4.72
			1985	\$11.22
			1984	\$11.19



Fund Revenue Distribution For Period

District	Fund Account	Description	Year	Period Revenue
CRESWI	ELL RURAL FIRE PROTECTION DIS	TRICT		
OKLOW	60-6012 CRESWELL RFPD			
	60-6012-27101	Revenue	2002	\$0.85
	00 00 12 27 10 1	revenue	2001	\$0.78
			1996	\$0.04
			1995	\$0.01
			1987	\$1.06
			1986	\$1.09
			1985	\$1.19
			1984	\$1.10
			1983	\$0.13
	60-6012-27102	Interest Revenue	2002	\$1.06
			2001	\$1.01
			1987	\$2.93
			1986	\$3.08
			1985	\$9.69
			1984	\$9.72
			1983	\$1.14
			Fund Total:	\$34.88
			District Total:	\$34.88
			Totals by Year: 2002	\$1.91
			2001	\$1.79
			1996	\$0.04
			1995	\$0.01
			1987	\$3.99
			1986	\$4.17
			1985	\$10.88
			1984	\$10.82
			1983	\$1.27



District Fund Account	Description	Year	Period Revenue
DEXTER RURAL FIRE PROTECTION DISTRIC	т		
60-6020 DEXTER RFPD			
60-6020-27101	Revenue	2019	\$346.51
		2018	\$126.37
		2017	\$90.27
		2016	\$45.05
		2015	\$23.94
		2014	\$14.74
		2013	\$1.16
		2012	\$0.85
		2011	\$1.31
		2010	\$1.02
		2009	\$0.36
		2008	\$0.48
		2005	(\$0.25)
		2002	\$0.40
		2001	\$0.37
		1996	\$0.05
		1995	\$0.01
		1987	\$0.93
		1986	\$1.00
		1985	\$1.17
		1984	\$1.08
		1983	\$0.13
60-6020-27102	Interest Revenue	2019	\$14.45
		2018	\$15.37
		2017	\$18.61
		2016	\$13.45
		2015	\$10.13
		2014	\$7.88
		2013	\$0.55
		2012	\$0.45
		2011	\$0.78
		2010	\$0.69
		2009	\$0.27
		2008	\$0.39
		2005	(\$0.24)
		2002	\$0.49
		2001	\$0.48
		1987	\$2.57
		1986	\$2.83
		1985	\$5.50
		1984	\$5.49
		1983	\$0.65
		Fund Total:	\$757.74



Run: 10/1/2020 11:01:39 AM

Fund Revenue Distribution For Period

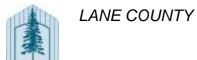
From 09-01-2020 To 09-30-2020

District	Fund	Account	Description		Year	Period Revenue
				District ¹	Total:	\$757.74
				Totals by Year:	2019	\$360.96
					2018	\$141.74
					2017	\$108.88
					2016	\$58.50
					2015	\$34.07
					2014	\$22.62
					2013	\$1.71
					2012	\$1.30
					2011	\$2.09
					2010	\$1.71
					2009	\$0.63
					2008	\$0.87
					2005	(\$0.49)
					2002	\$0.89
					2001	\$0.85
					1996	\$0.05
					1995	\$0.01
					1987	\$3.50
					1986	\$3.83
					1985	\$6.67

\$6.57

\$0.78

1984



District Fund	Account	Description	Year	Period Revenue
EUGENE RURA	L FIRE PROTECTION DISTRICT 1			
60-602	8 EUGENE RFPD 1			
	60-6028-27101	Revenue	2019	\$376.42
			2018	\$138.39
			2017	\$96.20
			2016	\$48.46
			2015	\$25.63
			2014	\$15.38
			2013	\$1.14
			2012	\$0.71
			2011	\$0.77
			2010	\$0.60
			2009	\$0.24
			2008	\$0.32
			2005	(\$0.30)
			2002	\$0.53
			2001	\$0.49
			1996	\$0.06
			1995	\$0.01
			1987	\$0.71
			1986	\$0.72
			1985	\$0.81
			1984	\$0.94
			1983	\$0.12
	60-6028-27102	Interest Revenue	2019	\$15.70
			2018	\$16.89
			2017	\$19.85
			2016	\$14.49
			2015	\$10.84
			2014	\$8.26
			2013	\$0.54
			2012	\$0.38
			2011	\$0.46
			2010	\$0.40
			2009	\$0.18
			2008	\$0.29
			2005	(\$0.29)
			2002	\$0.66
			2001	\$0.64 \$1.07
			1987	\$1.97
			1986	\$2.02
			1985	\$6.53
			1984	\$6.66
			1983	\$0.79
			Fund Total:	\$815.61

Run: 10/1/2020 11:01:39 AM



Fund Revenue Distribution For Period

From 09-01-2020 To 09-30-2020

District	Fund	Account	Description	Year	Period Revenue
טוטנווננ	Fullu	Account	Description	Teal	renou Revenue
				District Total:	\$815.61
				Totals by Year: 2019	\$392.12
				2018	\$155.28
				2017	\$116.05
				2016	\$62.95
				2015	\$36.47
				2014	\$23.64
				2013	\$1.68
				2012	\$1.09
				2011	\$1.23
				2010	\$1.00
				2009	\$0.42
				2008	\$0.61
				2005	(\$0.59)
				2002	\$1.19
				2001	\$1.13
				1996	\$0.06
				1995	\$0.01
				1987	\$2.68
				1986	\$2.74
				1985	
				1	

\$7.60

\$0.91

1984





District Fund	Account	Description	Year	Period Revenue
GOSHEN RURA	L FIRE PROTECTION DISTRICT			
60-603	2 GOSHEN RFPD			
	60-6032-27101	Revenue	2019	\$657.94
			2018	\$241.04
			2017	\$170.15
			2016	\$86.69
			2015	\$45.68
			2014	\$28.18
			2013	\$2.30
			2012	\$1.67
			2011	\$1.51
			2010	\$1.20
			2009	\$0.43
			2008	\$0.58
			2005	(\$0.40)
			2002	\$0.77
			2001	\$0.71
			1996	\$0.09
			1995	\$0.03
			1987	\$2.63
			1986	\$2.69
			1985	\$3.15
			1984	\$3.08
			1983	\$0.35
	60-6032-27102	Interest Revenue	2019	\$27.47
			2018	\$29.33
			2017	\$35.08
			2016	\$25.92
			2015	\$19.32
			2014	\$15.06
			2013	\$1.07
			2012	\$0.86
			2011	\$0.89
			2010	\$0.80
			2009	\$0.31
			2008	\$0.46
			2005	(\$0.39)
			2002	\$0.94 \$0.92
			2001	
			1987	\$7.25
			1986	\$7.61 \$10.18
			1985	\$10.18 \$10.24
			1984	\$10.24 \$1.20
	60-6032-27103	Refund Interest Revenue	1983 2020	\$1.20 \$0.00
	00 0002-27 100	Metalia iliterest Mevellae		
			Fund Total:	\$1,444.99



Run: 10/1/2020 11:01:39 AM

Fund Revenue Distribution For Period

From 09-01-2020 To 09-30-2020

CHEDON					
District	Fund	Account	Description	Year	Period Revenue
				District Total:	: \$1,444.99
				Totals by Year: 2020	\$0.00
				2019	\$685.41
				2018	\$270.37
				2017	\$205.23
				2016	\$112.61
				2015	\$65.00
				2014	\$43.24
				2013	\$3.37
				2012	\$2.53
				2011	\$2.40
				2010	\$2.00
				2009	\$0.74
				2008	\$1.04
				2005	(\$0.79)
				2002	\$1.71
				2001	\$1.63
				1996	\$0.09
				1995	\$0.03
				1987	\$9.88
				1986	\$10.30
				1985	\$13.33

\$13.32

\$1.55

1984





Fund Revenue Distribution For Period

District Fund Account	Description		Year	Period Revenue
HAZELDELL RURAL FIRE PROTECTION DISTRICT				
60-6034 HAZELDELL RFPD				
1	Revenue		2019	\$154.14
			2018	\$56.58
			2017	\$39.97
			2016	\$20.12
			2015	\$10.59
			2014	\$4.38
			2013	\$0.52
			2012	\$0.38
			2011	\$0.45
			2010	\$0.37
			2009	\$0.13
			2008	\$0.17 (\$0.43)
60-6034-27102	Interest Revenue		2005	(\$0.13)
60-6034-27102	interest Revenue		2019 2018	\$6.44 \$6.88
			2017	\$8.24
			2017	\$6.00
			2015	\$4.48
			2014	\$2.34
			2013	\$0.25
			2012	\$0.21
			2011	\$0.28
			2010	\$0.25
			2009	\$0.09
			2008	\$0.13
			2005	(\$0.13)
		Fund	d Total:	\$323.13
		Distric	t Total:	\$323.13
		Totals by Year:	2019	\$160.58
			2018	\$63.46
			2017	\$48.21
			2016	\$26.12
			2015	\$15.07
			2014	\$6.72
			2013	\$0.77
			2012	\$0.59
			2011	\$0.73
			2010	\$0.62
			2009	\$0.22
			2008	\$0.30
			2005	(\$0.26)





District Fund	Account	Description	Year	Period Revenue
JUNCTION CIT	Y RURAL FIRE PROTECTION DIST			
60-60	36 JUNCTION CITY RFPD			
	60-6036-27101	Revenue	2019	\$1,322.43
			2018	\$473.58
			2017	\$327.82
			2016	\$163.85
			2015	\$87.56
			2014	\$66.38
			2013	\$5.40
			2012	\$4.02
			2011	\$3.29
			2010	\$2.59
			2009	\$0.93
			2008	\$1.26
			2005	(\$1.05)
			2002	\$1.17
			2001	\$0.59
			1996	\$0.08
			1995	\$0.02
			1987	\$1.09
			1986	\$1.09
			1985	\$1.22
			1984	\$1.52
			1983	\$0.14
	60-6036-27102	Interest Revenue	2019	\$55.16
			2018	\$57.63
			2017	\$67.60
			2016	\$48.94
			2015	\$37.02
			2014	\$35.49
			2013	\$2.52
			2012	\$2.12
			2011	\$1.97
			2010	\$1.73
			2009	\$0.69
			2008	\$1.07
			2005	(\$1.01)
			2002	\$1.42
			2001	\$0.76
			1987	\$3.02
			1986	\$3.08
			1985	\$8.07
			1984	\$8.31
			1983	\$0.96
	60-6036-27103	Refund Interest Revenue	2020	\$0.00
	60-6036-27203	In Lieu Of	2020	\$803.05
			Fund Total:	\$3,604.58



Run: 10/1/2020 11:01:39 AM

Fund Revenue Distribution For Period

From 09-01-2020 To 09-30-2020

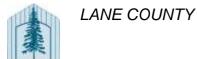
District	Fund	Account	Description	Ye	'ear	Period Revenue
				District To	otal:	\$3,604.58
				Totals by Year: 20	020	\$803.05
				20	019	\$1,377.59
				20	018	\$531.21
				20	017	\$395.42
				20	016	\$212.79
				20	015	\$124.58
				20	014	\$101.87
				20	013	\$7.92
				20	012	\$6.14
				20	011	\$5.26
				20	010	\$4.32
				20	009	\$1.62
				20	800	\$2.33
				20	005	(\$2.06
				20	002	\$2.59
				20	001	\$1.35
				19	996	\$0.08
				19	995	\$0.02
				19	987	\$4.11
				19	986	\$4.17

\$9.29

\$9.83

\$1.10

1985



District Fund	Account	Description	Year	Period Revenue
LAKE CREEK F	RURAL FIRE PROTECTION DIST			
60-60	39 LAKE CREEK RFPD			
	60-6039-27101	Revenue	2019	\$115.75
			2018	\$42.01
			2017	\$30.40
			2016	\$15.58
			2015	\$8.39
			2014	\$5.10
			2013	\$0.40
			2012	\$0.29
			2011	\$0.33
			2010	\$0.27
			2009	\$0.09
			2008	\$0.13
			2005	(\$0.10)
			2002	\$0.18
			2001	\$0.17
			1996	\$0.02
			1995	\$0.01
			1987	\$0.36
			1986	\$0.38
			1985	\$0.44
			1984	\$0.45
			1983	\$0.06
	60-6039-27102	Interest Revenue	2019	\$4.83
			2018	\$5.13
			2017	\$6.27
			2016	\$4.65
			2015	\$3.56
			2014	\$2.75
			2013	\$0.19
			2012	\$0.16
			2011	\$0.21
			2010	\$0.18
			2009	\$0.07
			2008	\$0.08
			2005	(\$0.10)
			2002	\$0.23
			2001	\$0.23
			1987	\$0.98
			1986	\$1.07
			1985	\$2.51
			1984	\$2.54
			1983	\$0.30
			Fund Total:	\$256.55



Run: 10/1/2020 11:01:39 AM

Fund Revenue Distribution For Period

From 09-01-2020 To 09-30-2020

District	Fund	Account	Description	Yea	ar Period Revenue
				District Tota	al: \$256.55
				Totals by Year: 201	19 \$120.58
				201	18 \$47.14
				201	\$36.67
				201	16 \$20.23
				201	15 \$11.95
				201	\$7.85
				201	\$0.59
				201	12 \$0.45
				201	11 \$0.54
				201	10 \$0.45
				200	9 \$0.16
				200	08 \$0.21
				200	05 (\$0.20)
				200)2 \$0.41
				200	01 \$0.40
				199	96 \$0.02
				199	95 \$0.01
				198	\$1.34
				198	36 \$1.45
				198	35 \$2.95

\$2.99

\$0.36

1984



LANE COUNTY

District Fund	d Account	Description	Year	Period Revenue
LANE FIRE AL	JTHORITY			
60-6				
	60-6030-27101	Revenue	2016	\$336.27
			2015	\$177.46
			2014	\$109.77
			2013	\$8.83
			2012	\$6.34
			2011	\$7.64
			2010	\$6.04
			2009	\$2.11
			2008	\$2.84
			2005	(\$2.03)
			2002	\$3.65
			2001	\$3.33
			1996	\$0.45
			1995	\$0.12
			1987	\$8.83
			1986	\$9.61
			1985	\$9.49
			1984	\$9.29
			1983	\$0.71
	60-6030-27102	Interest Revenue	2016	\$100.46
			2015	\$75.04
			2014	\$58.65
			2013	\$4.11
			2012	\$3.34
			2011	\$4.58
			2010	\$4.03
			2009	\$1.55
			2008	\$2.27
			2005	(\$1.96)
			2002	\$4.49
			2001	\$4.31
			1987	\$24.40
			1986	\$27.16
			1985	\$46.35
			1984	\$46.64
			1983	\$5.25
00.0	AAA AANE EIDE AUTHODITY		Fund Total:	\$1,111.42
60-6	040 LANE FIRE AUTHORITY 60-6040-27101	Revenue	2019	\$4,549.33
			2018	\$1,670.73
			2017	\$1,178.32
			2016	\$249.00
			2015	\$130.32
			2014	\$74.79
			2013	\$6.12
			2012	\$4.35
			2011	\$5.15
			2010	\$4.19
			2009	\$1.49
			2008	\$1.95





Fund Revenue Distribution For Period

District	Fund	Account	Description	Year	Period Revenue
		60-6040-27101	Revenue	2005	(\$1.48)
				2002	\$2.74
				2001	\$2.52
				1996	\$0.31
				1995	\$0.09
				1987	\$7.82
				1986	\$7.92
				1985	\$8.73
				1984	\$8.14
				1983	\$0.95
		60-6040-27102	Interest Revenue	2019	\$189.82
				2018	\$203.33
				2017	\$242.92
				2016	\$74.37
				2015	\$55.10
				2014	\$39.98
				2013	\$2.85
				2012	\$2.30
				2011	\$3.09
				2010	\$2.79
				2009	\$1.11
				2008	\$1.58
				2005	(\$1.43)
				2002	\$3.36
				2001	\$3.27
				1987	\$21.61
				1986	\$22.37
				1985	\$36.48
				1984	\$36.47
				1983	\$4.29
		60-6040-27103	Refund Interest Revenue	2020	\$0.00
		60-6040-27203	In Lieu Of	2020	\$1,007.16
				Fund Total:	\$9,866.30



Run: 10/1/2020 11:01:39 AM

Fund Revenue Distribution For Period

From 09-01-2020 To 09-30-2020

ONLOCK	2		1 10111 03-01-2020 10 03-30-	2020	
District	Fund	Account	Description	Year	Period Revenue
				District Total:	\$10,977.72
				Totals by Year: 2020	\$1,007.16
				2019	\$4,739.15
				2018	\$1,874.06
				2017	\$1,421.24
				2016	\$760.10
				2015	\$437.92
				2014	\$283.19
				2013	\$21.91
				2012	\$16.33
				2011	\$20.46
				2010	\$17.05
				2009	\$6.26
				2008	\$8.64
				2005	(\$6.90)
				2002	\$14.24
				2001	\$13.43
				1996	\$0.76
				1995	\$0.21
				1987	\$62.66
				1986	\$67.06
				1985	\$101.05

\$100.54

\$11.20



District Fund	Account	Description	Year	Period Revenue
LORANE RURAL	FIRE PROTECTION DISTRICT			
60-6042	LORANE RFPD			
	60-6042-27101	Revenue	2019	\$103.48
			2018	\$38.62
			2017	\$27.18
			2016	\$15.50
			2015	\$8.32
			2014	\$5.32
			2013	\$0.42
			2012	\$0.30
			2011	\$0.40
			2010	\$0.31
			2009	\$0.10
			2008	\$0.20
			2005	(\$0.16)
			2002	\$0.31
			2001	\$0.23
			1996	\$0.03
			1995	\$0.01
			1987	\$0.41
			1986	\$0.45
			1985	\$0.42
			1984	\$0.39
			1983	\$0.04
	60-6042-27102	Interest Revenue	2019	\$4.31
			2018	\$4.71
			2017	\$5.63
			2016	\$4.62
			2015	\$3.54
			2014	\$2.86
			2013	\$0.20
			2012	\$0.17
			2011	\$0.23
			2010	\$0.21
			2009	\$0.08
			2008	\$0.18
			2005	(\$0.16)
			2002	\$0.39
			2001	\$0.30
			1987	\$1.14
			1986	\$1.25
			1985	\$3.11
			1984	\$3.12
			1983	\$0.36
			Fund Total:	\$238.53

Run: 10/1/2020 11:01:39 AM



Fund Revenue Distribution For Period

From 09-01-2020 To 09-30-2020

CHECK					
District	Fund	Account	Description	Year	Period Revenue
				District Total	: \$238.53
				Totals by Year: 2019	\$107.79
				2018	\$43.33
				2017	\$32.81
				2016	\$20.12
				2015	\$11.86
				2014	\$8.18
				2013	\$0.62
				2012	\$0.47
				2011	\$0.63
				2010	\$0.52
				2009	\$0.18
				2008	\$0.38
				2005	(\$0.32
				2002	\$0.70
				2001	\$0.53
				1996	\$0.03
				1995	\$0.01
				1987	\$1.55
				1986	\$1.70
				1985	\$3.53

\$3.51

\$0.40

1984



District Fund	Account	Description	Year	Period Revenue
LOWELL RURA	AL FIRE PROTECTION DISTRICT			
60-60	44 LOWELL RFPD			
	60-6044-27101	Revenue	2019	\$475.69
			2018	\$172.78
			2017	\$121.51
			2016	\$60.59
			2015	\$31.73
			2014	\$19.48
			2013	\$1.60
			2012	\$1.18
			2011	\$1.40
			2010	\$1.21
			2009	\$0.44
			2008	\$0.60
			2005	(\$0.45)
			2002	\$0.86
			2001	\$0.84
			1996	\$0.07
			1995	\$0.02
			1987	\$0.89
			1986	\$0.92
			1985	\$1.08
			1984	\$0.99
			1983	\$0.12
	60-6044-27102	Interest Revenue	2019	\$19.85
			2018	\$21.04
			2017	\$25.05
			2016	\$18.09
			2015	\$13.38
			2014	\$10.39
			2013	\$0.73
			2012	\$0.62
			2011	\$0.84
			2010	\$0.81
			2009	\$0.32
			2008	\$0.49
			2005	(\$0.43)
			2002	\$1.07
			2001	\$1.08
			1987	\$2.47
			1986	\$2.60
			1985	\$7.98
			1984	\$8.00
			1983	\$0.94
	60-6044-27103	Refund Interest Revenue	2020	\$0.00
			Fund Total:	\$1,028.87

Run: 10/1/2020 11:01:39 AM



Fund Revenue Distribution For Period

From 09-01-2020 To 09-30-2020

ONLOCK	2		110111 03-01-2020 10 03-30-	2020	
District	Fund	Account	Description	Year	Period Revenue
				District Total:	\$1,028.87
				Totals by Year: 2020	\$0.00
				2019	\$495.54
				2018	\$193.82
				2017	\$146.56
				2016	\$78.68
				2015	\$45.11
				2014	\$29.87
				2013	\$2.33
				2012	\$1.80
				2011	\$2.24
				2010	\$2.02
				2009	\$0.76
				2008	\$1.09
				2005	(\$0.88
				2002	\$1.93
				2001	\$1.92
				1996	\$0.07
				1995	\$0.02
				1987	\$3.36
				1986	\$3.52
				1985	\$9.06

\$8.99

\$1.06

1984



LANE COUNTY

District Fund Account	Description	Year	Period Revenue
MAPLETON FIRE DEPARTMENT			
60-6060 MAPLETON FIRE DISTRICT			
60-6060-27101	Revenue	2019	\$87.58
		2018	\$32.73
		2017	\$34.14
		2016	\$17.46
		2015	\$9.13
		2014	\$5.52
		2013	\$0.45
		2012	\$0.33
		2011	\$0.40
		2010	\$0.33
		2009	\$0.10
		2008	\$0.16
		2005	(\$0.08)
		2002	\$0.15
		2001	\$0.14
		1996	\$0.02
		1995	\$0.01
		1987	\$0.46
		1986	\$0.46
		1985	\$0.29
		1984	\$0.28
		1983	\$0.03
60-6060-27102	Interest Revenue	2019	\$3.67
		2018	\$3.99
		2017	\$7.03
		2016	\$5.23
		2015	\$3.89
		2014	\$2.97
		2013	\$0.20
		2012	\$0.18
		2011	\$0.23
		2010	\$0.21
		2009	\$0.08
		2008	\$0.12
		2005	(\$0.08)
		2002	\$0.18
		2001	\$0.18
		1987	\$1.28
		1986	\$1.31
		1985	\$2.03
		1984	\$2.04
		1983	\$0.24
		-	



Run: 10/1/2020 11:01:39 AM

Fund Revenue Distribution For Period

From 09-01-2020 To 09-30-2020

CHARLICH					
District	Fund	Account	Description	Year	Period Revenue
				District Total:	\$225.07
				Totals by Year: 2019	\$91.25
				2018	\$36.72
				2017	\$41.17
				2016	\$22.69
				2015	\$13.02
				2014	\$8.49
				2013	\$0.65
				2012	\$0.51
				2011	\$0.63
				2010	\$0.54
				2009	\$0.18
				2008	\$0.28
				2005	(\$0.16
				2002	\$0.33
				2001	\$0.32
				1996	\$0.02
				1995	\$0.01
				1987	\$1.74
				1986	\$1.77
				1985	\$2.32

\$2.32

\$0.27

1984



LANE COUNTY

District Fund Account	Description	Year	Period Revenue
MCKENZIE RURAL FIRE PROTECTION DISTRICT			
60-6072 MCKENZIE RFPD			
60-6072-27101	Revenue	2019	\$1,430.97
		2018	\$526.45
		2017	\$370.04
		2016	\$187.03
		2015	\$98.75
		2014	\$61.09
		2013	\$4.98
		2012	\$3.60
		2011	\$4.31
		2010	\$3.37
		2009	\$1.30
		2008	\$1.76
		2005	(\$1.32
		2002	\$2.48
		2001	\$2.22
		1996	\$0.22
		1995	\$0.06
		1987	\$3.54
		1986	\$3.84
		1985	\$4.41
		1984	\$4.26
		1983	\$0.5
60-6072-27102	Interest Revenue	2019	\$59.73
00 00.1 2.102		2018	\$64.07
		2017	\$76.33
		2016	\$55.88
		2015	\$41.76
		2014	\$32.66
		2013	\$2.31
		2012	\$1.89
		2011	\$2.59
		2010	\$2.26
		2009	\$0.96
		2008	\$1.43
		2005	(\$1.28
		2002	\$3.04
		2001	\$2.88
		1987	\$9.78
		1986	\$10.84
		1985	\$21.87
		1984	\$21.97
		1983	\$2.58
60-6072-27103	Refund Interest Revenue	2020	\$0.00
00-0072-27103	Refulld interest Revenue	_	
62-6072 MCKENZIE RFPD - BOND		Fund Total:	\$3,127.42
62-6072-27101	Revenue	1996	\$0.01
		1987	\$0.46
62-6072-27102	Interest Revenue	1987	\$1.28
		1985	\$0.83
		1984	\$0.84



Run: 10/1/2020 11:01:39 AM

Fund Revenue Distribution For Period

From 09-01-2020 To 09-30-2020

District	Fund	Account	Description		Year	Period Revenue
		62-6072-27102	Interest Revenue		1983	\$0.10
				Fund	Total:	\$3.52
				District	Total:	\$3,130.94
			Т	Totals by Year:	2020	\$0.00
				-	2019	\$1,490.70
					2018	\$590.52
					2017	\$446.37
					2016	\$242.91
					2015	\$140.51
					2014	\$93.75
					2013	\$7.29
					2012	\$5.49
					2011	\$6.90
					2010	\$5.63
					2009	\$2.26
					2008	\$3.19
					2005	(\$2.60)
					2002	\$5.52
					2001	\$5.10
					1996	\$0.23
					1995	\$0.06
					1987	\$15.06
					1986	\$14.68
					1985	\$27.11
					1984	\$27.07

\$3.19



District	Fund	Account	Description	Year	Period Revenue
MOHAW	/K VALLI	EY RURAL FIRE PROTECTION DIST			
	60-604	5 MOHAWK VALLEY RFPD			
		60-6045-27101	Revenue	2019	\$775.16
				2018	\$282.06
				2017	\$163.00
				2016	\$81.51
				2015	\$42.79
				2014	\$26.39
				2013	\$2.12
				2012	\$1.53
				2011	\$1.82
				2010	\$1.43
				2009	\$0.50
				2008	\$0.84
				2005	(\$0.66)
				2002	\$1.28
				2001	\$1.25
				1996	\$0.12
				1995	\$0.02
				1987	\$2.57
				1986	\$2.68
				1985	\$3.21
				1984	\$3.13
				1983	\$0.39
		60-6045-27102	Interest Revenue	2019	\$32.33
				2018	\$34.33
				2017	\$33.61
				2016	\$24.35
				2015	\$18.08
				2014	\$14.11
				2013	\$0.97
				2012	\$0.80
				2011	\$1.10
				2010	\$0.95
				2009	\$0.37
				2008	\$0.69
				2005	(\$0.64)
				2002	\$1.55
				2001	\$1.63
				1987	\$7.09
				1986	\$7.58
				1985	\$11.99
				1984	\$12.06
		00.0045.07400	5 (11) 15	1983	\$1.43
		60-6045-27103	Refund Interest Revenue	2020	\$0.00
				Fund Total:	\$1,597.52



Run: 10/1/2020 11:01:39 AM

Fund Revenue Distribution For Period

From 09-01-2020 To 09-30-2020

CHEDON				-0-0	
District	Fund	Account	Description	Yea	ar Period Revenue
				District Tot	tal: \$1,597.52
				Totals by Year: 202	20 \$0.00
				201	19 \$807.49
				201	18 \$316.39
				201	17 \$196.61
				201	16 \$105.86
				201	15 \$60.87
				201	14 \$40.50
				201	13 \$3.09
				201	12 \$2.33
				201	11 \$2.92
				201	10 \$2.38
				200	09 \$0.87
				200	08 \$1.53
				200	05 (\$1.30
				200	02 \$2.83
				200	01 \$2.88
				199	96 \$0.12
				199	95 \$0.02
				198	87 \$9.66
				198	86 \$10.26
				198	85 \$15.20

\$15.19

\$1.82

1984



District Fund	d Account	Description	Year	Period Revenue
MONROE RUI	RAL FIRE PROTECTION DISTRICT 5J			
60-6	046 MONROE RFPD			
	60-6046-27101	Revenue	2019	\$29.24
			2018	\$11.16
			2017	\$7.90
			2016	\$4.05
			2015	\$2.18
			2014	\$1.35
			2013	\$0.12
			2012	\$0.08
			2011	\$0.09
			2010	\$0.06
			2009	\$0.02
			2008	\$0.03
			2005	(\$0.03)
			2002	\$0.06
			2001	\$0.06
			1986	\$0.06
			1985	\$0.07
			1984	\$0.06
			1983	\$0.01
	60-6046-27102	Interest Revenue	2019	\$1.22
			2018	\$1.38
			2017	\$1.66
			2016	\$1.21
			2015	\$0.89
			2014	\$0.71
			2013	\$0.05
			2012	\$0.03
			2011	\$0.05
			2010	\$0.06
			2009	\$0.02
			2008	\$0.04
			2005	(\$0.03)
			2002	\$0.09
			2001	\$0.08
			1986	\$0.19
			1985	\$0.78
			1984	\$0.79
			1983	\$0.09
			Fund Total:	\$65.88

Run: 10/1/2020 11:01:39 AM

Fund Revenue Distribution For Period From 09-01-2020 To 09-30-2020

District	Fund	Account	Description		Year	Period Revenue
				Distric	t Total:	\$65.88
				Totals by Year:	2019	\$30.46
					2018	\$12.54
					2017	\$9.56
					2016	\$5.26
					2015	\$3.07
					2014	\$2.06
					2013	\$0.17
					2012	\$0.11
					2011	\$0.14
					2010	\$0.12
					2009	\$0.04
					2008	\$0.07
					2005	(\$0.06)
					2002	\$0.15
					2001	\$0.14
					1986	\$0.25
					1985	\$0.85

\$0.85

\$0.10



LANE COUNTY

District Fund	Account	Description	Year	Period Revenue
OREGON DEPT	. OF FORESTRY			
55-000	00 OREGON DEPT. OF FORESTRY			
	55-0000-27101	Revenue	2019	\$267.26
			2018	\$102.54
			2017	\$57.30
			2016	\$29.25
			2015	\$15.50
			2014	\$10.09
			2013	\$0.90
			2012	\$0.64
			2011	\$0.73
			2010	\$0.54
			2009	\$0.21
			2008	\$0.32
			2005	(\$0.22)
			2002	\$0.39
			2001	\$0.35
			1996	\$0.29
			1995	\$0.08
			1987	\$4.40
			1986	\$4.47
			1985	\$5.09
			1984	\$4.91
			1983	\$0.61
	55-0000-27102	Interest Revenue	2019	\$11.15
			2018	\$12.46
			2017	\$11.83
			2016	\$8.75
			2015	\$6.57
			2014	\$5.41
			2013	\$0.43
			2012	\$0.36
			2011	\$0.45
			2010	\$0.37
			2009	\$0.16
			2008	\$0.25
			2005	(\$0.21)
			2002	\$0.47
			2001	\$0.46
			1987	\$12.15
			1986	\$12.62
			1985	\$34.96
			1984	\$35.14
			1983	\$4.14
			Fund Total:	\$663.57
55-000				
	55-0001-27101	Revenue	2019	\$327.34
			2018	\$124.12
			2017	\$59.23
			2016	\$30.79
			2015	\$16.77
			2014	\$10.67



Fund Revenue Distribution For Period From 09-01-2020 To 09-30-2020

District	Fund	Account	Description	Year	Period Revenue
		55-0001-27101	Revenue	2013	\$0.89
				2012	\$0.64
				2011	\$0.79
				2010	\$0.64
				2009	\$0.23
				2008	\$0.48
				2005	(\$0.22)
				2002	\$0.39
				2001	\$0.37
		55-0001-27102	Interest Revenue	2019	\$13.67
				2018	\$15.11
				2017	\$12.23
				2016	\$9.17
				2015	\$7.08
				2014	\$5.71
				2013	\$0.43
				2012	\$0.36
				2011	\$0.49
				2010	\$0.43
				2009	\$0.18
				2008	\$0.31
				2005	(\$0.21)
				2002	\$0.48
				2001	\$0.48
				Fund Total:	\$639.05
	55-000				
		55-0002-27101	Revenue	2019	\$455.11
				2018	\$149.83
				2017	\$118.70
				2016	\$59.11
				2015	\$30.92
				2014	\$19.87
				2013	\$1.65
				2012	\$1.16
				2011	\$1.36
				2010	\$1.05
				2009	\$0.40
				2008	\$0.59
				2005	(\$0.40)
				2002	\$0.79
				2001	\$0.76
		55-0002-27102	Interest Revenue	2019	\$18.97
				2018	\$18.23
				2017	\$24.49
				2016	\$17.64
				2015	\$13.07
				2014	\$10.60
				2013	\$0.76
				2012	\$0.60
				2011	\$0.82
				2010	\$0.71
				2009	\$0.29

Page 2



Fund Revenue Distribution For Period

From 09-01-2020 To 09-30-2020

District	Fund	Account	Description	Year	Period Revenue
		55-0002-27102	Interest Revenue	2008	\$0.44
				2005	(\$0.39)
				2002	\$0.96
				2001	\$0.99
		55-0002-27103	Refund Interest Revenue	2020	(\$0.01)
				Fund Total:	\$949.07
	55-0003	OREGON DEPT. OF FORESTRY			
		55-0003-27101	Revenue	2019	\$592.58
				2018	\$198.78
				2017	\$145.99
				2016	\$75.91
				2015	\$39.29
				2014	\$24.45
				2013	\$2.05
				2012	\$1.51
				2011	\$1.81
				2010	\$1.47
				2009	\$0.52
				2008	\$1.08
				2005	(\$0.47)
				2002	\$0.87
				2001	\$0.83
		55-0003-27102	Interest Revenue	2019	\$24.73
				2018	\$24.19
				2017	\$30.09
				2016	\$22.67
				2015	\$16.59
				2014	\$13.06
				2013	\$0.95
				2012	\$0.80
				2011	\$1.09
				2010	\$0.98
				2009	\$0.38
				2008	\$0.67
				2005	(\$0.45)
				2002	\$1.07
				2001	\$1.08
		55-0003-27103	Refund Interest Revenue	2020	\$0.00
				Fund Total:	\$1,224.57

Run: 10/1/2020 11:01:39 AM



Run: 10/1/2020 11:01:39 AM

Fund Revenue Distribution For Period

From 09-01-2020 To 09-30-2020

District	Fund	Account	Description		Year	Period Revenue
				District	Total:	\$3,476.26
				Totals by Year:	2020	(\$0.01)
					2019	\$1,710.81
					2018	\$645.26
					2017	\$459.86
					2016	\$253.29
					2015	\$145.79
					2014	\$99.86
					2013	\$8.06
					2012	\$6.07
					2011	\$7.54
					2010	\$6.19
					2009	\$2.37
					2008	\$4.14
					2005	(\$2.57)
					2002	\$5.42
					2001	\$5.32
					1996	\$0.29
					1995	\$0.08
					1987	\$16.55
					1986	\$17.09
					1985	\$40.05
				l l		

\$40.05

\$4.75



District Fund	Account	Description	Year	Period Revenue
PLEASANT HILL	RURAL FIRE PROTECTION DIS	т		
60-6048	B PLEASANT HILL RFPD			
	60-6048-27101	Revenue	2019	\$386.64
			2018	\$141.55
			2017	\$101.79
			2016	\$50.84
			2015	\$26.92
			2014	\$16.42
			2013	\$1.34
			2012	\$0.94
			2011	\$1.12
			2010	\$0.88
			2009	\$0.30
			2008	\$0.42
			2005	(\$0.31)
			2002	\$0.58
			2001	\$0.56
			1996	\$0.07
			1995	\$0.02
			1987	\$1.52
			1986	\$1.81
			1985	\$2.13
			1984	\$2.03
			1983	\$0.23
	60-6048-27102	Interest Revenue	2019	\$16.11
			2018	\$17.21
			2017	\$21.01
			2016	\$15.20
			2015	\$11.38
			2014	\$8.79
			2013	\$0.63
			2012	\$0.50
			2011	\$0.67
			2010	\$0.58
			2009	\$0.23
			2008	\$0.33
			2005	(\$0.30)
			2002	\$0.71
			2001	\$0.72
			1987	\$4.20
			1986	\$5.13
			1985	\$7.93
			1984	\$7.94
			1983	\$0.93
			Fund Total:	\$857.70



Run: 10/1/2020 11:01:39 AM

Fund Revenue Distribution For Period

From 09-01-2020 To 09-30-2020

District	Fund	Account	Description		Year	Period Revenue
				District	Total:	\$857.70
				Totals by Year:	2019	\$402.75
					2018	\$158.76
					2017	\$122.80
					2016	\$66.04
					2015	\$38.30
					2014	\$25.21
					2013	\$1.97
					2012	\$1.44
					2011	\$1.79
					2010	\$1.46
					2009	\$0.53
					2008	\$0.75
					2005	(\$0.61)
					2002	\$1.29
					2001	\$1.28
					1996	\$0.07
					1995	\$0.02
					1987	\$5.72
					1986	\$6.94
					1985	\$10.06

\$9.97

\$1.16

1984



Fund Revenue Distribution For Period

iiiu	Nevenue	Distri	Dution	OI I	CII
	From 09-01	-2020 1	Го 09-30-	2020	

District Fund	Account	Description	Year	Period Revenue
SANTA CLARA	RURAL FIRE PROTECTION DIST			
60-605	2 SANTA CLARA RFPD			
	60-6052-27101	Revenue	2019	\$1,027.88
			2018	\$378.11
			2017	\$266.83
			2016	\$135.24
			2015	\$71.62
			2014	\$31.08
			2013	\$4.01
			2012	\$2.86
			2011	\$3.43
			2010	\$2.73
			2009	\$0.94
			2008	\$0.82
			2005	(\$0.65)
			2002	\$1.27
			2001	\$1.17
			1996	\$0.17
			1995	\$0.05
			1987	\$4.19
			1986	\$1.42 \$4.06
			1985	\$4.96
			1984	\$4.57
	60-6052-27102	Interest Revenue	1983 2019	\$0.38 \$42.88
	00-0032-27 102	interest Revenue	2018	\$46.02
			2017	\$55.02
			2016	\$40.41
			2015	\$30.28
			2014	\$16.62
			2013	\$1.87
			2012	\$1.52
			2011	\$2.08
			2010	\$1.82
			2009	\$0.69
			2008	\$0.66
			2005	(\$0.63)
			2002	\$1.54
			2001	\$1.52
			1987	\$11.56
			1986	\$4.02
			1985	\$18.66
			1984	\$18.60
			1983	\$2.10
	60-6052-27103	Refund Interest Revenue	2020	\$0.00
	60-6052-27203	In Lieu Of	2020	\$66.75
			Fund Total:	\$2,307.07



Run: 10/1/2020 11:01:39 AM

Fund Revenue Distribution For Period

From 09-01-2020 To 09-30-2020

CHARLICH				-0-0		
District	Fund	Account	Description	Ye	'ear	Period Revenue
				District To	otal:	\$2,307.07
				Totals by Year: 20	020	\$66.75
				20	019	\$1,070.76
				20	018	\$424.13
				20	017	\$321.85
				20	016	\$175.65
				20	015	\$101.90
				20	014	\$47.70
				20	013	\$5.88
				20	012	\$4.38
				20	011	\$5.51
				20	010	\$4.55
				20	009	\$1.63
				20	800	\$1.48
				20	005	(\$1.28)
				20	002	\$2.81
				20	001	\$2.69
				19	996	\$0.17
				19	995	\$0.05
				19	987	\$15.75
				19	986	\$5.44
				19	985	\$23.62

\$23.17

\$2.48



Fund Revenue Distribution For Period

District	Fund	Account	Description	Year	Period Revenue
SIUSLAV	W VALLE	EY FIRE & RESCUE			
	60-605	6 SIUSLAW VALLEY FIRE & RESCUE			
		60-6056-27101	Revenue	2019	\$2,600.01
				2018	\$701.40
				2017	\$489.31
				2016	\$247.65
				2015	\$131.37
				2014	\$81.81
				2013	\$5.51
				2012	\$3.78
				2011	\$4.53
				2010	\$2.87
				2009	\$0.99
				2008	\$1.39
				2005	(\$1.00)
				2002	\$1.80
				2001	\$1.64
				1996	\$0.20
				1995	\$0.02
				1987	\$2.07
				1986	\$2.08
				1985	\$2.31
				1984	\$2.17
				1983	\$0.25
		60-6056-27102	Interest Revenue	2019	\$108.49
				2018	\$85.37
				2017	\$100.87
				2016	\$73.97
				2015	\$55.55
				2014	\$43.75
				2013	\$2.57
				2012	\$1.99
				2011	\$2.71
				2010	\$1.92
				2009	\$0.74
				2008	\$1.11
				2005	(\$0.97)
				2002	\$2.22
				2001	\$2.14
				1987	\$5.72
				1986	\$5.88
				1985	\$23.03
				1984	\$23.13
		60 6056 27402	Defund Interest Dever	1983	\$2.71
		60-6056-27103	Refund Interest Revenue	2020	\$0.00
		60-6056-27203	In Lieu Of	2020	\$694.50
				Fund Total:	\$5,519.56



Run: 10/1/2020 11:01:39 AM

Fund Revenue Distribution For Period

From 09-01-2020 To 09-30-2020

CHARLICH					
District	Fund	Account	Description	Year	Period Revenue
				District Total:	\$5,519.56
				Totals by Year: 2020	\$694.50
				2019	\$2,708.50
				2018	\$786.77
				2017	\$590.18
				2016	\$321.62
				2015	\$186.92
				2014	\$125.56
				2013	\$8.08
				2012	\$5.77
				2011	\$7.24
				2010	\$4.79
				2009	\$1.73
				2008	\$2.50
				2005	(\$1.97
				2002	\$4.02
				2001	\$3.78
				1996	\$0.20
				1995	\$0.02
				1987	\$7.79
				1986	\$7.96
				1985	\$25.34

\$25.30

\$2.96





Fund Revenue Distribution For Period

District	Fund	Account	Description		Year	Period Revenue
SOUTH	LANE CO	OUNTY FIRE & RESCUE				
	60-6065	SOUTH LANE COUNT	Y FIRE & RESCUE			
		60-6065-27101	Revenue		2019	\$3,492.46
					2018	\$1,293.26
					2017	\$912.12
					2016	\$458.37
					2015	\$200.31
					2014	\$121.90
					2013	\$9.88
					2012	\$5.06
					2011	\$6.02
					2010	\$4.76
					2009	\$1.66
					2008	\$2.24
					2005	(\$1.63)
		60-6065-27102	Interest Revenue		2019	\$145.73
					2018	\$157.38
					2017	\$188.02
					2016	\$136.94
					2015	\$84.68
					2014	\$65.14
					2013	\$4.60
					2012	\$2.66
					2011	\$3.61
					2010	\$3.17
					2009	\$1.23
					2008	\$1.81
					2005	(\$1.57)
		60-6065-27103	Refund Interest Revenue		2020	\$0.00
		60-6065-27203	In Lieu Of		2020	\$1,887.11
				Fund	l Total:	\$9,186.92
				Distric	t Total:	\$9,186.92
				Totals by Year:	2020	\$1,887.11
					2019	\$3,638.19
					2018	\$1,450.64
					2017	\$1,100.14
					2016	\$595.31
					2015	\$284.99
					2014	\$187.04
					2013	\$14.48
					2012	\$7.72
					2011	\$9.63
					2010	\$7.93
					2009	\$2.89
					2008	\$4.05
					2005	(\$3.20)



LANE COUNTY

Fund Revenue Distribution For Period

District	Fund	Account	Description	Year	Period Revenue					
SOUTHE	SOUTHERN LANE COUNTY FIRE PROTECTION DIS									
	60-6064		UNTY FIRE PROTECTION DISTRICT							
		60-6064-27101	Revenue	2002	\$1.06					
				2001	\$0.98					
				1996	\$0.14					
				1995	\$0.04					
				1987	\$3.26					
				1986	\$3.89					
				1985	\$4.69					
				1984	\$4.86					
				1983	\$0.66					
		60-6064-27102	Interest Revenue	2002	\$1.29					
				2001	\$1.26					
				1987	\$9.01					
				1986	\$10.98					
				1985	\$15.14					
				1984	\$15.39					
				1983	\$1.86					
				Fund Total:	\$74.51					
				District Total:	\$74.51					
				Totals by Year: 2002	\$2.35					
				2001	\$2.24					
				1996	\$0.14					
				1995	\$0.04					
				1987	\$12.27					
				1986	\$14.87					
				1985	\$19.83					
				1984	\$20.25					
				1983	\$2.52					



District	Fund	Account	Description	Year	Period Revenue
SWISSH	IOME DE	ADWOOD RURAL FIRE PROTECTION			
	60-6068	SWISSHOME DEADWOOD RFPD			
		60-6068-27101	Revenue	2019	\$74.38
				2018	\$21.26
				2017	\$15.13
				2016	\$7.66
				2015	\$4.05
				2014	\$2.49
				2013	\$0.20
				2012	\$0.15
				2011	\$0.18
				2010	\$0.15
				2009	\$0.05
				2008	\$0.06
				2005	(\$0.06)
				2002	\$0.10
				2001	\$0.10
				1996	\$0.01
				1987	\$0.34
				1986	\$0.34
				1985	\$0.39
				1984	\$0.40
				1983	\$0.05
		60-6068-27102	Interest Revenue	2019	\$3.09
				2018	\$2.61
				2017	\$3.12
				2016	\$2.29
				2015	\$1.72
				2014	\$1.34
				2013	\$0.08
				2012	\$0.08
				2011	\$0.10
				2010	\$0.09
				2009	\$0.03
				2008	\$0.04
				2005	(\$0.05)
				2002	\$0.13
				2001	\$0.13
				1987	\$0.94
				1986	\$0.97
				1985	\$1.43
				1984	\$1.46
				1983	\$0.17
				Fund Total:	\$147.20

Run: 10/1/2020 11:01:39 AM



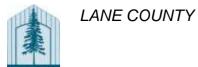
Fund Revenue Distribution For Period

From 09-01-2020 To 09-30-2020

District Total: \$147.20 Totals by Year: 2019 \$77.47 2018 \$23.87 2017 \$18.25 2016 \$9.95 2015 \$5.77 2014 \$3.83 2013 \$0.28 2012 \$0.23 2011 \$0.28 2010 \$0.24 2009 \$0.08 2009 \$0.08 2009 \$0.08 2009 \$0.08 2009 \$0.08 2000 \$0.24 2001 \$0.23 2001 \$0.23 1986 \$0.01 1987 \$1.28 1986 \$1.31 1986 \$1.31 1986 \$1.31	District	Fund	Account	Description	Year	Period Revenue
2018 \$23.87 2017 \$18.25 2016 \$9.95 2015 \$5.77 2014 \$3.83 2013 \$0.28 2012 \$0.23 2011 \$0.28 2010 \$0.24 2009 \$0.08 2008 \$0.10 2005 (\$0.11) 2002 \$0.23 2011 \$0.23 2011 \$0.28 2011 \$0				District 1	Total:	\$147.20
2017 \$18.25 2016 \$9.95 2015 \$5.77 2014 \$3.83 2013 \$0.28 2012 \$0.23 2011 \$0.28 2010 \$0.24 2009 \$0.08 2008 \$0.10 2005 (\$0.11) 2002 \$0.23 2001 \$0.23 1996 \$0.01 1987 \$1.28 1986 \$1.31				Totals by Year:	2019	\$77.47
2016 \$9.95 2015 \$5.77 2014 \$3.83 2013 \$0.28 2012 \$0.23 2011 \$0.28 2010 \$0.24 2009 \$0.08 2008 \$0.10 2005 (\$0.11) 2002 \$0.23 2001 \$0.23 1996 \$0.01 1987 \$1.28 1986 \$1.31					2018	\$23.87
2015 \$5.77 2014 \$3.83 2013 \$0.28 2012 \$0.23 2011 \$0.28 2010 \$0.24 2009 \$0.08 2008 \$0.10 2005 (\$0.11) 2002 \$0.23 2001 \$0.23 1996 \$0.01 1987 \$1.28 1986 \$1.31					2017	\$18.25
2014 \$3.83 2013 \$0.28 2012 \$0.23 2011 \$0.28 2010 \$0.24 2009 \$0.08 2008 \$0.10 2005 (\$0.11) 2002 \$0.23 2001 \$0.23 1996 \$0.01 1987 \$1.28 1986 \$1.31					2016	\$9.95
2013 \$0.28 2012 \$0.23 2011 \$0.28 2010 \$0.24 2009 \$0.08 2008 \$0.10 2005 (\$0.11) 2002 \$0.23 2001 \$0.23 1996 \$0.01 1987 \$1.28					2015	\$5.77
2012 \$0.23 2011 \$0.28 2010 \$0.24 2009 \$0.08 2008 \$0.10 2005 (\$0.11) 2002 \$0.23 2001 \$0.23 1996 \$0.01 1987 \$1.28 1986 \$1.31					2014	\$3.83
2011 \$0.28 2010 \$0.24 2009 \$0.08 2008 \$0.10 2005 (\$0.11) 2002 \$0.23 2001 \$0.23 1996 \$0.01 1987 \$1.28 1986 \$1.31					2013	\$0.28
2010 \$0.24 2009 \$0.08 2008 \$0.10 2005 (\$0.11) 2002 \$0.23 2001 \$0.23 1996 \$0.01 1987 \$1.28 1986 \$1.31					2012	\$0.23
2009 \$0.08 2008 \$0.10 2005 (\$0.11) 2002 \$0.23 2001 \$0.23 1996 \$0.01 1987 \$1.28 1986 \$1.31					2011	\$0.28
2008 \$0.10 2005 (\$0.11) 2002 \$0.23 2001 \$0.23 1996 \$0.01 1987 \$1.28 1986 \$1.31					2010	\$0.24
2005 (\$0.11) 2002 \$0.23 2001 \$0.23 1996 \$0.01 1987 \$1.28 1986 \$1.31					2009	\$0.08
2002 \$0.23 2001 \$0.23 1996 \$0.01 1987 \$1.28 1986 \$1.31					2008	\$0.10
2001 \$0.23 1996 \$0.01 1987 \$1.28 1986 \$1.31					2005	(\$0.11)
1996 \$0.01 1987 \$1.28 1986 \$1.31					2002	\$0.23
1987 \$1.28 1986 \$1.31					2001	\$0.23
1986 \$1.31					1996	\$0.01
					1987	\$1.28
1985 \$1.82					1986	\$1.31
					1985	\$1.82

\$1.86 \$0.22

1984



Fund Revenue Distribution For Period

District Fund Ad	ccount	Description	Year	Period Revenue
UPPER MCKENZIE I	RURAL FIRE PROTECTION DIS			
60-6075	UPPER MCKENZIE RFPD			
60)-6075-27101	Revenue	2019	\$231.66
			2018	\$84.73
			2017	\$61.09
			2016	\$31.04
			2015	\$16.45
			2014	\$10.29
			2013	\$0.83
			2012	\$0.42
			2011	\$0.50
			2010	\$0.33
			2009	\$0.11
			2008	\$0.15
			2005	(\$0.12)
			2002	\$0.21
			2001	\$0.20
			1996	\$0.03
			1995	\$0.01
			1987	\$0.29
			1986	\$0.62
			1985	\$0.37
			1984	\$0.35
			1983	\$0.04
60)-6075-27102	Interest Revenue	2019	\$9.68
			2018	\$10.31
			2017	\$12.60
			2016	\$9.28
			2015	\$6.97
			2014	\$5.49
			2013	\$0.39
			2012	\$0.23
			2011	\$0.29
			2010	\$0.23
			2009	\$0.08
			2008	\$0.12
			2005	(\$0.11)
			2002	\$0.25
			2001	\$0.25
			1987	\$0.82
			1986	\$1.76
			1985	\$2.59
			1984	\$2.60
			1983	\$0.31
			Fund Total:	\$503.74



Run: 10/1/2020 11:01:39 AM

Fund Revenue Distribution For Period

From 09-01-2020 To 09-30-2020

CHEDON					
District	Fund	Account	Description	Year	r Period Revenue
				District Total	s503.74
				Totals by Year: 2019	9 \$241.34
				2018	8 \$95.04
				2017	7 \$73.69
				2016	6 \$40.32
				2015	5 \$23.42
				2014	4 \$15.78
				2013	3 \$1.22
				2012	2 \$0.65
				2011	1 \$0.79
				2010	0 \$0.56
				2009	9 \$0.19
				2008	8 \$0.27
				2005	5 (\$0.23)
				2002	2 \$0.46
				2001	1 \$0.45
				1996	6 \$0.03
				1995	5 \$0.01
				1987	7 \$1.11
				1986	
				1985	5 \$2.96
				1	

\$2.95

\$0.35

1984





District	Fund	Account	Description	Year	Period Revenue
WILLAKE	NZIE R	URAL FIRE PROTECTION DIST			
	60-6080	WILLAKENZIE RFPD			
		60-6080-27101	Revenue	2019	\$560.54
				2018	\$205.90
				2017	\$144.99
				2016	\$73.29
				2015	\$39.04
				2014	\$24.54
				2013	\$2.10
				2012	\$1.52
				2011	\$1.81
				2010	\$1.45
				2009	\$0.51
				2008	\$0.68
				2005	(\$0.53)
				2002	\$0.93
				2001	\$0.88
				1996	\$0.12
				1995	\$0.03
				1987	\$2.60
				1986	\$2.81
				1985	\$2.00
				1984	\$1.73
				1983	\$0.20
		60-6080-27102	Interest Revenue	2019	\$23.38
		00 0000 27 102	interest revende	2018	\$25.09
				2017	\$29.86
				2016	\$21.93
				2015	\$16.52
				2014	\$13.10
				2013	\$0.97
				2012	\$0.80
				2012	\$1.09
				2010	\$0.97
				2009	\$0.38
				2008	\$0.55
				2005	(\$0.51)
				2002	\$1.15
				2002	\$1.14
				1987	\$7.14 \$7.18
				1986	\$7.16 \$7.95
				1985	\$7.95 \$14.06
				1984	\$14.00 \$14.02
				1983	\$14.02 \$1.64
		60-6080-27103	Refund Interest Revenue	2020	\$1.64 \$0.00
		60-6080-27103	In Lieu Of	2020	\$0.00 \$37.92
		00-0000-21203	III LIEU OI	_	φ31.9Z
				Fund Total:	\$1,286.33



Run: 10/1/2020 11:01:39 AM

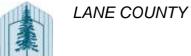
Fund Revenue Distribution For Period

From 09-01-2020 To 09-30-2020

CHARLICH					
District	Fund	Account	Description	Year	Period Revenue
				District Total:	\$1,286.33
				Totals by Year: 2020	\$37.92
				2019	\$583.92
				2018	\$230.99
				2017	\$174.85
				2016	\$95.22
				2015	\$55.56
				2014	\$37.64
				2013	\$3.07
				2012	\$2.32
				2011	\$2.90
				2010	\$2.42
				2009	\$0.89
				2008	\$1.23
				2005	(\$1.04)
				2002	\$2.08
				2001	\$2.02
				1996	\$0.12
				1995	\$0.03
				1987	\$9.78
				1986	\$10.76
				1985	\$16.06

\$15.75

\$1.84



District Fund Account	Description	Year	Period Revenue
ZUMWALT RURAL FIRE PROTECTION DISTRICT			
60-6084 ZUMWALT RFPD			
60-6084-27101	Revenue	2019	\$307.20
		2018	\$115.63
		2017	\$80.84
		2016	\$42.01
		2015	\$21.29
		2014	\$12.87
		2013	\$1.03
		2012	\$0.72
		2011	\$0.87
		2010	\$0.69
		2009	\$0.24
		2008	\$0.33
		2005	(\$0.27
		2002	\$0.5
		2001	\$0.47
		1996	\$0.05
		1995	\$0.02
		1987	\$1.25
		1986	\$1.58
		1985	\$1.97
		1984	\$2.16
		1983	\$0.33
60-6084-27102	Interest Revenue	2019	\$12.83
		2018	\$14.09
		2017	\$16.66
		2016	\$12.59
		2015	\$9.0
		2014	\$6.89
		2013	\$0.49
		2012	\$0.39
		2011	\$0.53
		2010	\$0.45
		2009	\$0.19
		2008	\$0.27
		2005	(\$0.26
		2002	\$0.62
		2001	\$0.6
		1987	\$3.45
		1986	\$4.47
		1985	\$6.92
		1984	\$7.09
		1983	\$0.87
		Fund Total:	\$689.95

Run: 10/1/2020 11:01:39 AM



Fund Revenue Distribution For Period

From 09-01-2020 To 09-30-2020

CHARLICH					
District	Fund	Account	Description	Year	r Period Revenu
				District Total	sl: \$689.9
				Totals by Year: 2019	9 \$320.0
				2018	8 \$129.7
				2017	7 \$97.5
				2016	6 \$54.6
				2015	5 \$30.3
				2014	4 \$19.7
				2013	3 \$1.5
				2012	2 \$1.1
				2011	1 \$1.4
				2010	0 \$1.1
				2009	9 \$0.4
				2008	8 \$0.6
				2005	5 (\$0.5
				2002	2 \$1.1
				2001	1 \$1.0
				1996	6 \$0.0
				1995	5 \$0.0
				1987	7 \$4.7
				1986	6 \$6.0
				1985	5 \$8.8

\$9.25

\$1.20

1984



Fund Revenue Distribution For Period From 09-01-2020 To 09-30-2020

District Fund Year **Period Revenue** Account Description **FERN RIDGE LIBRARY DISTRICT** 69-6925 FERN RIDGE LIBRARY DISTRICT 69-6925-27101 Revenue 2019 \$668.97 2018 \$244.03 2017 \$172.19 2016 \$74.05 2015 \$38.31 2014 \$23.44 2013 \$1.84 2012 \$1.34 2011 \$1.66 2010 \$1.34 2009 \$0.47 2008 \$0.62 2005 (\$0.44)2002 \$0.69 2001 \$0.65 1996 \$0.06 1995 \$0.01 69-6925-27102 Interest Revenue 2019 \$27.94 2018 \$29.69 2017 \$35.53 2016 \$22.13 2015 \$16.21 2014 \$12.51 2013 \$0.84 2012 \$0.71 2011 \$0.99 2010 \$0.89 2009 \$0.34 2008 \$0.51 2005 (\$0.43)2002 \$0.84 2001 \$0.83 1985 \$5.15 1984 \$5.18 1983 \$0.61

69-6925-27103

69-6925-27203

Refund Interest Revenue

In Lieu Of

\$0.00

\$391.58

\$1,781.28

2020

2020

Fund Total:

Run: 10/1/2020 11:01:39 AM



Fund Revenue Distribution For Period

From 09-01-2020 To 09-30-2020

District Total: \$1,781.28 Totals by Year: 2020 \$391.58 2019 \$696.91 2018 \$273.72 2017 \$207.72 2016 \$96.18 2015 \$54.52 2014 \$35.95 2013 \$2.68 2012 \$2.05 2011 \$2.65 2010 \$2.23 2009 \$0.81 2008 \$1.13 2005 (\$0.87) 2001 \$1.48 1996 \$0.06 1995 \$0.01 1985 \$5.15	District	Fund	Account	Description	Year	Period Revenue
2019 \$696.91 2018 \$273.72 2017 \$207.72 2016 \$96.18 2015 \$54.52 2014 \$35.95 2013 \$2.68 2012 \$2.05 2011 \$2.65 2010 \$2.23 2009 \$0.81 2008 \$1.13 2005 (\$0.87) 2002 \$1.53 2001 \$1.48 1996 \$0.06 1995 \$0.01					District Total:	\$1,781.28
2018 \$273.72 2017 \$207.72 2016 \$96.18 2015 \$54.52 2014 \$35.95 2013 \$2.68 2012 \$2.05 2011 \$2.65 2010 \$2.23 2009 \$0.81 2008 \$1.13 2005 (\$0.87) 2002 \$1.53 2001 \$1.48 1996 \$0.06 1995 \$0.01				Totals by	y Year: 2020	\$391.58
2017 \$207.72 2016 \$96.18 2015 \$54.52 2014 \$35.95 2013 \$2.68 2012 \$2.05 2011 \$2.65 2010 \$2.23 2009 \$0.81 2008 \$1.13 2005 (\$0.87) 2002 \$1.53 2001 \$1.48 1996 \$0.06 1995 \$0.01					2019	\$696.91
2016 \$96.18 2015 \$54.52 2014 \$35.95 2013 \$2.68 2012 \$2.05 2011 \$2.65 2010 \$2.23 2009 \$0.81 2008 \$1.13 2005 (\$0.87) 2002 \$1.53 2001 \$1.48 1996 \$0.06 1995 \$0.01					2018	\$273.72
2015 \$54.52 2014 \$35.95 2013 \$2.68 2012 \$2.05 2011 \$2.65 2010 \$2.23 2009 \$0.81 2008 \$1.13 2008 \$1.13 2005 (\$0.87) 2002 \$1.53 2001 \$1.48 1996 \$0.06 1995 \$0.01					2017	\$207.72
2014 \$35.95 2013 \$2.68 2012 \$2.05 2011 \$2.65 2010 \$2.23 2009 \$0.81 2008 \$1.13 2005 (\$0.87) 2002 \$1.53 2001 \$1.48 1996 \$0.06 1995 \$0.01					2016	\$96.18
2013 \$2.68 2012 \$2.05 2011 \$2.65 2010 \$2.23 2009 \$0.81 2008 \$1.13 2005 (\$0.87) 2002 \$1.53 2001 \$1.48 1996 \$0.06					2015	\$54.52
2012 \$2.05 2011 \$2.65 2010 \$2.23 2009 \$0.81 2008 \$1.13 2005 (\$0.87) 2002 \$1.53 2001 \$1.48 1996 \$0.06 1995 \$0.01					2014	\$35.95
2011 \$2.65 2010 \$2.23 2009 \$0.81 2008 \$1.13 2005 (\$0.87) 2002 \$1.53 2001 \$1.48 1996 \$0.06 1995 \$0.01					2013	\$2.68
2010 \$2.23 2009 \$0.81 2008 \$1.13 2005 (\$0.87) 2002 \$1.53 2001 \$1.48 1996 \$0.06 1995 \$0.01					2012	\$2.05
2010 \$2.23 2009 \$0.81 2008 \$1.13 2005 (\$0.87) 2002 \$1.53 2001 \$1.48 1996 \$0.06 1995 \$0.01					2011	\$2.65
2009 \$0.81 2008 \$1.13 2005 (\$0.87) 2002 \$1.53 2001 \$1.48 1996 \$0.06 1995 \$0.01					2010	
2005 (\$0.87) 2002 \$1.53 2001 \$1.48 1996 \$0.06 1995 \$0.01					2009	
2005 (\$0.87) 2002 \$1.53 2001 \$1.48 1996 \$0.06 1995 \$0.01					2008	\$1.13
2002 \$1.53 2001 \$1.48 1996 \$0.06 1995 \$0.01					2005	
1996 \$0.06 1995 \$0.01					2002	
1995 \$0.01					2001	\$1.48
1995 \$0.01					1996	\$0.06
					1995	
					1985	\$5.15

\$5.18

\$0.61



Fund Revenue Distribution For Period

District	Fund	Account	Description		Year	Period Revenue
LANE LI	BRARY [DISTRICT				-
	69-6950	LANE LIBRARY DISTRICT				
		69-6950-27101	Revenue		2019	\$416.93
					2018	\$152.06
					2017	\$105.36
					2016	\$52.98
					2015	\$27.86
					2014	\$17.15
					2013	\$1.40
					2012	\$1.02
					2011	\$1.18
					2010	\$0.94
					2009	\$0.31
					2008	\$0.44
					2005	(\$0.30)
		69-6950-27102	Interest Revenue		2019	\$17.38
					2018	\$18.50
					2017	\$21.74
					2016	\$15.81
					2015	\$11.77
					2014	\$9.16
					2013	\$0.66
					2012	\$0.54
					2011	\$0.71
					2010	\$0.63
					2009	\$0.24
					2008	\$0.33
					2005	(\$0.29)
		69-6950-27203	In Lieu Of		2020	\$232.39
				Fund	Total:	\$1,106.90
				District	Total:	\$1,106.90
				Totals by Year:	2020	\$232.39
					2019	\$434.31
					2018	\$170.56
					2017	\$127.10
					2016	\$68.79
					2015	\$39.63
					2014	\$26.31
					2013	\$2.06
					2012	\$1.56
					2011	\$1.89
					2010	\$1.57
					2009	\$0.55
					2008	\$0.77
					2005	(\$0.59)
					_000	(ψο.σσ)



District	Fund	Account	Description	Year	Period Revenue
SIUSLAW	V PUBLI	C LIBRARY DISTRICT			
	69-6975	S SIUSLAW PUBLIC LIBRARY DISTRI	ICT		
		69-6975-27101	Revenue	2019	\$964.47
				2018	\$351.11
				2017	\$247.02
				2016	\$124.69
				2015	\$66.15
				2014	\$41.21
				2013	\$3.38
				2012	\$2.45
				2011	\$2.95
				2010	\$2.36
				2009	\$0.82
				2008	\$1.26
				2005	(\$0.93)
				2002	\$1.71
				2001	\$1.59
				1996	\$0.19
				1995	\$0.05
				1987	\$1.74
				1986	\$1.91
				1985	\$2.21
		69-6975-27102	Interest Revenue	2019	\$40.27
				2018	\$42.72
				2017	\$50.88
				2016	\$37.24
				2015	\$27.97
				2014	\$22.03
				2013	\$1.58
				2012	\$1.29
				2011	\$1.78
				2010	\$1.57
				2009	\$0.61
				2008	\$1.02
				2005	(\$0.90)
				2002	\$2.09
				2001	\$2.06
				1987	\$4.81
				1986	\$5.40
				1985	\$21.40
				1984	\$20.28
				1983	\$2.38
		69-6975-27103	Refund Interest Revenue	2020	\$0.00
		69-6975-27203	In Lieu Of	2020	\$232.76
				Fund Total:	\$2,335.58



Run: 10/1/2020 11:01:39 AM

Fund Revenue Distribution For Period

From 09-01-2020 To 09-30-2020

CREDON			From 09-01-2020 10 09-30-	-2020		
District	Fund	Account	Description	Ye	ear	Period Revenue
				District Tot	otal:	\$2,335.58
				Totals by Year: 20	020	\$232.76
				20	019	\$1,004.74
				20	018	\$393.83
				20	017	\$297.90
				20	016	\$161.93
				20	015	\$94.12
				20	014	\$63.24
				20	013	\$4.96
				20	012	\$3.74
				20	011	\$4.73
				20	010	\$3.93
				20	009	\$1.43
				20	800	\$2.28
				200	005	(\$1.83)
				20	002	\$3.80
				20	001	\$3.65
				199	996	\$0.19
				199	995	\$0.05
				198	987	\$6.55
				198	986	\$7.31
				198	985	\$23.61

\$20.28

\$2.38





Fund Revenue Distribution For Period

District Fur	nd Account	Description	Year	Period Revenue
RIVER ROAD	PARK & RECREATION DISTRI	ст		
70-	7010 RIVER ROAD PARK & R	ECREATION DISTRICT		
	70-7010-27101	Revenue	2019	\$1,869.67
			2018	\$691.02
			2017	\$484.25
			2016	\$245.99
			2015	\$130.54
			2014	\$88.50
			2013	\$7.34
			2012	\$5.28
			2011	\$6.27
			2010	\$4.97
			2009	\$1.72
			2008	\$2.11
			2005	(\$1.68)
			2002	\$3.30
			2001	\$3.08
			1996	\$0.48
			1995	\$0.11
			1987	\$9.75
			1986	\$9.88
			1985	\$10.91
			1984	\$10.17
			1983	\$1.19
	70-7010-27102	Interest Revenue	2019	\$78.03
			2018	\$84.11
			2017	\$99.81
			2016	\$73.49
			2015	\$55.19
			2014	\$47.30
			2013	\$3.40
			2012	\$2.77
			2011	\$3.74
			2010	\$3.31
			2009	\$1.27
			2008	\$1.72
			2005	(\$1.63)
			2002	\$4.05
			2001	\$4.00
			1987	\$26.95
			1986	\$27.94
			1985	\$49.29
			1984	\$49.29
			1983	\$5.79
	70-7010-27103	Refund Interest Revenue	2020	\$0.00
	70-7010-27203	In Lieu Of	2020	\$374.36
			Fund Total:	\$4,579.03



Run: 10/1/2020 11:01:39 AM

Fund Revenue Distribution For Period

From 09-01-2020 To 09-30-2020

ORIGON			F10111 09-01-2020 10 09-30-2	2020		
District	Fund	Account	Description	Ye	'ear	Period Revenue
				District To	otal:	\$4,579.03
				Totals by Year: 20	020	\$374.36
					019	\$1,947.70
				20	018	\$775.13
				20	017	\$584.06
				20	016	\$319.48
				20	015	\$185.73
				20	014	\$135.80
				20	013	\$10.74
				20	012	\$8.05
				20	011	\$10.01
				20	010	\$8.28
				20	009	\$2.99
				20	800	\$3.83
				20	005	(\$3.31)
				20	002	\$7.35
				20	001	\$7.08
				19	996	\$0.48
				19	995	\$0.11
				19	987	\$36.70
				19	986	\$37.82
				19	985	\$60.20

\$59.46

\$6.98





District	Fund	Account	Description	Year	Period Revenue
WILLAN	IALANE	PARK & RECREATION DISTRICT			
	70-7020	0 WILLAMALANE PARK & RECREAT	ION DISTRICT		
		70-7020-27101	Revenue	2019	\$11,026.86
				2018	\$4,085.28
				2017	\$2,888.91
				2016	\$1,474.83
				2015	\$778.46
				2014	\$504.27
				2013	\$41.64
				2012	\$24.97
				2011	\$29.54
				2010	\$23.19
				2009	\$8.23
				2008	\$11.61
				2005	(\$9.28)
				2002	\$17.71
				2001	\$16.21
				1996	\$1.93
				1995	\$0.53
				1987	\$53.30
				1986	\$42.93
				1985	\$47.41
				1984	\$44.33
				1983	\$5.18
		70-7020-27102	Interest Revenue	2019	\$460.11
				2018	\$497.19
				2017	\$595.54
				2016	\$440.61
				2015	\$329.15
				2014	\$269.52
				2013	\$19.37
				2012	\$13.14
				2011	\$17.73
				2010	\$15.45
				2009	\$6.06
				2008	\$9.45
				2005	(\$8.97)
				2002	\$21.72
				2001	\$21.03
				1987	\$147.25
				1986	\$121.34
				1985	\$210.60
				1984	\$210.66
		70 7000 07400	Defend laterant D	1983	\$24.74
		70-7020-27103	Refund Interest Revenue	2020	\$0.00
		70-7020-27203	In Lieu Of	2020	\$7,509.15
				Fund Total:	\$32,048.88



Run: 10/1/2020 11:01:39 AM

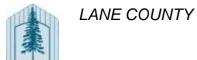
Fund Revenue Distribution For Period

From 09-01-2020 To 09-30-2020

CHEDON					
District	Fund	Account	Description	Year	Period Revenue
				District Total:	\$32,048.88
				Totals by Year: 2020	\$7,509.15
				2019	\$11,486.97
				2018	\$4,582.47
				2017	\$3,484.45
				2016	\$1,915.44
				2015	\$1,107.61
				2014	\$773.79
				2013	\$61.01
				2012	\$38.11
				2011	\$47.27
				2010	\$38.64
				2009	\$14.29
				2008	\$21.06
				2005	(\$18.25
				2002	\$39.43
				2001	\$37.24
				1996	\$1.93
				1995	\$0.53
				1987	\$200.55
				1986	\$164.27
				1985	\$258.01

\$254.99

\$29.92



Fund Revenue Distribution For Period

District Fund Account	Description	Year	Period Revenue
ALSEA SCHOOL DISTRICT 7J			
45-4114 ALSEA SCHOOL DISTRICT 7J			
45-4114-27101	Revenue	2019	\$9.42
		2018	\$3.45
		2017	\$2.42
		2016	\$1.24
		2015	\$0.66
		2014	\$0.40
		2013	\$0.04
		2012	\$0.03
		2011	\$0.03
		2010	\$0.02
		2009	\$0.01
		2008	\$0.01
		2005	(\$0.01)
		2002	\$0.02
		2001	\$0.02
		1987	\$0.21
		1986	\$0.19
		1985	\$0.21
		1983	\$0.02
45-4114-27102	Interest Revenue	2019	\$0.59
		2018	\$0.62
		2017	\$0.72
		2016	\$0.48
		2015	\$0.34
		2014	\$0.27
		2013	\$0.03
		2012	\$0.02
		2011	\$0.02
		2010	\$0.02
		2009	\$0.01
		2005	(\$0.02)
		2002	\$0.04
		2001	\$0.04
		1987	\$0.84
		1986	\$0.80
		1985	\$0.39
		1984	\$0.27
		1983	\$0.04
		Fund Total:	\$23.91

Run: 10/1/2020 11:01:39 AM



Fund Revenue Distribution For Period

From 09-01-2020 To 09-30-2020

District	Fund	Account	Description	Year	Period Revenue
			District 1	Total:	\$23.91
			Totals by Year:	2019	\$10.01
				2018	\$4.07
				2017	\$3.14
				2016	\$1.72
				2015	\$1.00
				2014	\$0.67
				2013	\$0.07
				2012	\$0.05
				2011	\$0.05
				2010	\$0.04
				2009	\$0.02
				2008	\$0.01
				2005	(\$0.03)
				2002	\$0.06
				2001	\$0.06
				1987	\$1.05
				1986	\$0.99
				1985	\$0.60
				1984	\$0.27

\$0.06



LANE COUNTY

District Fund	Account	Description	Year	Period Revenue
BETHEL SCHOO	DL DISTRICT 52			
45-405	2 BETHEL SCHOOL DISTRICT 52			
	45-4052-27101	Revenue	2019	\$15,791.19
			2018	\$5,760.95
			2017	\$3,981.20
			2016	\$1,956.31
			2015	\$1,384.68
			2014	\$851.04
			2013	\$68.13
			2012	\$50.01
			2011	\$59.28
			2010	\$47.55
			2009	\$19.06
			2008	\$26.01
			2005	(\$18.35)
			2002	\$35.41
			2001	\$32.11
			1996	\$3.68
			1995	\$0.91
			1987	\$149.00
			1986	\$152.14
			1985	\$169.30
			1984	\$164.28
			1983	\$19.02
	45-4052-27102	Interest Revenue	2019	\$1,038.12
	10 1002 27 102	mereet revenue	2018	\$1,076.43
			2017	\$1,177.46
			2016	\$792.95
			2015	\$755.90
			2014	\$585.87
			2013	\$49.93
			2012	\$41.51
			2012	\$56.04
			2010	\$49.93
			2009	\$22.13
			2008	\$32.20
			2005	(\$27.73
			2002	\$68.46
			2002	\$65.62
			1987	\$598.20
			1986	\$625.13
			1985	\$723.72
				\$723.72 \$727.23
			1984	
	4F 40F2 27402	Refund Interest Revenue	1983	\$85.32
	45-4052-27103		2020	\$0.00
	45-4052-27203	In Lieu Of	2020	\$754.62
47-452	1 BETHEL SCHOOL DISTRICT 52 BC	DND	Fund Total:	\$40,001.95
41-432	47-4521-27101	Revenue	2019	\$4,932.78
	71 7021 21 101	Novelluc	2018	\$1,782.91
			2017	\$1,762.91 \$1,272.07
			2016	\$632.08





Fund Revenue Distribution For Period

District F	und	Account	Description	Year	Period Revenue
		47-4521-27102	Interest Revenue	2019	\$324.27
				2018	\$333.14
				2017	\$376.23
				2016	\$256.21
		47-4521-27103	Refund Interest Revenue	2020	\$0.00
		47-4521-27203	In Lieu Of	2020	\$232.43
				Fund Total:	\$10,142.12
				District Total:	\$50,144.07
				Totals by Year: 2020	\$987.05
				2019	\$22,086.36
				2018	\$8,953.43
				2017	\$6,806.96
				2016	\$3,637.55
				2015	\$2,140.58
				2014	\$1,436.91
				2013	\$118.06
				2012	\$91.52
				2011	\$115.32
				2010	\$97.48
				2009	\$41.19
				2008	\$58.21
				2005	(\$46.08
				2002	\$103.87
				2001	\$97.73
				1996	\$3.68
				1995	\$0.91
				1987	\$747.20
				1986	\$777.27
				1985	\$893.02
				1984	\$891.51
				1983	\$104.34



District Fund Account	Description	Year	Period Revenue
BLACHLY SCHOOL DISTRICT 90			
45-4090 BLACHLY SCHOOL DISTRICT			
45-4090-27101	Revenue	2019	\$298.13
		2018	\$107.13
		2017	\$75.52
		2016	\$38.18
		2015	\$20.39
		2014	\$12.46
		2013	\$0.97
		2012	\$0.72
		2011	\$0.85
		2010	\$0.71
		2009	\$0.25
		2008	\$0.33
		2005	(\$0.26
		2002	\$0.46
		2001	\$0.45
		1996	\$0.05
		1995	\$0.01
		1987	\$6.12
		1986	\$6.59
		1985	\$4.22
		1984	\$4.20
		1983	\$0.62
45-4090-27102	Interest Revenue	2019	\$19.62
		2018	\$19.99
		2017	\$22.35
		2016	\$15.47
		2015	\$11.13
		2014	\$8.60
		2013	\$0.71
		2012	\$0.62
		2011	\$0.82
		2010	\$0.76
		2009	\$0.29
		2008	\$0.43
		2005	(\$0.39
		2002	\$0.90
		2001	\$0.91
		1987	\$24.58
		1986	\$27.08
		1985	\$10.28
		1984	\$10.39
		1983	\$1.30
		Fund Total:	\$753.94



Run: 10/1/2020 11:01:39 AM

Fund Revenue Distribution For Period

From 09-01-2020 To 09-30-2020

CHEDICAL	2				
District	Fund	Account	Description	Year	r Period Revenue
				District Total	l: \$753.94
				Totals by Year: 2019	9 \$317.75
				2018	3 \$127.12
				2017	7 \$97.87
				2016	\$53.65
				2015	5 \$31.52
				2014	\$21.06
				2013	\$1.68
				2012	2 \$1.34
				2011	1 \$1.67
				2010	\$1.47
				2009	9 \$0.54
				2008	\$0.76
				2005	5 (\$0.65
				2002	2 \$1.36
				2001	1 \$1.36
				1996	\$0.05
				1995	\$0.01
				1987	7 \$30.70
				1986	\$33.67
				1985	5 \$14.50

\$14.59

\$1.92

1984



District	Fund	Account	Description	Year	Period Revenue
CRESW	ELL SCH	HOOL DISTRICT 40			
	45-4040	CRESWELL SCHOOL DISTRICT 40			
		45-4040-27101	Revenue	2019	\$4,774.61
				2018	\$1,803.71
				2017	\$1,265.48
				2016	\$709.22
				2015	\$375.37
				2014	\$236.89
				2013	\$19.14
				2012	\$13.96
				2011	\$16.71
				2010	\$13.22
				2009	\$4.58
				2008	\$6.40
				2005	(\$3.69)
				2002	\$6.99
				2001	\$6.51
				1996	\$0.49
				1995	\$0.13
				1987	\$40.82
				1986	\$41.39
				1985	\$47.09
				1984	\$44.56
				1983	\$5.08
		45-4040-27102	Interest Revenue	2019	\$313.88
				2018	\$337.01
				2017	\$374.27
				2016	\$287.47
				2015	\$204.95
				2014	\$163.07
				2013	\$14.02
				2012	\$11.56
				2011	\$15.80
				2010	\$13.87
				2009	\$5.31
				2008	\$7.92
				2005	(\$5.57)
				2002	\$13.51
				2001	\$13.29
				1987	\$163.90
				1986	\$170.07
				1985	\$103.46
				1984	\$103.11
		45 40 40 07400	Defend let med D	1983	\$12.07
		45-4040-27103	Refund Interest Revenue	2020	\$0.00
		45-4040-27203	In Lieu Of	2020	\$2,669.17
				Fund Total:	\$14,420.80



Run: 10/1/2020 11:01:39 AM

Fund Revenue Distribution For Period

From 09-01-2020 To 09-30-2020

CREDON			From 09-01-2020 10 09-30-	-2020	
District	Fund	Account	Description	Year	Period Revenue
				District Total:	\$14,420.80
				Totals by Year: 2020	\$2,669.17
				2019	\$5,088.49
				2018	\$2,140.72
				2017	\$1,639.75
				2016	\$996.69
				2015	\$580.32
				2014	\$399.96
				2013	\$33.16
				2012	\$25.52
				2011	\$32.51
				2010	\$27.09
				2009	\$9.89
				2008	\$14.32
				2005	(\$9.26)
				2002	\$20.50
				2001	\$19.80
				1996	\$0.49
				1995	\$0.13
				1987	\$204.72
				1986	\$211.46
				1985	\$150.55

\$147.67

\$17.15



District	Fund	Account	Description	Year	Period Revenue
CROW-	APPLEG	ATE-LORANE SCHOOL DISTRICT 6	6		
	45-4066	6 CROW-APPLEGATE-LORANE S	CHOOL DISTRICT 66		
		45-4066-27101	Revenue	2019	\$1,668.26
				2018	\$607.62
				2017	\$410.26
				2016	\$176.36
				2015	\$90.38
				2014	\$54.76
				2013	\$4.42
				2012	\$3.18
				2011	\$4.16
				2010	\$3.40
				2009	\$1.23
				2008	\$1.73
				2005	(\$1.20)
				2002	\$2.71
				2001	\$2.60
				1996	\$0.26
				1995	\$0.06
				1987	\$22.45
				1986	\$20.03
				1985	\$24.21
				1984	\$25.56
				1983	\$1.41
		45-4066-27102	Interest Revenue	2019	\$109.70
				2018	\$113.53
				2017	\$121.34
				2016	\$71.45
				2015	\$49.35
				2014	\$37.69
				2013	\$3.22
				2012	\$2.62
				2011	\$3.94
				2010	\$3.56
				2009	\$1.43
				2008	\$2.20
				2005	(\$1.81)
				2002	\$5.23
				2001	\$5.30
				1987	\$90.14
				1986	\$82.30
				1985	\$57.97
				1984	\$59.37
				1983	\$6.05
		45-4066-27103	Refund Interest Revenue	2020	\$0.00
				Fund Total:	\$3,948.43



Run: 10/1/2020 11:01:39 AM

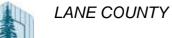
Fund Revenue Distribution For Period

From 09-01-2020 To 09-30-2020

CHEDON						
District	Fund	Account	Description	Ye	ear	Period Revenue
				District Tot	otal:	\$3,948.43
				Totals by Year: 20	020	\$0.00
				20	019	\$1,777.96
				20	018	\$721.15
				20)17	\$531.60
				20	016	\$247.81
				20	015	\$139.73
				20	014	\$92.45
				20	013	\$7.64
				20)12	\$5.80
				20	011	\$8.10
				20	010	\$6.96
				200	009	\$2.66
				200	800	\$3.93
				200	005	(\$3.01
				20	002	\$7.94
				20	001	\$7.90
				199	996	\$0.26
				199	995	\$0.06
				198	987	\$112.59
				198	986	\$102.33
				198	985	\$82.18

\$84.93

\$7.46



District	Fund	Account	Description	Year	Period Revenue
EUGENI	E SCHOO	DL DISTRICT 4J			
	45-4004	EUGENE SCHOOL DISTRICT 4J			
		45-4004-27101	Revenue	2019	\$120,052.21
				2018	\$40,333.44
				2017	\$27,699.92
				2016	\$13,713.93
				2015	\$7,205.79
				2014	\$4,395.67
				2013	\$346.80
				2012	\$234.13
				2011	\$293.71
				2010	\$239.88
				2009	\$90.84
				2008	\$120.22
				2005	(\$88.39)
				2002	\$153.25
				2001	\$128.11
				1996	\$15.09
				1995	\$4.07
				1987	\$789.02
				1986	\$800.94
				1985	\$885.16
				1984	\$824.86
				1983	\$107.76
		45-4004-27102	Interest Revenue	2019	\$7,892.45
				2018	\$7,536.18
				2017	\$8,192.50
				2016	\$5,558.76
				2015	\$3,933.78
				2014	\$3,026.04
				2013	\$254.09
				2012	\$194.26
				2011	\$277.62
				2010	\$251.86
				2009	\$105.50
				2008	\$152.71
				2005	(\$133.56)
				2002	\$296.10
				2001	\$261.83
				1987	\$3,167.69
				1986	\$3,290.73
				1985	\$2,880.37
				1984	\$2,872.54
		45 4004 07400	Defined Interest Decree	1983	\$344.53
		45-4004-27103	Refund Interest Revenue	2020	\$0.00
		45-4004-27203	In Lieu Of	2020	\$31,750.66
				Fund Total:	\$300,453.05



Run: 10/1/2020 11:01:39 AM

Fund Revenue Distribution For Period

From 09-01-2020 To 09-30-2020

DREGION			110111 09-01-2020 10 09-30-	-2020	
istrict	Fund	Account	Description	Year	Period Revenue
				District Total:	\$300,453.05
				Totals by Year: 2020	\$31,750.66
				2019	\$127,944.66
				2018	\$47,869.62
				2017	\$35,892.42
				2016	\$19,272.69
				2015	\$11,139.57
				2014	\$7,421.71
				2013	\$600.89
				2012	\$428.39
				2011	\$571.33
				2010	\$491.74
				2009	\$196.34
				2008	\$272.93
				2005	(\$221.95
				2002	\$449.35
				2001	\$389.94
				1996	\$15.09
				1995	\$4.07
				1987	\$3,956.71
				1986	\$4,091.67

\$3,765.53

\$3,697.40

\$452.29

1985



Fund Revenue Distribution For Period

From 09-01-2020 To 09-30-2020

District	Fund	Account	Description	Year	Period Revenue
FERN R	IDGE SC	HOOL DISTRICT 28J			
	45-4028	FERN RIDGE SCHOOL DISTRICT 28.	J		
		45-4028-27101	Revenue	2019	\$6,290.59
				2018	\$2,284.69
				2017	\$1,598.55
				2016	\$796.94
				2015	\$422.29
				2014	\$258.35
				2013	\$21.10
				2012	\$15.05
				2011	\$18.25
				2010	\$14.34
				2009	\$4.95
				2008	\$6.72
				2005	(\$4.99)
				2002	\$8.92
				2001	\$8.22
				1996	\$0.70
				1995	\$0.18
				1987	\$51.85
				1986	\$53.77
				1985	\$58.69
				1984	\$61.31
				1983	\$6.28
		45-4028-27102	Interest Revenue	2019	\$413.56
				2018	\$426.91
				2017	\$472.80
				2016	\$323.03
				2015	\$230.56
				2014	\$177.82
				2013	\$15.45
				2012	\$12.49
				2011	\$17.22
				2010	\$15.07
				2009	\$5.76
				2008	\$8.33
				2005	(\$7.54)
				2002	\$17.23
				2001	\$16.79
				1987	\$208.18
				1986	\$220.95
				1985	\$139.92
				1984	\$142.92
		45,4000,07400	Defeed leterant De	1983	\$16.30
		45-4028-27103	Refund Interest Revenue	2020	\$0.00
		45-4028-27203	In Lieu Of	2020	\$3,565.76
				Fund Total:	\$18,416.26



Run: 10/1/2020 11:01:39 AM

Fund Revenue Distribution For Period

From 09-01-2020 To 09-30-2020

CREDON			From 09-01-2020 10 09-30-	-2020	
District	Fund	Account	Description	Year	Period Revenue
				District Total:	\$18,416.26
				Totals by Year: 2020	\$3,565.76
				2019	\$6,704.15
				2018	\$2,711.60
				2017	\$2,071.35
				2016	\$1,119.97
				2015	\$652.85
				2014	\$436.17
				2013	\$36.55
				2012	\$27.54
				2011	\$35.47
				2010	\$29.41
				2009	\$10.71
				2008	\$15.05
				2005	(\$12.53)
				2002	\$26.15
				2001	\$25.01
				1996	\$0.70
				1995	\$0.18
				1987	\$260.03
				1986	\$274.72
				1985	\$198.61
				1	

\$204.23

\$22.58



LANE COUNTY

Fund Revenue Distribution For Period

From 09-01-2020 To 09-30-2020

District	Fund	Account	Description	Year	Period Revenue
HARRIS	BURG SC	CHOOL DISTRICT 7			
	45-4055	HARRISBURG SCHOOL DISTRICT/V	VYATT		
		45-4055-27101	Revenue	2002	\$0.03
				2001	\$0.03
				1987	\$0.93
				1986	\$1.05
		45-4055-27102	Interest Revenue	2002	\$0.06
				2001	\$0.06
				1987	\$3.73
				1986	\$4.29
				1985	\$0.69
				1984	\$0.70
				1983	\$0.08
				Fund Total:	\$11.65
	45-4155	HARRISBURG SCHOOL DISTRICT			
		45-4155-27101	Revenue	2019	\$175.30
				2018	\$82.66
				2017	\$55.95
				2016	\$28.32
				2015	\$15.39
				2014	\$9.42
				2013	\$0.73
				2012	\$0.56
				2011	\$0.66
				2010	\$0.52
				2009	\$0.19
				2008	\$0.25
				2005	(\$0.19)
				2002	\$0.39
				2001	\$0.37
				1996	\$0.03
				1995	\$0.01
				1987	\$1.65
				1986	\$1.76
				1985	\$2.93
				1984	\$2.68
				1983	\$0.31
		45-4155-27102	Interest Revenue	2019	\$11.53
				2018	\$15.44
				2017	\$16.57
				2016	\$11.48
				2015	\$8.36
				2014	\$6.51
				2013	\$0.54
				2012	\$0.47
				2011	\$0.63
				2010	\$0.56
				2009	\$0.21
				2008	\$0.31
				2005	(\$0.29)
				2002	\$0.74
				2001	\$0.75





Fund Revenue Distribution For Period

From 09-01-2020 To 09-30-2020

District	Fund	Account	Description		Year	Period Revenue
		45-4155-27102	Interest Revenue		1987	\$6.62
					1986	\$7.24
					1985	\$6.63
					1984	\$6.56
					1983	\$0.77
				Fund	l Total:	\$481.52
	47-4111					
		47-4111-27101	Revenue		2019	\$65.23
		47-4111-27102	Interest Revenue		2019	\$4.29
				Fund	l Total:	\$69.52
				Distric	t Total:	\$562.69
				Totals by Year:	2019	\$256.35
					2018	\$98.10
					2017	\$72.52
					2016	\$39.80
					2015	\$23.75
					2014	\$15.93
					2013	\$1.27
					2012	\$1.03
					2011	\$1.29
					2010	\$1.08
					2009	\$0.40
					2008	\$0.56
					2005	(\$0.48)
					2002	\$1.22
					2001	\$1.21
					1996	\$0.03
					1995	\$0.01
					1987	\$12.93
					1986	\$14.34
					1985	\$10.25
					1984	\$9.94
					1983	\$1.16



District F	Fund	Account	Description	Year	Period Revenue
JUNCTION	N CITY	SCHOOL DISTRICT 69			
4	45-4069	JUNCTION CITY SCHOOL DISTRICT	Т 69		
		45-4069-27101	Revenue	2019	\$6,881.78
				2018	\$2,495.65
				2017	\$1,740.60
				2016	\$872.66
				2015	\$339.95
				2014	\$209.16
				2013	\$16.39
				2012	\$11.80
				2011	\$14.14
				2010	\$11.27
				2009	\$4.01
				2008	\$5.38
				2005	(\$3.86)
				2002	\$9.40
				2001	\$8.66
				1996	\$1.08
				1995	\$0.29
				1987	\$63.14
				1986	\$65.05
				1985	\$9.08
				1984	\$67.49
				1983	\$1.17
		45-4069-27102	Interest Revenue	2019	\$452.40
		10 1000 21 102	merest nevenue	2018	\$466.30
				2017	\$514.79
				2016	\$353.71
				2015	\$185.58
				2014	\$143.99
				2013	\$12.00
				2012	\$9.81
				2012	\$13.36
				2010	\$13.30 \$11.82
				2009	\$4.65
				2008	\$6.74
				2005	(\$5.84)
				2002	\$18.15 \$17.72
				2001	\$17.72
				1987	\$253.51
				1986	\$267.27
				1985	\$174.66
				1984	\$210.07
				1983	\$20.70
		45-4069-27103	Refund Interest Revenue	2020	\$0.00
		45-4069-27203	In Lieu Of	2020	\$3,081.82
				Fund Total:	\$19,037.50



Run: 10/1/2020 11:01:39 AM

Fund Revenue Distribution For Period

From 09-01-2020 To 09-30-2020

CREDON			From 09-01-2020 To 09-30-2	2020	
District	Fund	Account	Description	Year	Period Revenue
				District Total:	\$19,037.50
				Totals by Year: 2020	\$3,081.82
				2019	\$7,334.18
				2018	\$2,961.95
				2017	\$2,255.39
				2016	\$1,226.37
				2015	\$525.53
				2014	\$353.15
				2013	\$28.39
				2012	\$21.61
				2011	\$27.50
				2010	\$23.09
				2009	\$8.66
				2008	\$12.12
				2005	(\$9.70)
				2002	\$27.55
				2001	\$26.38
				1996	\$1.08
				1995	\$0.29
				1987	\$316.65
				1986	\$332.32
				1985	\$183.74

\$277.56

\$21.87



District	Fund	Account	Description	Year	Period Revenue
LANE C	OMMUNI	TY COLLEGE			
	48-4180	LANE COMMUNITY COLLEGE			
		48-4180-27101	Revenue	2019	\$26,930.00
				2018	\$9,897.04
				2017	\$6,926.54
				2016	\$3,450.24
				2015	\$1,777.46
				2014	\$1,150.31
				2013	\$92.85
				2012	\$67.20
				2011	\$81.75
				2010	\$63.56
				2009	\$22.55
				2008	\$30.42
				2005	(\$22.89)
				2002	\$42.17
				2001	\$37.96
				1996	\$4.66
				1995	\$1.25
				1987	\$199.50
				1986	\$201.60
				1985	\$219.62
				1984	\$207.89
				1983	\$23.31
		48-4180-27102	Interest Revenue	2019	\$1,770.46
				2018	\$1,849.23
				2017	\$2,048.59
				2016	\$1,398.53
				2015	\$970.36
				2014	\$791.86
				2013	\$68.03
				2012	\$55.78
				2011	\$77.27
				2010	\$66.73
				2009	\$26.20
				2008	\$37.78
				2005	(\$34.58)
				2002	\$81.51
				2001	\$77.60
				1987	\$800.98
				1986	\$828.36
				1985	\$835.39
				1984	\$836.19
				1983	\$97.67
		48-4180-27103	Refund Interest Revenue	2020	\$0.00
		48-4180-27203	In Lieu Of	2020	\$8,201.78
				Fund Total:	\$72,290.71



Run: 10/1/2020 11:01:39 AM

Fund Revenue Distribution For Period

From 09-01-2020 To 09-30-2020

District	Fund	Account	Description	Year	Period Revenue
				District Total:	\$72,290.71
				Totals by Year: 2020	\$8,201.78
				2019	\$28,700.46
				2018	\$11,746.27
				2017	\$8,975.13
				2016	\$4,848.77
				2015	\$2,747.82
				2014	\$1,942.17
				2013	\$160.88
				2012	\$122.98
				2011	\$159.02
				2010	\$130.29
				2009	\$48.75
				2008	\$68.20
				2005	(\$57.47)
				2002	\$123.68
				2001	\$115.56
				1996	\$4.66
				1995	\$1.25
				1987	\$1,000.48
				1986	\$1,029.96
				1985	\$1,055.01

\$1,044.08

\$120.98



District	Fund	Account	Description	Year	Period Revenue
LANE E	DUCATIO	N SERVICE DISTRICT			
	05-0000	LANE EDUCATION SERVICE DISTI	RICT		
		05-0000-27101	Revenue	2019	\$7,098.42
				2018	\$2,596.00
				2017	\$1,813.38
				2016	\$907.34
				2015	\$480.08
				2014	\$295.30
				2013	\$23.68
				2012	\$17.18
				2011	\$20.58
				2010	\$16.38
				2009	\$5.85
				2008	\$7.78
				2005	(\$5.77)
				2002	\$10.57
				2001	\$9.80
				1996	\$1.21
				1995	\$0.31
				1987	\$83.24
				1986	\$85.64
				1985	\$92.18
				1984	\$86.48
		05 0000 07400	1	1983	\$9.46
		05-0000-27102	Interest Revenue	2019	\$466.64
				2018	\$485.06
				2017	\$536.31
				2016	\$367.77
				2015	\$262.10
				2014	\$203.29
				2013	\$17.34
				2012	\$14.23 \$40.46
				2011	\$19.46
				2010	\$17.21
				2009 2008	\$6.81 \$9.88
				2005	(\$8.72)
					\$20.42
				2002 2001	\$20.42 \$20.03
				1987	\$334.21
				1986	\$354.21 \$351.90
				1985	\$351.90 \$235.91
				1984	\$235.00
				1983	\$23.00 \$27.27
		05-0000-27103	Refund Interest Revenue	2020	\$0.00
		05-0000-27103	In Lieu Of	2020	\$2,162.89
				Fund Total:	\$19,440.10



Run: 10/1/2020 11:01:39 AM

Fund Revenue Distribution For Period

From 09-01-2020 To 09-30-2020

CHARLICH				-0-0	
District	Fund	Account	Description	Year	Period Revenue
				District Total:	\$19,440.10
				Totals by Year: 2020	\$2,162.89
				2019	\$7,565.06
				2018	\$3,081.06
				2017	\$2,349.69
				2016	\$1,275.11
				2015	\$742.18
				2014	\$498.59
				2013	\$41.02
				2012	\$31.41
				2011	\$40.04
				2010	\$33.59
				2009	\$12.66
				2008	\$17.66
				2005	(\$14.49)
				2002	\$30.99
				2001	\$29.83
				1996	\$1.21
				1995	\$0.31
				1987	\$417.45
				1986	\$437.54
				1985	\$328.09
				1	

\$321.48

\$36.73

1984



LANE COUNTY

District Fund	Account	Description	Year	Period Revenue
LINCOLN COU	NTY SCHOOL DISTRICT 143			
45-41	43 LINCOLN COUNTY SCH	IOOL DISTRICT		
	45-4143-27101	Revenue	2019	\$233.21
			2018	\$88.00
			2017	\$61.63
			2016	\$31.10
			2015	\$16.75
			2014	\$10.12
			2013	\$0.82
			2012	\$0.58
			2011	\$0.77
			2010	\$0.60
			2009	\$0.22
			2008	\$0.29
			2005	(\$0.21)
			2002	\$0.36
			2001	\$0.34
			1996	\$0.04
			1995	\$0.01
			1987	\$1.61
			1986	\$1.55
			1984	\$1.23
			1983	\$0.14
	45-4143-27102	Interest Revenue	2019	\$15.33
	.000_	interest iterations	2018	\$16.45
			2017	\$18.26
			2016	\$12.60
			2015	\$9.15
			2014	\$6.99
			2013	\$0.59
			2012	\$0.50
			2011	\$0.73
			2010	\$0.65
			2009	\$0.25
			2008	\$0.23
			2005	(\$0.32)
			2002	\$0.67
			2002	\$0.69
			1987	\$6.44
			1987	\$6.37
			1985	\$6.47
			1984	\$7.24
			1983	\$0.84
			Fund Total:	\$559.40
45-41				
	45-4165-27101	Revenue	2002	\$0.04
			2001	\$0.03
			1987	\$0.28
			1986	\$0.29
			1984	\$0.20
			1983	\$0.03
	45-4165-27102	Interest Revenue	2002	\$0.08



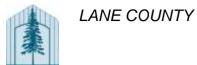


Fund Revenue Distribution For Period

From 09-01-2020 To 09-30-2020

strict Fund	Account	Description	Year	Period Revenue
	45-4165-27102	Interest Revenue	2001	\$0.08
			1987	\$1.12
			1986	\$1.19
			1985	\$0.53
			1984	\$0.68
			1983	\$0.08
			Fund Total:	\$4.60
			District Total:	\$564.00
			Totals by Year: 2019	\$248.54
			2018	\$104.4
			2017	\$79.8
			2016	\$43.7
			2015	\$25.9
			2014	\$17.1
			2013	\$1.4
			2012	\$1.0
			2011	\$1.5
			2010	\$1.2
			2009	\$0.4
			2008	\$0.6
			2005	(\$0.5
			2002	\$1.1
			2001	\$1.1
			1996	\$0.0
			1995	\$0.0
			1987	\$9.4
			1986	\$9.4
			1985	\$7.0
			1984	\$9.3

\$1.09



Fund Revenue Distribution For Period

From 09-01-2020 To 09-30-2020

District Fund Account	Description	Year	Period Revenue
LINN-BENTON-LINCOLN ESD			
45-4170 LINN-BENTON-LINCOLN ESD			
45-4170-27101	Revenue	2019	\$28.53
		2018	\$10.53
		2017	\$7.45
		2016	\$3.72
		2015	\$2.01
		2014	\$1.22
		2013	\$0.08
		2012	\$0.07
		2011	\$0.08
		2010	\$0.06
		2009	\$0.02
		2008	\$0.02
		2005	(\$0.02)
		2002	\$0.04
		2001	\$0.04
		1996	\$0.01
		1987	\$0.13
		1986	\$0.13
		1985	\$0.14
		1984	\$0.13
		1983	\$0.01
45-4170-27102	Interest Revenue	2019	\$1.85
		2018	\$1.96
		2017	\$2.19
		2016	\$1.51
		2015	\$1.10
		2014	\$0.85
		2013	\$0.07
		2012	\$0.06
		2011	\$0.08
		2010	\$0.06
		2009	\$0.03
		2008	\$0.04
		2005	(\$0.04)
		2002	\$0.08
		2001	\$0.09 \$0.53
		1987	\$0.52
		1986	\$0.55
		1985	\$0.89 \$0.00
		1984 1983	\$0.90 \$0.11
		_	
		Fund Total:	\$67.30

Run: 10/1/2020 11:01:39 AM



Fund Revenue Distribution For Period

From 09-01-2020 To 09-30-2020

	67.30 80.38
Totals by Year: 2019 \$	
2018 \$	2.49
2017	9.64
2016	55.23
2015	3.11
2014	\$2.07
2013	0.15
2012	0.13
2011	30.16
2010	0.12
2009	30.05
2008	30.06
2005 (3	(30.06
2002	0.12
2001	30.13
1996	30.01
1987	80.65
1986	80.68
1985	\$1.03
1984	61.03

\$0.12



District F	Fund	Account	Description	Year	Period Revenue
LOWELLS	SCHOO	OL DISTRICT 71			
4	45-4071	LOWELL SCHOOL DISTRICT 71			
		45-4071-27101	Revenue	2019	\$1,399.85
				2018	\$507.49
				2017	\$292.65
				2016	\$138.89
				2015	\$72.41
				2014	\$43.59
				2013	\$3.48
				2012	\$2.67
				2011	\$3.19
				2010	\$2.48
				2009	\$0.90
				2008	\$1.21
				2005	(\$0.86)
				2002	\$1.79
				2001	\$1.66
				1996	\$0.18
				1995	\$0.05
				1987	\$15.73
				1986	\$18.13
				1985	\$14.29
				1984	\$20.34
				1983	\$1.73
		45-4071-27102	Interest Revenue	2019	\$92.02
				2018	\$94.81
				2017	\$86.54
				2016	\$56.31
				2015	\$39.53
				2014	\$30.00
				2013	\$2.56
				2012	\$2.23
				2011	\$3.02
				2010	\$2.61
				2009	\$1.05
				2008	\$1.54
				2005	(\$1.31)
				2002	\$3.47
				2001	\$3.41
				1987	\$63.14
				1986	\$74.51
				1985	\$38.79
				1984	\$42.72
		45 4074 07400	5 (11) 15	1983	\$4.64
		45-4071-27103	Refund Interest Revenue	2020	\$0.01
				Fund Total:	\$3,183.45



Run: 10/1/2020 11:01:39 AM

Fund Revenue Distribution For Period

From 09-01-2020 To 09-30-2020

CRECON			110111 09-01-2020 10 09-30-	2020	
District	Fund	Account	Description	Yea	ar Period Revenue
				District Tota	al: \$3,183.45
				Totals by Year: 202	90.01
				2019	9 \$1,491.87
				2018	8 \$602.30
				201	7 \$379.19
				2010	6 \$195.20
				201:	5 \$111.94
				2014	4 \$73.59
				201:	3 \$6.04
				201:	2 \$4.90
				201	1 \$6.21
				2010	0 \$5.09
				2009	9 \$1.95
				2008	8 \$2.75
				2009	5 (\$2.17
				2003	2 \$5.26
				200	1 \$5.07
				1990	6 \$0.18
				1999	5 \$0.05
				198	\$78.87
				1980	6 \$92.64
				198	5 \$53.08

\$63.06

\$6.37



District	Fund	Account	Description	Year	Period Revenue
MAPLE	TON SCH	IOOL DISTRICT 32			
	45-403	2 MAPLETON SCHOOL DISTRICT 32			
		45-4032-27101	Revenue	2019	\$836.46
				2018	\$303.57
				2017	\$213.90
				2016	\$106.93
				2015	\$44.11
				2014	\$26.60
				2013	\$2.21
				2012	\$1.65
				2011	\$1.96
				2010	\$1.62
				2009	\$0.58
				2008	\$0.80
				2005	(\$0.60)
				2002	\$1.12
				2001	\$1.07
				1996	\$0.13
				1995	\$0.04
				1987	\$14.18
				1986	\$13.96
				1985	\$15.69
				1984	\$19.43
				1983	\$1.14
		45-4032-27102	Interest Revenue	2019	\$55.00
				2018	\$56.73
				2017	\$63.27
				2016	\$43.35
				2015	\$24.07
				2014	\$18.30
				2013	\$1.61
				2012	\$1.36
				2011	\$1.86
				2010	\$1.70
				2009	\$0.67
				2008	\$1.02
				2005	(\$0.90)
				2002	\$2.15
				2001	\$2.19
				1987	\$56.94
				1986	\$57.38
				1985	\$29.19
				1984	\$31.71
				1983	\$3.07
		45-4032-27103	Refund Interest Revenue	2020	\$0.00
				Fund Total:	\$2,057.22



Run: 10/1/2020 11:01:39 AM

Fund Revenue Distribution For Period

From 09-01-2020 To 09-30-2020

CHEDON					
District	Fund	Account	Description	Year	Period Revenue
				District Total:	\$2,057.22
				Totals by Year: 2020	\$0.00
				2019	\$891.46
				2018	\$360.30
				2017	\$277.17
				2016	\$150.28
				2015	\$68.18
				2014	\$44.90
				2013	\$3.82
				2012	\$3.01
				2011	\$3.82
				2010	\$3.32
				2009	\$1.25
				2008	\$1.82
				2005	(\$1.50
				2002	\$3.27
				2001	\$3.26
				1996	\$0.13
				1995	\$0.04
				1987	\$71.12
				1986	\$71.34
				1985	\$44.88

\$51.14

\$4.21



District	Fund	Account	Description	Year	Period Revenue
MARCO	LA SCH	OOL DISTRICT 79J			
	45-407	9 MARCOLA SCHOOL DISTRICT 79J			
		45-4079-27101	Revenue	2019	\$1,235.29
				2018	\$448.82
				2017	\$312.15
				2016	\$157.44
				2015	\$82.74
				2014	\$34.66
				2013	\$2.77
				2012	\$2.03
				2011	\$2.37
				2010	\$1.89
				2009	\$0.66
				2008	\$0.90
				2005	(\$0.67)
				2002	\$1.32
				2001	\$1.48
				1996	\$0.17
				1995	\$0.03
				1987	\$12.88
				1986	\$13.22
				1985	\$12.74
				1984	\$14.11
				1983	\$1.17
		45-4079-27102	Interest Revenue	2019	\$81.23
				2018	\$83.87
				2017	\$92.33
				2016	\$63.86
				2015	\$45.19
				2014	\$23.90
				2013	\$2.02
				2012	\$1.68
				2011	\$2.24
				2010	\$1.99
				2009	\$0.76
				2008	\$1.13
				2005	(\$1.01)
				2002	\$2.56
				2001	\$3.04
				1987	\$51.71
				1986	\$54.32
				1985	\$36.22
				1984	\$37.39
				1983	\$4.11
		45-4079-27103	Refund Interest Revenue	2020	\$0.00
				Fund Total:	\$2,926.71



Run: 10/1/2020 11:01:39 AM

Fund Revenue Distribution For Period

From 09-01-2020 To 09-30-2020

CRECON			110111 03-01-2020 10 09-30-	2020	
District	Fund	Account	Description	Year	Period Revenue
				District Total:	\$2,926.71
				Totals by Year: 2020	\$0.00
				2019	\$1,316.52
				2018	\$532.69
				2017	\$404.48
				2016	\$221.30
				2015	\$127.93
				2014	\$58.56
				2013	\$4.79
				2012	\$3.71
				2011	\$4.61
				2010	\$3.88
				2009	\$1.42
				2008	\$2.03
				2005	(\$1.68)
				2002	\$3.88
				2001	\$4.52
				1996	\$0.17
				1995	\$0.03
				1987	\$64.59
				1986	\$67.54
				1985	\$48.96

\$51.50

\$5.28



District	Fund	Account	Description	Year	Period Revenue
MCKEN	ZIE SCHO	OOL DISTRICT 68			
	45-4068	MCKENZIE SCHOOL DISTRICT 68			
		45-4068-27101	Revenue	2019	\$1,758.65
				2018	\$648.39
				2017	\$453.17
				2016	\$327.76
				2015	\$173.73
				2014	\$107.75
				2013	\$8.82
				2012	\$6.45
				2011	\$7.48
				2010	\$5.99
				2009	\$2.09
				2008	\$2.82
				2005	(\$2.12)
				2002	\$4.12
				2001	\$3.83
				1996	\$0.30
				1995	\$0.08
				1987	\$19.48
				1986	\$20.37
				1985	\$20.59
				1984	\$22.38
				1983	\$1.61
		45-4068-27102	Interest Revenue	2019	\$115.61
				2018	\$121.13
				2017	\$134.04
				2016	\$132.85
				2015	\$94.87
				2014	\$74.19
				2013	\$6.45
				2012	\$5.36
				2011	\$7.07
				2010	\$6.28
				2009	\$2.43
				2008	\$3.61
				2005	(\$3.21)
				2002	\$7.99
				2001	\$7.84
				1987	\$78.22
				1986	\$83.71
				1985	\$59.34
				1984	\$60.98
				1983	\$6.57
		45-4068-27103	Refund Interest Revenue	2020	\$0.00
				Fund Total:	\$4,599.07



Run: 10/1/2020 11:01:39 AM

Fund Revenue Distribution For Period

From 09-01-2020 To 09-30-2020

CRECON			110111 03-01-2020 10 09-30-2	2020	
District	Fund	Account	Description	Year	Period Revenue
				District Total	: \$4,599.07
				Totals by Year: 2020	\$0.00
				2019	\$1,874.26
				2018	\$769.52
				2017	\$587.21
				2016	\$460.61
				2015	\$268.60
				2014	\$181.94
				2013	\$15.27
				2012	\$11.81
				2011	\$14.55
				2010	\$12.27
				2009	\$4.52
				2008	\$6.43
				2005	(\$5.33)
				2002	\$12.11
				2001	\$11.67
				1996	\$0.30
				1995	\$0.08
				1987	\$97.70
				1986	\$104.08
				1985	\$79.93

\$83.36

\$8.18



LANE COUNTY

District Fund Account	Description	Year	Period Revenue
MONROE SCHOOL DISTRICT 1J			
45-4102 MONROE SCHOOL DISTRIC	T 1J		
45-4102-27101	Revenue	2019	\$75.43
		2018	\$34.03
		2017	\$15.30
		2016	\$7.80
		2015	\$4.08
		2014	\$2.63
		2013	\$0.20
		2012	\$0.15
		2011	\$0.18
		2010	\$0.15
		2009	\$0.05
		2008	\$0.06
		2005	(\$0.05)
		2002	\$0.14
		2001	\$0.11
		1996	\$0.01
		1987	\$0.61
		1986	\$0.62
		1985	\$0.67
		1984	\$0.69
		1983	\$0.07
45-4102-27102	Interest Revenue	2019	\$4.98
		2018	\$6.37
		2017	\$4.56
		2016	\$3.15
		2015	\$2.22
		2014 2013	\$1.82
		2013	\$0.15
		2012	\$0.12 \$0.18
		2010	\$0.15
		2009	\$0.06
		2009	\$0.08
		2005	(\$0.08)
		2003	\$0.27
		2002	\$0.22
		1987	\$2.47
		1986	\$2.54
		1985	\$2.49
		1984	\$2.53
		1983	\$0.29
		Fund Total:	\$177.50

Run: 10/1/2020 11:01:39 AM



Fund Revenue Distribution For Period

From 09-01-2020 To 09-30-2020

District Total: \$177.50	District	Fund	Account	Description	Year	Period Revenue
2018 \$40.40 2017 \$19.86 2016 \$10.95 2015 \$6.30 2014 \$4.45 2013 \$0.35 2012 \$0.27 2011 \$0.36 2010 \$0.30 2009 \$0.11 2008 \$0.14 2005 (\$0.13) 2002 \$0.41 2001 \$0.33 1996 \$0.01 1987 \$3.08 1986 \$3.16				Distric	t Total:	\$177.50
2017 \$19.86 2016 \$10.95 \$6.30 2014 \$4.45 \$2013 \$0.35 \$2012 \$0.27 \$2011 \$0.36 \$2010 \$0.30 \$2010 \$0.30 \$2019 \$0.11 \$2008 \$0.14 \$2005 \$(\$0.13) \$2002 \$0.41 \$2001 \$0.33 \$1996 \$0.01 \$1987 \$3.08 \$1986 \$3.16 \$3				Totals by Year:	2019	\$80.41
2016 \$10.95 2015 \$6.30 2014 \$4.45 2013 \$0.35 2012 \$0.27 2011 \$0.36 2010 \$0.30 2009 \$0.11 2008 \$0.14 2005 (\$0.13) 2002 \$0.41 2001 \$0.33 1996 \$0.01 1987 \$3.08 1986 \$3.16					2018	\$40.40
2015 \$6.30 2014 \$4.45 2013 \$0.35 2012 \$0.27 2011 \$0.36 2010 \$0.30 2009 \$0.11 2008 \$0.14 2005 \$(\$0.13) 2002 \$0.41 2001 \$0.33 1996 \$0.01 1987 \$3.08 1986 \$3.16					2017	\$19.86
2014 \$4.45 2013 \$0.35 2012 \$0.27 2011 \$0.36 2010 \$0.30 2009 \$0.11 2008 \$0.14 2005 (\$0.13) 2002 \$0.41 2001 \$0.33 1996 \$0.01 1987 \$3.08					2016	\$10.95
2013 \$0.35 2012 \$0.27 2011 \$0.36 2010 \$0.30 2009 \$0.11 2008 \$0.14 2005 (\$0.13) 2002 \$0.41 2001 \$0.33 1996 \$0.01 1987 \$3.08 1986 \$3.16					2015	\$6.30
2012 \$0.27 2011 \$0.36 2010 \$0.30 2009 \$0.11 2008 \$0.14 2005 (\$0.13) 2002 \$0.41 2001 \$0.33 1996 \$0.01 1987 \$3.08					2014	\$4.45
2011 \$0.36 2010 \$0.30 2009 \$0.11 2008 \$0.14 2005 (\$0.13) 2002 \$0.41 2001 \$0.33 1996 \$0.01 1987 \$3.08 1986 \$3.16					2013	\$0.35
2010 \$0.30 2009 \$0.11 2008 \$0.14 2005 (\$0.13) 2002 \$0.41 2001 \$0.33 1996 \$0.01 1987 \$3.08 1986 \$3.16					2012	\$0.27
2009 \$0.11 2008 \$0.14 2005 (\$0.13) 2002 \$0.41 2001 \$0.33 1996 \$0.01 1987 \$3.08 1986 \$3.16					2011	\$0.36
2008 \$0.14 2005 (\$0.13) 2002 \$0.41 2001 \$0.33 1996 \$0.01 1987 \$3.08 1986 \$3.16					2010	\$0.30
2005 (\$0.13) 2002 \$0.41 2001 \$0.33 1996 \$0.01 1987 \$3.08 1986 \$3.16					2009	\$0.11
2002 \$0.41 2001 \$0.33 1996 \$0.01 1987 \$3.08 1986 \$3.16					2008	\$0.14
2001 \$0.33 1996 \$0.01 1987 \$3.08 1986 \$3.16					2005	(\$0.13)
1996 \$0.01 1987 \$3.08 1986 \$3.16					2002	\$0.41
1987 \$3.08 1986 \$3.16					2001	\$0.33
1986 \$3.16					1996	\$0.01
					1987	\$3.08
1985 \$3.16					1986	\$3.16
					1985	\$3.16

\$3.22

\$0.36

1984



District	Fund	Account	Description	Year	Period Revenue
OAKRIE	GE SCH	OOL DISTRICT 76			
	45-407	OAKRIDGE SCHOOL DISTRICT 76			
		45-4076-27101	Revenue	2019	\$1,550.12
				2018	\$550.59
				2017	\$391.61
				2016	\$199.14
				2015	\$103.67
				2014	\$62.45
				2013	\$5.15
				2012	\$3.81
				2011	\$4.24
				2010	\$3.33
				2009	\$1.41
				2008	\$1.95
				2005	(\$1.30)
				2002	\$2.67
				2001	\$2.50
				1996	\$0.25
				1995	\$0.07
				1987	\$26.01
				1986	\$24.09
				1985	\$32.89
				1984	\$36.07
				1983	\$3.79
		45-4076-27102	Interest Revenue	2019	\$101.90
				2018	\$102.88
				2017	\$115.81
				2016	\$80.74
				2015	\$56.59
				2014	\$43.02
				2013	\$3.76
				2012	\$3.16
				2011	\$4.01
				2010	\$3.50
				2009	\$1.63
				2008	\$2.42
				2005	(\$1.97)
				2002	\$5.15
				2001	\$5.12
				1987	\$104.44
				1986	\$98.99
				1985	\$56.19
				1984	\$58.73
		45 4070 07400	Defined Interest Decree	1983	\$6.67
		45-4076-27103	Refund Interest Revenue	2020	\$0.00
				Fund Total:	\$3,857.25



Run: 10/1/2020 11:01:39 AM

Fund Revenue Distribution For Period

From 09-01-2020 To 09-30-2020

etrict	Fund	Account	Description	Year	Period Revenue
311101	1 unu	Account	Description	Tear	T errou iveveriue
				District Total:	\$3,857.25
				Totals by Year: 2020	\$0.00
				2019	\$1,652.02
				2018	\$653.47
				2017	\$507.42
				2016	\$279.88
				2015	\$160.26
				2014	\$105.47
				2013	\$8.91
				2012	\$6.97
				2011	\$8.25
				2010	\$6.83
				2009	\$3.04
				2008	\$4.37
				2005	(\$3.27
				2002	\$7.82
				2001	\$7.62
				1996	\$0.25
				1995	\$0.07
				1987	\$130.45
				1986	\$123.08
				1985	\$89.08

\$94.80

\$10.46



District	Fund	Account	Description	Year	Period Revenue
PLEASA	ANT HILL	SCHOOL DISTRICT 1			
	45-400°	I PLEASANT HILL SCHOOL DISTRICT	[.] 1		
		45-4001-27101	Revenue	2019	\$4,029.28
				2018	\$1,549.73
				2017	\$1,065.09
				2016	\$530.23
				2015	\$276.31
				2014	\$164.51
				2013	\$13.15
				2012	\$9.46
				2011	\$11.43
				2010	\$9.49
				2009	\$3.54
				2008	\$4.62
				2005	(\$3.70)
				2002	\$6.23
				2001	\$5.98
				1996	\$0.52
				1995	\$0.14
				1987	\$50.86
				1986	\$53.87
				1985	\$61.49
				1984	\$60.40
				1983	\$6.44
		45-4001-27102	Interest Revenue	2019	\$264.89
				2018	\$289.58
				2017	\$315.01
				2016	\$214.93
				2015	\$150.83
				2014	\$113.25
				2013	\$9.63
				2012	\$7.84
				2011	\$10.79
				2010	\$9.97
				2009	\$4.10
				2008	\$5.90
				2005	(\$5.59)
				2002	\$12.05
				2001	\$12.22
				1987	\$204.21
				1986	\$221.36
				1985	\$159.05
				1984	\$160.05
				1983	\$18.47
		45-4001-27103	Refund Interest Revenue	2020	\$0.00
				Fund Total:	\$10,087.61



Run: 10/1/2020 11:01:39 AM

Fund Revenue Distribution For Period

From 09-01-2020 To 09-30-2020

CRECON	4		110111 03-01-2020 10 09-30-	2020	
District	Fund	Account	Description	Year	Period Revenue
				District Total:	\$10,087.61
				Totals by Year: 2020	\$0.00
				2019	\$4,294.17
				2018	\$1,839.31
				2017	\$1,380.10
				2016	\$745.16
				2015	\$427.14
				2014	\$277.76
				2013	\$22.78
				2012	\$17.30
				2011	\$22.22
				2010	\$19.46
				2009	\$7.64
				2008	\$10.52
				2005	(\$9.29
				2002	\$18.28
				2001	\$18.20
				1996	\$0.52
				1995	\$0.14
				1987	\$255.07
				1986	\$275.23
				1985	\$220.54
				1	

\$220.45

\$24.91



District Fund Account	Description	Year	Period Revenue
SIUSLAW SCHOOL DISTRICT 97J			
45-4097 SIUSLAW SCHOOL DISTRICT 97J			
45-4097-27101	Revenue	2019	\$8,354.16
		2018	\$3,611.19
		2017	\$2,556.62
		2016	\$1,280.97
		2015	\$672.84
		2014	\$419.11
		2013	\$34.23
		2012	\$24.94
		2011	\$30.35
		2010	\$25.40
		2009	\$8.89
		2008	\$10.59
		2005	(\$7.75)
		2002	\$14.36
		2001	\$13.32
		1996	\$1.40
		1995	\$0.38
		1987	\$59.54
		1986	\$60.80
		1985	\$67.38
		1984	\$63.39
		1983	\$7.21
45-4097-27102	Interest Revenue	2019	\$549.22
		2018	\$674.74
		2017	\$756.16
		2016	\$519.21
		2015	\$367.32
		2014	\$288.51
		2013	\$25.07
		2012	\$20.68
		2011	\$28.70
		2010	\$26.68
		2009	\$10.31
		2008	\$13.31
		2005	(\$11.71)
		2002	\$27.75
		2001	\$27.22
		1987	\$239.05
		1986	\$249.84
		1985	\$244.88
		1984	\$244.81
		1983	\$28.65
45-4097-27103	Refund Interest Revenue	2020	(\$0.01)
	In Lieu Of	2020	\$2,109.95
45-4097-27203	III Lieu Oi	2020	



Run: 10/1/2020 11:01:39 AM

Fund Revenue Distribution For Period

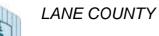
From 09-01-2020 To 09-30-2020

CHEDON					
District	Fund	Account	Description	Year	Period Revenue
				District Total:	\$23,749.66
				Totals by Year: 2020	\$2,109.94
				2019	\$8,903.38
				2018	\$4,285.93
				2017	\$3,312.78
				2016	\$1,800.18
				2015	\$1,040.16
				2014	\$707.62
				2013	\$59.30
				2012	\$45.62
				2011	\$59.05
				2010	\$52.08
				2009	\$19.20
				2008	\$23.90
				2005	(\$19.46
				2002	\$42.11
				2001	\$40.54
				1996	\$1.40
				1995	\$0.38
				1987	\$298.59
				1986	\$310.64
				1985	\$312.26

\$308.20

\$35.86

1984



Fund Revenue Distribution For Period

From 09-01-2020 To 09-30-2020

District	Fund	Account	Description	Year	Period Revenue
SOUTH	LANE SO	CHOOL DISTRICT 45J			
	45-404	5 SOUTH LANE SCHOOL DISTRICT 4	5J		
		45-4045-27101	Revenue	2019	\$9,128.05
				2018	\$3,528.15
				2017	\$2,491.07
				2016	\$1,303.96
				2015	\$616.17
				2014	\$379.79
				2013	\$31.90
				2012	\$22.38
				2011	\$27.52
				2010	\$22.31
				2009	\$7.86
				2008	\$10.45
				2005	(\$7.85)
				2002	\$14.72
				2001	\$13.59
				1996	\$1.23
				1995	\$0.32
				1987	\$83.68
				1986	\$89.79
				1985	\$98.95
				1984	\$93.43
				1983	\$10.14
		45-4045-27102	Interest Revenue	2019	\$600.09
				2018	\$659.22
				2017	\$736.73
				2016	\$528.51
				2015	\$336.37
				2014	\$261.44
				2013	\$23.38
				2012	\$18.57
				2011	\$26.03
				2010	\$23.42
				2009	\$9.14
				2008	\$13.28
				2005	(\$11.87)
				2002	\$28.47
				2001	\$27.78
				1987	\$335.99
				1986	\$368.92
				1985	\$243.17
				1984	\$242.49
		45 40 45 07400	B (11) (5	1983	\$28.07
		45-4045-27103	Refund Interest Revenue	2020	\$0.00
		45-4045-27203	In Lieu Of	2020	\$4,173.68
				Fund Total:	\$26,640.49



Run: 10/1/2020 11:01:39 AM

Fund Revenue Distribution For Period

From 09-01-2020 To 09-30-2020

CREDON			-2020		
District	Fund	Account	Description	Year	Period Revenue
				District Total:	\$26,640.49
				Totals by Year: 2020	\$4,173.68
				2019	\$9,728.14
				2018	\$4,187.37
				2017	\$3,227.80
				2016	\$1,832.47
				2015	\$952.54
				2014	\$641.23
				2013	\$55.28
				2012	\$40.95
				2011	\$53.55
				2010	\$45.73
				2009	\$17.00
				2008	\$23.73
				2005	(\$19.72)
				2002	\$43.19
				2001	\$41.37
				1996	\$1.23
				1995	\$0.32
				1987	\$419.67
				1986	\$458.71
				1985	\$342.12

\$335.92

\$38.21



SS ANIMA SS ANIMA

Fund Revenue Distribution For Period

District	Fund	Account	Description	Year	Period Revenue
SPRING	FIELD S	CHOOL DISTRICT 19			_
	45-4019	SPRINGFIELD SCHOOL DISTRICT 19	9		
		45-4019-27101	Revenue	2019	\$32,502.01
				2018	\$11,842.43
				2017	\$8,396.44
				2016	\$4,227.27
				2015	\$2,202.55
				2014	\$1,349.09
				2013	\$105.71
				2012	\$77.73
				2011	\$93.90
				2010	\$73.39
				2009	\$25.83
				2008	\$34.70
				2005	(\$25.51)
				2002	\$47.03
				2001	\$44.61
				1996	\$6.08
				1995	\$1.64
				1987	\$354.36
				1986	\$358.29
				1985	\$393.75
				1984	\$370.77
		45 4040 27402	Internat Dayanya	1983	\$43.00
		45-4019-27102	Interest Revenue	2019	\$2,136.73
				2018 2017	\$2,212.73 \$2,483.30
				2016	\$1,713.49
				2015	\$1,202.42
				2014	\$928.75
				2013	\$77.44
				2012	\$64.49
				2011	\$88.75
				2010	\$77.04
				2009	\$29.98
				2008	\$44.08
				2005	(\$38.55)
				2002	\$90.87
				2001	\$91.18
				1987	\$1,422.71
				1986	\$1,472.20
				1985	\$1,148.21
				1984	\$1,146.10
				1983	\$134.59
		45-4019-27103	Refund Interest Revenue	2020	(\$0.01)
		45-4019-27203	In Lieu Of	2020	\$19,410.61
				Fund Total:	\$98,462.18



Run: 10/1/2020 11:01:39 AM

Fund Revenue Distribution For Period

From 09-01-2020 To 09-30-2020

CRECON			110111 09-01-2020 10 09-30-	2020	
District	Fund	Account	Description	Year	Period Revenue
				District Total:	\$98,462.18
				Totals by Year: 2020	\$19,410.60
				2019	\$34,638.74
				2018	\$14,055.16
				2017	\$10,879.74
				2016	\$5,940.76
				2015	\$3,404.97
				2014	\$2,277.84
				2013	\$183.15
				2012	\$142.22
				2011	\$182.65
				2010	\$150.43
				2009	\$55.81
				2008	\$78.78
				2005	(\$64.06
				2002	\$137.90
				2001	\$135.79
				1996	\$6.08
				1995	\$1.64
				1987	\$1,777.07
				1986	\$1,830.49
				1985	\$1,541.96
				1	

\$1,516.87

\$177.59



Fund Revenue Distribution For Period From 09-01-2020 To 09-30-2020

District	Fund	Account	Description	Year	Period Revenue
LANE C	OUNTY N	IETROPOLITAN WW SER DIST	ТСТ		
	81-8101	LC METROPOLITAN WW S	ERVICE DISTRICT		
		81-8101-27101	Revenue	2001	\$1.23
				1996	\$0.77
				1995	\$0.23
				1987	\$41.98
				1986	\$34.04
				1985	\$37.62
				1984	\$59.24
				1983	\$7.25
		81-8101-27102	Interest Revenue	2001	\$1.60
				1987	\$115.98
				1986	\$96.20
				1985	\$101.66
				1984	\$115.32
				1983	\$13.79
				Fund Total:	\$626.91
				District Total:	\$626.91
				Totals by Year: 2001	\$2.83
				1996	\$0.77
				1995	\$0.23
				1987	\$157.96
				1986	\$130.24
				1985	\$139.28
				1984	\$174.56
				1983	\$21.04

LANE

Run: 10/1/2020 11:01:39 AM

LANE COUNTY

Fund Revenue Distribution For Period

District Fund	Account	Description	Year	Period Revenue				
LANE COUNTY	LANE COUNTY MWWSDIL							
81-810	2 LANE COUNTY METRO WASTEWAT	ER IN LIEU OF						
	81-8102-27101	Revenue	2001	\$0.07				
	81-8102-27102	Interest Revenue	2001	\$0.10				
			Fund Total:	\$0.17				
			District Total:	\$0.17				
			Totals by Year: 2001	\$0.17				



Fund Revenue Distribution For Period From 09-01-2020 To 09-30-2020

District	Fund	Account	Description	Year	Period Revenue
PORT O	F SIUSL	AW			_
	75-0000	PORT OF SIUSLAW			
		75-0000-27101	Revenue	2019	\$313.54
				2018	\$114.24
				2017	\$80.41
				2016	\$40.75
				2015	\$21.59
				2014	\$13.40
				2013	\$1.08
				2012	\$0.78
				2011	\$0.95
				2010	\$0.76
				2009	\$0.26
				2008	\$0.35
				2005	(\$0.26)
				2002	\$0.47
				2001	\$0.43
				1996	\$0.05
				1995	\$0.01
				1987	\$1.14
				1986	\$2.51
				1985	\$1.67
				1984	\$3.61
				1983	\$0.09
		75-0000-27102	Interest Revenue	2019	\$13.09
				2018	\$13.92
				2017	\$16.58
				2016	\$12.15
				2015	\$9.13
				2014	\$7.16
				2013	\$0.51
				2012	\$0.42
				2011	\$0.58
				2010	\$0.51
				2009	\$0.20
				2008	\$0.29
				2005	(\$0.25)
				2002	\$0.58
				2001	\$0.57
				1987	\$3.14
				1986	\$7.10
				1985	\$5.99
				1984	\$7.18
				1983	\$0.65
		75-0000-27203	In Lieu Of	2020	\$66.50
				Fund Total:	\$763.83



Run: 10/1/2020 11:01:39 AM

Fund Revenue Distribution For Period

From 09-01-2020 To 09-30-2020

	Year	Period Revenue
	District Total:	\$763.83
	Totals by Year: 2020	\$66.50
	2019	\$326.63
	2018	\$128.16
	2017	\$96.99
	2016	\$52.90
	2015	\$30.72
	2014	\$20.56
	2013	\$1.59
	2012	\$1.20
	2011	\$1.53
	2010	\$1.27
	2009	\$0.46
	2008	\$0.64
	2005	(\$0.51
	2002	\$1.05
	2001	\$1.00
	1996	\$0.05
	1995	\$0.01
	1987	\$4.28
	1986	\$9.61
	1985	\$7.66

\$10.79

\$0.74

1984





Fund Revenue Distribution For Period

District	Fund	Account	Description	Year	Period Revenue
WESTER	RN LANE	AMBULANCE DISTRICT			
	65-0000	WESTERN LANE AMBULANCE DIST	TRICT		
		65-0000-27101	Revenue	2019	\$1,512.61
				2018	\$550.66
				2017	\$386.89
				2016	\$195.05
				2015	\$103.47
				2014	\$64.41
				2013	\$5.32
				2012	\$3.85
				2011	\$3.40
				2010	\$2.72
				2009	\$0.94
				2008	\$1.28
				2005	(\$0.67)
				2002	\$0.91
				2001	\$0.85
				1996	\$0.11
				1995	\$0.03
				1987	\$3.99
				1986	\$3.98
				1985	\$5.34
				1984	\$5.10
		05 0000 07400	Laterant December	1983	\$0.44
		65-0000-27102	Interest Revenue	2019	\$63.12
				2018	\$67.04 \$70.73
				2017	\$79.73
				2016	\$58.24 \$43.77
				2015 2014	\$43.77 \$34.44
				2013	\$34.44 \$2.47
				2013	\$2.03
				2012	\$2.05 \$2.05
				2010	\$2.03 \$1.81
				2009	\$0.69
				2008	\$0.89
				2005	(\$0.65)
				2002	\$1.13
				2001	\$1.10
				1987	\$11.03
				1986	\$11.27
				1985	\$13.37
				1984	\$13.37
				1983	\$1.48
		65-0000-27103	Refund Interest Revenue	2020	\$0.00
		65-0000-27203	In Lieu Of	2020	\$357.19
				Fund Total:	\$3,616.25



Run: 10/1/2020 11:01:39 AM

Fund Revenue Distribution For Period

From 09-01-2020 To 09-30-2020

District	Fund	Account	Description	Ye	ear	Period Revenue
				District To	tal:	\$3,616.25
				Totals by Year: 20	020	\$357.19
				20	019	\$1,575.73
				20	018	\$617.70
				20	017	\$466.62
				20	016	\$253.29
				20	015	\$147.24
				20	014	\$98.85
				20	013	\$7.79
				20	012	\$5.88
				20	011	\$5.45
				20	010	\$4.53
				20	009	\$1.63
				20	800	\$2.17
				20	005	(\$1.32
				20	002	\$2.04
				20	001	\$1.95
				19	996	\$0.11
				19	995	\$0.03
				19	987	\$15.02
				19	986	\$15.25
				19	985	\$18.71

\$18.47

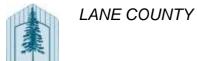
\$1.92



LANE COUNTY

Fund Revenue Distribution For Period From 09-01-2020 To 09-30-2020

CRECON			F10111 09-01-2020 10 09-30-2020		
District	Fund	Account	Description	Year	Period Revenue
DEARBO	ORN ISLA	AND WATER CONTROL D	DISTRICT		
	68-9010	DEARBORN ISLAND	WATER CONTROL DISTRICT		
		68-9010-27101	Revenue	2019	\$4.72
				2018	\$1.79
				2017	\$1.31
				2016	\$1.02
				2015	\$0.54
				2014	\$0.34
				2013	\$0.03
				2012	\$0.03
				2011	\$0.04
		68-9010-27102	Interest Revenue	2019	\$0.18
				2018	\$0.19
				2017	\$0.25
				2016	\$0.31
				2015	\$0.24
				2014	\$0.20
				2013	\$0.01
				2012 2011	\$0.01
				2011	\$0.02
				Fund Total:	\$11.23
				District Total:	\$11.23
				Totals by Year: 2019	\$4.90
				2018	\$1.98
				2017	\$1.56
				2016	\$1.33
				2015	\$0.78
				2014	\$0.54
				2013	\$0.04
				2012	\$0.04
				2011	\$0.06
				L	



Fund Revenue Distribution For Period


District Fund Account	Description	Year	Period Revenue
DEXTER SANITARY DISTRICT			
74-0000 DEXTER SANITARY DISTRICT			
74-0000-27101	Revenue	2019	\$13.00
		2018	\$4.11
		2015	\$0.67
		2014	\$0.79
		2013	\$0.05
		2012	\$0.03
		2011	\$0.04
		2010	\$0.02
		2009	\$0.01
		2008	\$0.02
		2005	(\$0.01)
		2002	\$0.01
		1987	\$0.05
74-0000-27102	Interest Revenue	2019	\$0.55
		2018	\$0.51
		2015	\$0.29
		2014	\$0.42
		2013	\$0.03
		2012	\$0.01
		2011	\$0.02
		2010	\$0.02
		2009	\$0.01
		2005	(\$0.01)
		2002	\$0.01
		1987	\$0.15
		1985	\$0.07
		1984	\$0.07
		1983	\$0.01
		Fund Total:	\$20.95
		District Total:	\$20.95
		Totals by Year: 2019	\$13.55
		2018	\$4.62
		2015	\$0.96
		2014	\$1.21
		2013	\$0.08
		2012	\$0.04
		2011	\$0.06
		2010	\$0.04
		2009	\$0.02
		2008	\$0.02
		2005	(\$0.02)
		2002	\$0.02
		1987	\$0.20
		1985	\$0.07
		1983	\$0.07
		1984	\$0.07
		1903	φυ.υ ι



LANE COUNTY

Fund Revenue Distribution For Period

District	Fund	Account	Description		Year	Period Revenue
FERTILE	DISTRIC	CT IMPROVEMENT				
	68-6830	FERTILE DISTRICT IMPROVEMENT				
		68-6830-27101	Revenue		2019	\$1.50
					2018	\$0.59
					2017	\$0.42
					2016	\$0.21
					2015	\$0.13
					2014	\$0.07
					1987	\$0.01
					1986	\$0.02
					1985	\$0.02
					1984	\$0.02
		68-6830-27102	Interest Revenue		2019	\$0.03
					2018	\$0.03
					2017	\$0.03
					2016	\$0.02
					2015 2014	\$0.01
					1987	\$0.03 \$0.03
					1986	\$0.03 \$0.05
					1985	\$0.05 \$0.05
					1984	\$0.05 \$0.05
				Fund		\$3.32
					_	
				District 1	Total:	\$3.32
				Totals by Year:	2019	\$1.53
					2018	\$0.62
					2017	\$0.45
					2016	\$0.23
					2015	\$0.14
					2014	\$0.10
					1987	\$0.04
					1986	\$0.07
					1985	\$0.07
					1984	\$0.07



Fund Revenue Distribution For Period

District Fund	Account	Description	Year	Period Revenue
M S PARK COMM	IUNITY RELATIONS PROGI	RAM		
57-0000	M S PARK COMMUNITY	RELATIONS FEE		
	57-0000-27101	Revenue	2019	\$44.05
			2018	\$16.96
			2017	\$11.85
			2016	\$6.07
			2015	\$3.84
			2014	\$2.48
			2013	\$0.20
			2012	\$0.15
			2011	\$0.19
			2010	\$0.15
			2009	\$0.05
			2008	\$0.10
			2005	(\$0.08)
			2002	\$0.16
			2001	\$0.16
			1996	\$0.01
	57-0000-27102	Interest Revenue	2019	\$1.83
			2018	\$2.08
			2017	\$2.45
			2016	\$1.81
			2015	\$1.60
			2014	\$1.32
			2013	\$0.09
			2012	\$0.08
			2011	\$0.11
			2010	\$0.11
			2009	\$0.04
			2008	\$0.07
			2005	(\$0.07)
			2002	\$0.20
			2001	\$0.21
			1985	\$1.19
			1984	\$1.20
			1983	\$0.14
			Fund Total:	\$100.80

Run: 10/1/2020 11:01:39 AM

Fund Revenue Distribution For Period

From 09-01-2020 To 09-30-2020

District	Fund	Account	Description Y	Y ear	Period Revenue
			District To	otal:	\$100.80
			Totals by Year: 2	2019	\$45.88
			2	2018	\$19.04
			2	2017	\$14.30
			2	2016	\$7.88
			2	2015	\$5.44
			2	2014	\$3.80
			2	2013	\$0.29
			2	2012	\$0.23
			2	2011	\$0.30
			2	2010	\$0.26
			2	2009	\$0.09
			2	2008	\$0.17
			2	2005	(\$0.15)
			2	2002	\$0.36
			2	2001	\$0.37
			1	1996	\$0.01
			1	1985	\$1.19

\$1.20

\$0.14

LAI

Run: 10/1/2020 11:01:39 AM

LANE COUNTY

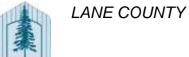
Fund Revenue Distribution For Period

District	Fund	Account	Description	Year	Period Revenue
MOHAW	K DISTR	ICT IMPROVEMENT CO			
	68-6840	MOHAWK DISTRICT IMPROVEMEN	T CO.		
		68-6840-27102	Interest Revenue	1987	\$0.01
				1986	\$0.01
				Fund Total:	\$0.02
				District Total:	\$0.02
				Totals by Year: 1987	\$0.01
				1986	\$0.01



Fund Revenue Distribution For Period From 09-01-2020 To 09-30-2020

District	Fund	Account	Description		Year	Period Revenue
COBURG	G URBAN	RENEWAL DISTRICT				
	50-5006	COBURG URBAN RI	ENEWAL AGENCY			
		50-5006-27101	Revenue		2019	\$377.07
					2018	\$141.58
					2017	\$97.10
					2016	\$47.89
					2015	\$18.70
					2014	\$14.57
					2013	\$0.84
					2012	\$0.95
					2011	\$1.21
					2010	\$0.99
					2009	\$0.39
					2008	\$0.53
					2005	(\$0.44)
		50-5006-27102	Interest Revenue		2019	\$15.72
					2018	\$17.23
					2017	\$20.02
					2016	\$14.30
					2015	\$7.85
					2014	\$7.79
					2013	\$0.39
					2012	\$0.50
					2011	\$0.71
					2010	\$0.65
					2009	\$0.28
					2008	\$0.44
					2005	(\$0.43)
				Fund	l Total:	\$786.83
				Distric	t Total:	\$786.83
				Totals by Year:	2019	\$392.79
					2018	\$158.81
					2017	\$117.12
					2016	\$62.19
					2015	\$26.55
					2014	\$22.36
					2013	\$1.23
					2012	\$1.45
					2011	\$1.92
					2010	\$1.64
					2009	\$0.67
					2008	\$0.97
					2005	(\$0.87)



Fund Revenue Distribution For Period

District	Fund	Account	Description		Year	Period Revenue
COTTAC	SE GROV	E URBAN RENEWAL				
	50-5011	COTTAGE GROVE URBAN RENEWA	L			
		50-5011-27101	Revenue		2002	\$1.36
					2001	\$1.38
					1985	\$7.81
					1984	\$6.92
					1983	\$0.78
		50-5011-27102	Interest Revenue		2002	\$1.68
					2001	\$1.79
					1985	\$4.46
					1984	\$4.04
					1983	\$0.46
				Fund	Total:	\$30.68
				District	Total:	\$30.68
			Totals	s by Year:	2002	\$3.04
					2001	\$3.17
					1985	\$12.27
					1984	\$10.96
					1983	\$1.24



Fund Revenue Distribution For Period From 09-01-2020 To 09-30-2020

District	Fund	Account	Description	Year	Period Revenue
EUGENE	E URBAN	RENEWAL DOWNTOWN			
	50-5031	EUGENE URBAN RENEWAL DOWN	TOWN		
		50-5031-27101	Revenue	2019	\$2,350.74
				2018	\$910.04
				2017	\$576.39
				2016	\$298.64
				2015	\$154.65
				2014	\$93.68
				2013	\$7.62
				2012	\$5.51
				2011	\$7.01
				2010	\$5.50
				2009	\$1.90
				2008	\$2.73
				2005	(\$2.26)
				2002	\$6.35
				2001	\$4.94
				1996	\$0.89
				1995	\$0.22
				1987	\$29.45
				1986	\$34.24
				1985	\$36.70
				1984	\$35.50
				1983	\$4.69
		50-5031-27102	Interest Revenue	2019	\$98.09
		50-5051-27102	merest Revenue	2018	\$98.09 \$110.77
				2017	\$110.77 \$118.85
				2016	\$89.24
				2015	\$65.39
				2014	\$50.05
				2013	\$3.55
				2012	\$2.90
				2011	\$4.20
				2010	\$3.67
				2009	\$1.40
				2008	\$2.29
				2005	(\$2.19)
				2002	\$7.79
				2001	\$6.42
				1987	\$81.35
				1986	\$96.79
				1985	\$83.43
				1984	\$83.62
				1983	\$10.17
		50-5031-27103	Refund Interest Revenue	2020	\$0.00
		50-5031-27203	In Lieu Of	2020	\$649.99
				Fund Total:	\$6,132.90



Run: 10/1/2020 11:01:39 AM

Fund Revenue Distribution For Period

From 09-01-2020 To 09-30-2020

CHARLICH				-0-0	
District	Fund	Account	Description	Year	r Period Revenue
				District Total	sl: \$6,132.90
				Totals by Year: 2020	0 \$649.99
				2019	9 \$2,448.83
				2018	8 \$1,020.81
				2017	7 \$695.24
				2016	6 \$387.88
				2015	5 \$220.04
				2014	4 \$143.73
				2013	3 \$11.17
				2012	2 \$8.41
				2011	1 \$11.21
				2010	0 \$9.17
				2009	9 \$3.30
				2008	8 \$5.02
				2005	5 (\$4.45
				2002	2 \$14.14
				2001	1 \$11.36
				1996	6 \$0.89
				1995	5 \$0.22
				1987	7 \$110.80
				1986	6 \$131.03
				1985	5 \$120.13

\$119.12

\$14.86

1984



Fund Revenue Distribution For Period

District	Fund	Account	Description	Year	Period Revenue
EUGENE	E URBAN	RENEWAL RIVERFRONT			
	50-5033	B EUGENE URBAN RENEWAL RIV	ERFRONT		
		50-5033-27101	Revenue	2019	\$2,550.13
				2018	\$844.08
				2017	\$589.72
				2016	\$278.53
				2015	\$116.39
				2014	\$61.63
				2013	\$5.03
				2012	\$2.84
				2011	\$3.23
				2010	\$2.42
				2009	\$0.81
				2008	\$0.99
				2005	(\$0.69)
				2002	\$1.28
				2001	\$1.46
				1996	\$0.27
				1995	\$0.07
				1987	\$0.29
				1986	\$0.05
		50-5033-27102	Interest Revenue	2019	\$106.41
				2018	\$102.71
				2017	\$121.56
				2016	\$83.21
				2015	\$49.23
				2014	\$32.94
				2013	\$2.34
				2012	\$1.50
				2011	\$1.93
				2010	\$1.62
				2009	\$0.60
				2008	\$0.80
				2005	(\$0.67)
				2002	\$1.56
				2001	\$1.89
				1987	\$0.82
				1986	\$0.15
				1985	\$16.88
				1984	\$16.99
		50 5022 27402	Defined Internet December	1983	\$1.99
		50-5033-27103	Refund Interest Revenue	2020	\$0.00 \$714.40
		50-5033-27203	In Lieu Of	2020	\$714.49
				Fund Total:	\$5,717.48



Run: 10/1/2020 11:01:39 AM

Fund Revenue Distribution For Period

From 09-01-2020 To 09-30-2020

CHARLES					
istrict	Fund	Account	Description	Year	Period Revenue
				District Total:	\$5,717.48
				Totals by Year: 2020	\$714.49
				2019	\$2,656.54
				2018	\$946.79
				2017	\$711.28
				2016	\$361.74
				2015	\$165.62
				2014	\$94.57
				2013	\$7.37
				2012	\$4.34
				2011	\$5.16
				2010	\$4.04
				2009	\$1.41
				2008	\$1.79
				2005	(\$1.36
				2002	\$2.84
				2001	\$3.35
				1996	\$0.27
				1995	\$0.07
				1987	\$1.11
				1986	\$0.20

\$16.88

\$16.99

\$1.99

1985

- The state of the

Run: 10/1/2020 11:01:39 AM

LANE COUNTY

Fund Revenue Distribution For Period

District	Fund	Account	Description	Year	Period Revenue
EUGENE	E URBAN	I RENEWAL SI	_ DOWNTOWN		
	50-5032	EUGENE U	IRBAN RENEWAL SPECIAL LEVY - DOWNTOWN		
		50-5032-2710	2 Interest Revenue	1985	\$53.79
				1984	\$54.16
				1983	\$6.35
				Fund Total:	\$114.30
				District Total:	\$114.30
				Totals by Year: 1985	\$53.79
				1984	\$54.16
				1983	\$6.35

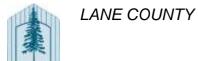
THE REAL PROPERTY.

Run: 10/1/2020 11:01:39 AM

LANE COUNTY

Fund Revenue Distribution For Period

District	Fund	Account	Description	Year	Period Revenue
EUGENE	URBAN	RENEWAL SL RIVERF	RONT		
	50-5034	EUGENE URBAN RE	NEWAL SPECIAL LEVY - RIVERFRONT		
		50-5034-27102	Interest Revenue	1985	\$14.34
				1984	\$14.44
				1983	\$1.69
				Fund Total:	\$30.47
				District Total:	\$30.47
				Totals by Year: 1985	\$14.34
				1984	\$14.44
				1983	\$1.69



Fund Revenue Distribution For Period

District Fund	Account	Description	Year	Period Revenue
SPRINGFIELD	ECONOMIC DEVELOPMENT AGE	NCY		
50-50	56 SPRINGFIELD DOWNTOWN	URBAN RENEWAL		
	50-5056-27101	Revenue	2019	\$744.29
			2018	\$274.73
			2017	\$137.90
			2016	\$53.46
			2015	\$25.88
			2014	\$19.72
			2013	\$1.08
			2012	\$0.45
			2011	\$0.64
			2010	\$0.53
			2009	\$0.24
			2008	\$0.21
	50-5056-27102	Interest Revenue	2019	\$31.05
			2018	\$33.43
			2017	\$28.43
			2016	\$15.93
			2015	\$10.94
			2014	\$10.53
			2013	\$0.51
			2012	\$0.24
			2011	\$0.38
			2010	\$0.37
			2009	\$0.18
			2008	\$0.08
	50-5056-27103	Refund Interest Revenue	2020	\$0.00
	50-5056-27203	In Lieu Of	2020	\$553.01
			Fund Total:	\$1,944.21
50-50				
	50-5057-27101	Revenue	2019	\$950.11
			2018	\$368.22
			2017	\$235.62
			2016	\$124.10
			2015	\$64.13
			2014	\$39.35
			2013	\$2.93
			2012	\$2.14
			2011	\$1.05
			2010	\$0.81
				\$0.31
			2009	
			2008	\$0.50
			2008 2005	\$0.50 (\$0.12
	50-5057-27102	Interest Revenue	2008 2005 2019	\$0.50 (\$0.12 \$39.65
	50-5057-27102	Interest Revenue	2008 2005 2019 2018	\$0.50 (\$0.12 \$39.65 \$44.81
	50-5057-27102	Interest Revenue	2008 2005 2019 2018 2017	\$0.50 (\$0.12 \$39.65 \$44.81 \$48.60
	50-5057-27102	Interest Revenue	2008 2005 2019 2018 2017 2016	\$0.50 (\$0.12 \$39.65 \$44.81 \$48.60 \$37.08
	50-5057-27102	Interest Revenue	2008 2005 2019 2018 2017 2016 2015	\$0.50 (\$0.12 \$39.65 \$44.81 \$48.60 \$37.08 \$27.11
	50-5057-27102	Interest Revenue	2008 2005 2019 2018 2017 2016 2015 2014	\$0.50 (\$0.12 \$39.65 \$44.81 \$48.60 \$37.08 \$27.11
	50-5057-27102	Interest Revenue	2008 2005 2019 2018 2017 2016 2015 2014 2013	\$0.50 (\$0.12 \$39.65 \$44.81 \$48.60 \$37.08 \$27.11 \$21.05
	50-5057-27102	Interest Revenue	2008 2005 2019 2018 2017 2016 2015 2014	\$0.50 (\$0.12 \$39.65 \$44.81 \$48.60 \$37.08 \$27.11 \$21.05 \$1.36 \$1.12



Run: 10/1/2020 11:01:39 AM

Fund Revenue Distribution For Period

CHARGON				
District Fund	Account	Description	Year	Period Revenue
	50-5057-27102	Interest Revenue	2010	\$0.54
			2009	\$0.23
			2008	\$0.42
			2005	(\$0.11)
	50-5057-27103	Refund Interest Revenue	2020	\$0.00
	50-5057-27203	In Lieu Of	2020	\$5,727.30
			Fund Total:	\$7,738.94
			District Total:	\$9,683.15
			Totals by Year: 2020	\$6,280.31
			2019	\$1,765.10
			2018	\$721.19
			2017	\$450.55
			2016	\$230.57
			2015	\$128.06
			2014	\$90.65
			2013	\$5.88
			2012	\$3.95
			2011	\$2.70
			2010	\$2.25
			2009	\$0.96
			2008	\$1.21
			2005	(\$0.23)





Fund Revenue Distribution For Period

District Fund Account	Description		Year	Period Revenue
URBAN RENEWAL AGENCY OF CITY OF FLORENCE				
50-5043 FLORENCE URBAN RENEWAL				
50-5043-27101	Revenue		2019	\$514.07
			2018	\$185.59
			2017	\$115.86
			2016	\$49.95
			2015	\$24.76
			2014	\$15.15
			2013	\$1.16
			2012	\$0.74
			2011	\$1.05
			2010	\$0.79
			2009	\$0.26
			2008	\$0.27
50-5043-27102	Interest Revenue		2019	\$21.48
			2018	\$22.57
			2017	\$23.88
			2016	\$14.96
			2015	\$10.46
			2014	\$8.12
			2013	\$0.54
			2012	\$0.39
			2011	\$0.64
			2010	\$0.52
			2009	\$0.20
50 5040 07400	Defendation of December		2008	\$0.17
50-5043-27103	Refund Interest Revenue		2020	\$0.00
50-5043-27203	In Lieu Of		2020	\$260.07
		Fund	Total:	\$1,273.65
		District	Total:	\$1,273.65
		Totals by Year:	2020	\$260.07
			2019	\$535.55
			2018	\$208.16
			2017	\$139.74
			2016	\$64.91
			2015	\$35.22
			2014	\$23.27
			2013	\$1.70
			2012	\$1.13
			2011	\$1.69
			2010	\$1.31
			2009	\$0.46
			2008	\$0.44





Fund Revenue Distribution For Period

District	Fund	Account	Description	Year	Period Revenue
VENETA	URBAN	RENEWAL AGENCY			
	50-5061	VENETA URBAN RENEWAL AGENC	CY CONTRACTOR OF THE CONTRACTO		
		50-5061-27101	Revenue	2019	\$728.29
				2018	\$259.36
				2017	\$177.61
				2016	\$91.39
				2015	\$51.41
				2014	\$34.33
				2013	\$2.67
				2012	\$1.96
				2011	\$2.40
				2010	\$1.89
				2009	\$0.69
				2008	\$0.91
				2005	(\$0.62)
				2002	\$1.09
				2001	\$0.96
				1996	\$0.02
				1995	\$0.01
				1987	\$0.73
				1986	\$0.81
				1985	\$1.09
		50-5061-27102	Interest Revenue	2019	\$30.42
		00 0001 21 102	morest revenue	2018	\$31.58
				2017	\$36.60
				2016	\$27.29
				2015	\$21.73
				2014	\$18.35
				2013	\$1.23
				2012	\$1.04
				2011	\$1.44
				2010	\$1.27
				2009	\$0.51
				2008	\$0.71
				2005	(\$0.60)
				2002	\$1.32
				2002	\$1.25
				1987	\$2.01
				1986	\$2.30
				1985	\$10.22
				1984	\$9.65
				1983	\$9.65 \$1.13
		50-5061-27103	Refund Interest Revenue	2020	\$0.00
		50-5061-27103	In Lieu Of	2020	\$0.00 \$1,345.52
		30 3001-27203	III LIEU OI	_	
				Fund Total:	\$2,901.97



Run: 10/1/2020 11:01:39 AM

Fund Revenue Distribution For Period

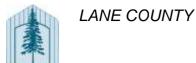
From 09-01-2020 To 09-30-2020

District	Fund	Account	Description	Year	r Period Revenue
				District Total	l: \$2,901.97
				Totals by Year: 2020	31,345.52
				2019	9 \$758.71
				2018	\$290.94
				2017	7 \$214.21
				2016	5 \$118.68
				2015	5 \$73.14
				2014	4 \$52.68
				2013	3 \$3.90
				2012	2 \$3.00
				2011	1 \$3.84
				2010	3.16
				2009	9 \$1.20
				2008	\$1.62
				2005	5 (\$1.22
				2002	2 \$2.41
				2001	1 \$2.21
				1996	\$0.02
				1995	5 \$0.01
				1987	7 \$2.74
				1986	5 \$3.11
				1985	5 \$11.31

\$9.65

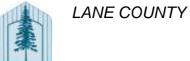
\$1.13

1984



Fund Revenue Distribution For Period

District	Fund Account	Description	Year	Period Revenue
CRESW	ELL WATER CONTROL DISTRICT			
	67-6707 CRESWELL WATER CON	ITROL DISTRICT		
	67-6707-27101	Revenue	2019	\$3.43
			2018	\$0.33
			2017	\$0.24
			2016	\$0.12
			2015	\$0.06
			2014	\$0.03
			1987	\$0.02
			1986	\$0.02
			1984	\$0.02
	67-6707-27102	Interest Revenue	2019	\$0.13
			2018	\$0.01
			2017	\$0.01
			2001	\$0.01
			1987	\$0.04
			1986	\$0.05
			1985	\$0.04
			1984	\$0.05
			Fund Total:	\$4.61
			District Total:	\$4.61
			Totals by Year: 2019	\$3.56
			2018	\$0.34
			2017	\$0.25
			2016	\$0.12
			2015	\$0.06
			2014	\$0.03
			2001	\$0.01
			1987	\$0.06
			1986	\$0.07
			1985	\$0.04
			1984	\$0.07



Fund Revenue Distribution For Period

District	Fund	Account	Description	Year	Period Revenue
JUNCTIO	N CITY	WATER CONTROL-SPECIAL			
(68-6836	JUNCTION CITY WATER CO	ONTROL - SPECIAL DISTRICT		
		68-6836-27101	Revenue	2019	\$34.38
				2018	\$13.65
				2017	\$9.55
				2016	\$4.82
				2015	\$2.63
				2014	\$1.34
				2013	\$0.08
				2012	\$0.05
				2011	\$0.06
				2010	\$0.06
				2009	\$0.02
				2008	\$0.04
				2005	(\$0.03)
				2002	\$0.09
				2001	\$0.10
				1985	\$0.15
				1984	\$0.14
				1983	\$0.03
		68-6836-27102	Interest Revenue	2019	\$1.39
				2018	\$1.68
				2017	\$2.00
				2016	\$1.44
				2015	\$1.14
				2014	\$0.71
				2013	\$0.04
				2012	\$0.03
				2011	\$0.04
				2010	\$0.04
				2009	\$0.02
				2008	\$0.04
				2005	(\$0.03)
				2002	\$0.12
				2001	\$0.12
				1985	\$0.08
				1984	\$0.08
				1983	\$0.02
				Fund Total:	\$76.12

Run: 10/1/2020 11:01:39 AM

Fund Revenue Distribution For Period From 09-01-2020 To 09-30-2020

District	Fund	Account	Description		Year	Period Revenue
				District	Total:	\$76.12
				Totals by Year:	2019	\$35.77
					2018	\$15.33
					2017	\$11.55
					2016	\$6.26
					2015	\$3.77
					2014	\$2.05
					2013	\$0.12
					2012	\$0.08
					2011	\$0.10
					2010	\$0.10
					2009	\$0.04
					2008	\$0.08
					2005	(\$0.06)
					2002	\$0.21
					2001	\$0.22
					1985	\$0.23

\$0.22 \$0.05

1984



Fund Revenue Distribution For Period From 09-01-2020 To 09-30-2020

District Fund	Account	Description	Year	Period Revenue
RIVER ROAD V	VATER CONTROL SUBDISTR	RICT 1		
68-68	45 RIVER ROAD WATER C	CONTROL SUBDISTRICT 1		
	68-6845-27101	Revenue	2019	\$12.98
			2018	\$4.72
			2017	\$3.41
			2016	\$1.70
			2015	\$0.91
			2014	\$0.54
			2013	\$0.05
			2012	\$0.03
			2011	\$0.04
			2010	\$0.03
			2009	\$0.01
			2008	\$0.02
			2005	(\$0.01)
			2002	\$0.02
			2001	\$0.02
			1987	\$0.05
			1986	\$0.05
			1985	\$0.06
			1983	\$0.01
	68-6845-27102	Interest Revenue	2019	\$0.54
			2018	\$0.58
			2017	\$0.71
			2016	\$0.53
			2015	\$0.38
			2014	\$0.29
			2013	\$0.02
			2012	\$0.01
			2011	\$0.02
			2010	\$0.02
			2009	\$0.01
			2005	(\$0.01)
			2002	\$0.02
			2001	\$0.02
			1987	\$0.14
			1986	\$0.15
			1985	\$0.24
			1984	\$0.21
			1983	\$0.02
			Fund Total:	\$28.54

Run: 10/1/2020 11:01:39 AM

Fund Revenue Distribution For Period

From 09-01-2020 To 09-30-2020

District Total: Totals by Year: 2019 2018 2017 2016 2015 2014 2013 2012 2011 2010 2009 2008	\$28.54 \$13.52 \$5.30 \$4.12
2018 2017 2016 2015 2014 2013 2012 2011 2010 2009 2008	\$5.30 \$4.12
2017 2016 2015 2014 2013 2012 2011 2010 2009 2008	\$4.12
2016 2015 2014 2013 2012 2011 2010 2009 2008	
2015 2014 2013 2012 2011 2010 2009 2008	
2014 2013 2012 2011 2010 2009 2008	\$2.23
2013 2012 2011 2010 2009 2008	\$1.29
2012 2011 2010 2009 2008	\$0.83
2011 2010 2009 2008	\$0.07
2010 2009 2008	\$0.04
2009 2008	\$0.06
2008	\$0.05
	\$0.02
	\$0.02
2005	(\$0.02)
2002	\$0.04
2001	\$0.04
1987	\$0.19
1986	\$0.20
1985	\$0.30
1984	+

\$0.03



Fund Revenue Distribution For Period

District Fund	d Account	Description	Year	Period Revenue
BLUE RIVER	WATER DISTRICT			
67-6	705 BLUE RIVER WATER DIS	TRICT		
	67-6705-27101	Revenue	2019	\$21.56
			2018	\$8.13
			2017	\$5.35
			2016	\$2.69
			2015	\$1.40
			2014	\$0.86
			2013	\$0.07
			2012	\$0.05
			2011	\$0.06
			2010	\$0.06
			2009	\$0.02
			2008	\$0.02
			2005	(\$0.02)
			2002	\$0.03
			2001	\$0.03
			1987	\$0.16
			1986	\$0.29
			1985	\$0.37
			1984	\$0.35
			1983	\$0.04
	67-6705-27102	Interest Revenue	2019	\$0.90
			2018	\$1.00
			2017	\$1.09
			2016	\$0.79
			2015	\$0.62
			2014	\$0.45
			2013	\$0.04
			2012	\$0.03
			2011	\$0.04
			2010	\$0.04
			2009	\$0.01
			2005	(\$0.02)
			2002	\$0.04
			2001	\$0.04
			1987	\$0.43
			1986	\$0.82
			1985	\$0.58
			1984	\$0.57
			1983	\$0.06
			Fund Total:	\$49.05

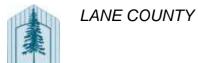
Run: 10/1/2020 11:01:39 AM

Fund Revenue Distribution For Period

From 09-01-2020 To 09-30-2020

District	Fund	Account	Description		Year	Period Revenue
				District	Total:	\$49.05
			T	otals by Year:	2019	\$22.46
					2018	\$9.13
					2017	\$6.44
					2016	\$3.48
					2015	\$2.02
					2014	\$1.31
					2013	\$0.11
					2012	\$0.08
					2011	\$0.10
					2010	\$0.10
					2009	\$0.03
					2008	\$0.02
					2005	(\$0.04)
					2002	\$0.07
					2001	\$0.07
					1987	\$0.59
					1986	\$1.11
					1985	\$0.95
					1984	\$0.92

\$0.10



Fund Revenue Distribution For Period

District Fund Accoun	t	Description	Year	Period Revenue
GLENWOOD WATER DIS	TRICT			
67-6710 GLEN	IWOOD WATER DIST	RICT		
67-6710	-27101	Revenue	2019	\$172.64
			2018	\$65.69
			2017	\$47.85
			2016	\$25.04
			2015	\$13.72
			2014	\$8.79
			2013	\$0.73
			2012	\$0.54
			2011	\$0.67
			2010	\$0.54
			2009	\$0.20
			2008	\$0.29
			2005	(\$0.24)
			2002	\$0.25
			2001	\$0.56
			1996	\$0.07
			1995	\$0.02
			1987	\$1.88
			1986	\$2.01
			1985	\$2.14
			1984	\$2.41
			1983	\$0.29
67-6710	-27102	Interest Revenue	2019	\$7.20
			2018	\$7.98
			2017	\$9.87
			2016	\$7.49
			2015	\$5.82
			2014	\$4.70
			2013	\$0.34
			2012	\$0.28
			2011	\$0.40
			2010	\$0.37
			2009	\$0.16
			2008	\$0.24
			2005	(\$0.24)
			2002	\$0.31
			2001	\$0.72
			1987	\$5.19
			1986	\$5.67
			1985	\$10.14
			1984	\$10.39
			1983	\$1.22
			Fund Total:	\$424.34



Run: 10/1/2020 11:01:39 AM

Fund Revenue Distribution For Period

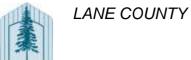
From 09-01-2020 To 09-30-2020

CHARLICH					
District	Fund	Account	Description	Year	Period Revenue
				District Total:	\$424.34
				Totals by Year: 2019	\$179.84
				2018	\$73.67
				2017	\$57.72
				2016	\$32.53
				2015	\$19.54
				2014	\$13.49
				2013	\$1.07
				2012	\$0.82
				2011	\$1.07
				2010	\$0.91
				2009	\$0.36
				2008	\$0.53
				2005	(\$0.48
				2002	\$0.56
				2001	\$1.28
				1996	\$0.07
				1995	\$0.02
				1987	\$7.07
				1986	\$7.68
				1985	\$12.28

\$12.80

\$1.51

1984



Fund Revenue Distribution For Period

District Fund	Account	Description	Year	Period Revenue
HECETA WATER	PUD			
67-671	5 HECETA WATER PUD			
	67-6715-27101	Revenue	2015	\$6.68
			2014	\$4.12
			2013	\$0.34
			2012	\$0.27
			2011	\$0.33
			2010	\$0.27
			2009	\$0.09
			2008	\$0.13
			2005	(\$0.11)
			2002	\$0.14
			2001	\$0.28
			1996	\$0.01
			1987	\$1.59
			1986	\$1.71
			1985	\$2.00
			1984	\$2.46
			1983	\$0.30
	67-6715-27102	Interest Revenue	2015	\$2.82
			2014	\$2.19
			2013	\$0.17
			2012	\$0.15
			2011	\$0.21
			2010	\$0.18
			2009	\$0.07
			2008	\$0.08
			2005	(\$0.10)
			2002	\$0.18
			2001	\$0.35
			1987	\$4.38
			1986	\$4.84
			1985	\$4.73
			1984	\$5.05
			1983	\$0.60
			Fund Total:	\$46.51

Run: 10/1/2020 11:01:39 AM

Fund Revenue Distribution For Period

From 09-01-2020 To 09-30-2020

District	Fund	Account	Description	Year	Period Revenue
			District	Total:	\$46.51
			Totals by Year:	2015	\$9.50
				2014	\$6.31
				2013	\$0.51
				2012	\$0.42
				2011	\$0.54
				2010	\$0.45
				2009	\$0.16
				2008	\$0.21
				2005	(\$0.21)
				2002	\$0.32
				2001	\$0.63
				1996	\$0.01
				1987	\$5.97
				1986	\$6.55
				1985	\$6.73
				1984	\$7.51

\$0.90



Run: 10/1/2020 11:01:39 AM

Fund Revenue Distribution For Period From 09-01-2020 To 09-30-2020

District Fu	nd Account	Description	Year	Period Revenue
JUNCTION C	CITY WATER CONTROL DISTRIC	т		
68-	6835 JUNCTION CITY WATER	CONTROL DISTRICT		
	68-6835-27101	Revenue	2019	\$277.65
			2018	\$98.54
			2017	\$68.69
			2016	\$32.81
			2015	\$17.29
			2014	\$9.94
			2013	\$0.77
			2012	\$0.55
			2011	\$0.72
			2010	\$0.58
			2009	\$0.21
			2008	\$0.29
			2005	(\$0.21)
			2002	\$0.45
			2001	\$0.46
			1996	\$0.07
			1995	\$0.02
			1987	\$2.10
			1986	\$2.26
			1985	\$1.87
			1984	\$1.76
		Interest Revenue	1983	\$0.21
	68-6835-27102		2019	\$11.60
			2018	\$12.00
			2017	\$14.17
			2016	\$9.80
			2015	\$7.30
			2014	\$5.33
			2013	\$0.37
			2012	\$0.29
			2011	\$0.44
			2010	\$0.39
			2009	\$0.16
			2008	\$0.24
			2005	(\$0.20)
			2002	\$0.56
			2001	\$0.60
			1987	\$5.80
			1986	\$6.40
			1985	\$8.34
			1984	\$8.35
			1983	\$0.99
			Fund Total:	\$609.96



Run: 10/1/2020 11:01:39 AM

Fund Revenue Distribution For Period

From 09-01-2020 To 09-30-2020

CREGON			110111 00 01 2020 10 00 00	2020		
District	Fund	Account	Description	Yea	r Period Rev	enue/
				District Tota	al: \$6	09.96
				Totals by Year: 2019	9 \$2	89.25
				2018	8 \$1	10.54
				2017	7 \$	82.86
				2016	6 \$	42.61
				2015	5 \$	24.59
				2014	4 \$	15.27
				2013	3	\$1.14
				2012	2	\$0.84
				201	1	\$1.16
				2010	0	\$0.97
				2009	9	\$0.37
				2008	8	\$0.53
				2009	5 (\$0.41
				2002	2	\$1.01
				200	1	\$1.06
				1996	6	\$0.07
				1999	5	\$0.02
				1987	7	\$7.90
				1986	6	\$8.66
				1988	5 \$	10.21

\$10.11

\$1.20

Run: 10/1/2020 11:01:39 AM

Fund Revenue Distribution For Period

District	Fund	Account	Description		Year	Period Revenue			
MAPLE	MAPLETON WATER DISTRICT								
	67-6720	MAPLETON WATER DISTRICT							
		67-6720-27101	Revenue		1984	\$0.09			
					1983	\$0.02			
		67-6720-27102	Interest Revenue		1984	\$0.06			
					1983	\$0.01			
				Fund	Total:	\$0.18			
				District	Total:	\$0.18			
				Totals by Year:	1984	\$0.15			
					1983	\$0.03			



Fund Revenue Distribution For Period

District Fund Acc	count	Description	Year	Period Revenue
MARCOLA WATER DI	ISTRICT			
67-6725 N	MARCOLA WATER DISTRICT			
67-	6725-27101	Revenue	2019	\$12.00
			2018	\$4.27
			2017	\$2.94
			2016	\$1.44
			2015	\$0.75
			2014	\$0.45
			2013	\$0.04
			2012	\$0.03
			2011	\$0.04
			2010	\$0.02
			2009	\$0.01
			2008	\$0.01
			2005	(\$0.01)
			2002	\$0.01
			2001	\$0.01
			1987	\$0.05
			1986	\$0.05
			1985	\$0.06
			1984	\$0.05
			1983	\$0.01
67-	6725-27102	Interest Revenue	2019	\$0.51
			2018	\$0.52
			2017	\$0.59
			2016	\$0.44
			2015	\$0.30
			2014	\$0.25
			2013	\$0.01
			2011	\$0.02
			2010	\$0.02
			2009	\$0.01
			2005	(\$0.01)
			2002	\$0.02
			2001	\$0.02
			1987	\$0.15
			1986	\$0.15
			1985	\$0.21
			1984	\$0.21
			1983	\$0.02
			Fund Total:	\$25.67

Run: 10/1/2020 11:01:39 AM

Fund Revenue Distribution For Period

From 09-01-2020 To 09-30-2020

District	Fund	Account	Description		Year	Period Revenue
				District	t Total:	\$25.67
				Totals by Year:	2019	\$12.51
					2018	\$4.79
					2017	\$3.53
					2016	\$1.88
					2015	\$1.05
					2014	\$0.70
					2013	\$0.05
					2012	\$0.03
					2011	\$0.06
					2010	\$0.04
					2009	\$0.02
					2008	\$0.01
					2005	(\$0.02)
					2002	\$0.03
					2001	\$0.03
					1987	\$0.20
					1986	\$0.20
					1985	\$0.27

\$0.26

\$0.03

1984



Fund Revenue Distribution For Period

District Fund Accou	ınt	Description	Year	Period Revenue
MCKENZIE PALISADES	WATER SUPPLY CO	DRP		
67-6727 MCI	KENZIE PALISADES	WATER SUPPLY CORP		
67-672	27-27101	Revenue	2019	\$6.02
			2018	\$2.27
			2017	\$1.59
			2016	\$0.80
			2015	\$0.43
			2014	\$0.19
			2005	(\$0.01)
			2002	\$0.01
			2001	\$0.01
			1987	\$0.04
			1986	\$0.06
			1985	\$0.07
			1984	\$0.07
			1983	\$0.01
67-672	27-27102	Interest Revenue	2019	\$0.23
			2018	\$0.27
			2017	\$0.28
			2016	\$0.21
			2015	\$0.17
			2014	\$0.08
			2005	(\$0.01)
			2002	\$0.01
			2001	\$0.01
			1987	\$0.10
			1986	\$0.17
			1985	\$0.18
			1984	\$0.18
			1983	\$0.02
			Fund Total:	\$13.46
	TER DISTRICT BONI	RETIREMENT		
	27-27101	Revenue	1987	\$0.02
73-672	27-27102	Interest Revenue	1987	\$0.06
			1985	\$0.05
			1984	\$0.05
			1983	\$0.01
			Fund Total:	\$0.19

Run: 10/1/2020 11:01:39 AM

Fund Revenue Distribution For Period

From 09-01-2020 To 09-30-2020

District	Fund	Account	Description	Year	Period Revenue
			District	Total:	\$13.65
			Totals by Year:	2019	\$6.25
				2018	\$2.54
				2017	\$1.87
				2016	\$1.01
				2015	\$0.60
				2014	\$0.27
				2005	(\$0.02)
				2002	\$0.02
				2001	\$0.02
				1987	\$0.22
				1986	\$0.23
				1985	\$0.30
				1984	\$0.30

1983

\$0.04



Fund Revenue Distribution For Period From 09-01-2020 To 09-30-2020

District	Fund	Account	Description	Year	Period Revenue
RAINBO	W WATE	ER & FIRE DISTRICT			
	67-673	5 RAINBOW WATER & FIRE DISTRICT			
		67-6735-27101	Revenue	2019	\$1,456.32
				2018	\$524.64
				2017	\$376.73
				2016	\$193.05
				2015	\$103.81
				2014	\$60.93
				2013	\$5.08
				2012	\$3.69
				2011	\$4.43
				2010	\$3.33
				2009	\$1.18
				2008	\$1.60
				2005	(\$1.09)
				2002	\$2.06
				2001	\$1.94
				1996	\$0.20
				1995	\$0.05
				1987	\$3.82
				1986	\$3.73
				1985	\$4.53
				1984	\$4.26
				1983	\$0.70
		67-6735-27102	Interest Revenue	2019	\$60.74
				2018	\$63.85
				2017	\$77.64
				2016	\$57.68
				2015	\$43.90
				2014	\$32.57
				2013	\$2.37
				2012	\$1.94
				2011	\$2.65
				2010	\$2.23
				2009	\$0.87
				2008	\$1.31
				2005	(\$1.06)
				2002	\$2.52
				2001	\$2.52
				1987	\$10.57
				1986	\$10.56
				1985	\$20.92
				1984	\$20.94
		07.0705.07400	Defeed letered D	1983	\$2.58
		67-6735-27103	Refund Interest Revenue	2020	\$0.00
		67-6735-27203	In Lieu Of	2020	\$172.12
				Fund Total:	\$3,344.41



Run: 10/1/2020 11:01:39 AM

Fund Revenue Distribution For Period

From 09-01-2020 To 09-30-2020

CRECON			110111 03-01-2020 10 03-30-	2020	
District	Fund	Account	Description	Year	Period Revenue
				District Total:	: \$3,344.41
				Totals by Year: 2020	\$172.12
				2019	\$1,517.06
				2018	\$588.49
				2017	\$454.37
				2016	\$250.73
				2015	\$147.71
				2014	\$93.50
				2013	\$7.45
				2012	\$5.63
				2011	\$7.08
				2010	\$5.56
				2009	\$2.05
				2008	\$2.91
				2005	(\$2.15
				2002	\$4.58
				2001	\$4.46
				1996	\$0.20
				1995	\$0.05
				1987	\$14.39
				1986	\$14.29
				1985	

\$25.20

\$3.28



Fund Revenue Distribution For Period From 09-01-2020 To 09-30-2020

RIVER ROAD WATER DISTRICT	Period Revenue	Year	Description	Account	Fund	District
67-6740-27101 Revenue 2019 2018 2017 2016 2016 2015 2014 2013 2012 2011 2010 2009 2008 2008 2009 20005 2002 2001 1996 1995 1998 1983 67-6740-27102 Interest Revenue 2019 2018 2017 2010 2017 2019 2018 2017 2010 2019 2019 2018 2017 2010 2019 2019 2018 2017 2010 2019 2019 2018 2017 2010 2019 2019 2019 2019 2019 2019 2019				ATER DISTRICT	ROAD WA	RIVER R
2018 2017 2016 2015 2014 2013 2012 2011 2010 2009 2008 2005 2002 2001 1996 1995 1987 1986 1998 1983 67-6740-27102 Interest Revenue 2019 2018 2016 2016 2016 2016 2017 2016 2016 2016 2016 2016 2016 2016 2016				RIVER ROAD WATER DISTRICT	67-6740	
2017 2016 2015 2014 2013 2012 2011 2010 2009 2008 2005 2002 2001 1996 1995 1987 1984 1983 67-6740-27102 Interest Revenue 2019 2018 2017 2016 2017 2016 2017 2016 2017 2016 2017 2016 2017 2016 2017 2016 2017 2016 2017 2016 2017 2016 2017 2016 2017 2016 2017 2016 2018 2017 2010 2009 2008 2009 2008 2009 2008 2009 2008 2009 2008 2000 2000	\$975.96	2019	Revenue	67-6740-27101		
2016 2014 2013 2012 2011 2010 2009 2008 2005 2002 2001 1996 1995 1987 1986 2018 2019 2018 2019 2018 2017 2016 2016 2015 2016 2016 2015 2016 2016 2015 2016 2016 2016 2016 2017 2016 2017 2016 2018 2019 2018 2019 2018 2019 2018 2019 2018 2019 2019 2018 2010 2009 2008 2009 2008 2009 2008 20005 2002 2001 1987 1986 1985 1984	\$360.82	2018				
2015 2014 2013 2012 2011 2010 2009 2008 2005 2002 2001 1996 1995 1987 1986 1983 67-6740-27102 Interest Revenue 2018 2017 2016 2015 2014 2017 2016 2015 2014 2011 2010 2009 2008 2008 2009 2008 2009 2008 2009 2008 2009 2009	\$252.66	2017				
2014 2013 2012 2011 2011 2010 2009 2008 2008 2005 2002 2001 1996 1995 1987 1986 1985 1984 1983 67-6740-27102 Interest Revenue 2019 2018 2017 2016 2015 2014 2013 2012 2011 2010 2009 2008 2008 2009 2008 2009 2008 2009 2008 2009 2008 2009 2008 2009 2008 2006 2000 2000 2000 2000 2000 2000	\$128.36	2016				
2013 2012 2011 2010 2009 2008 2008 2005 2002 2001 1996 1995 1995 1987 1986 1988 1983 67-6740-27102 Interest Revenue 2019 2018 2017 2016 2017 2016 2017 2016 2017 2016 2019 2019 2019 2019 2010 2019 2019 2019	\$68.11	2015				
2012 2011 2010 2009 2008 2008 2005 2002 2001 1996 1995 1987 1986 1988 1983 67-6740-27102 Interest Revenue 2019 2018 2017 2016 2015 2014 2013 2012 2014 2013 2012 2011 2010 2009 2008 2008 2009 2008 2009 2008 2006 2000 2009 2008 2006 2000 2009 2008 2006 2001 1987 1988 1988	\$42.24	2014				
2011 2010 2010 2010 2008 2008 2008 2005 2002 2001 1996 1995 1987 1986 1988 1983 67-6740-27102 Interest Revenue 2019 2018 2017 2016 2017 2016 2015 2014 2013 2012 2011 2010 2009 2008 2008 2008 2009 2008 2000 2009 2008 2000 2000	\$3.47	2013				
2010 2009 2008 2008 2005 2005 2002 2001 1996 1995 1987 1986 1988 1983 67-6740-27102 Interest Revenue 2018 2017 2016 2015 2014 2013 2011 2010 2009 2008 2009 2008 2005 2001 1987 1986 1987 1986 1988	\$2.51	2012				
2009 2008 2008 2005 2002 2001 1996 1997 1987 1988 1983 67-6740-27102 Interest Revenue 2019 2018 2017 2016 2015 2014 2013 2012 2011 2010 2009 2008 2008 2005 2002 2001 1987 1986 1987 1986 1987	\$2.95	2011				
2008 2005 2002 2001 1996 1995 1998 1987 1988 1988 67-6740-27102 Interest Revenue 2019 2018 2017 2016 2015 2014 2013 2012 2011 2010 2009 2008 2008 2005 2002 2001 1987 1986 1986 1986 1986 1986	\$2.34	2010				
2005 2002 2001 1996 1995 1997 1986 1988 1984 1983 67-6740-27102 Interest Revenue 2019 2018 2017 2016 2017 2016 2014 2013 2012 2011 2010 2009 2008 2009 2008 2009 2008 2000 2001 1987 1986 1985 1984	\$0.81	2009				
2002 2001 1996 1995 1997 1987 1986 1985 1988 1983 67-6740-27102 Interest Revenue 2019 2018 2017 2016 2015 2014 2013 2012 2011 2010 2009 2008 2008 2005 2000 2001 1987 1986 1985 1984 1983	\$1.12	2008				
2002 2001 1996 1995 1997 1987 1986 1985 1988 1983 67-6740-27102 Interest Revenue 2019 2018 2017 2016 2015 2014 2013 2012 2011 2010 2009 2008 2008 2005 2000 2001 1987 1986 1985 1984 1983	(\$0.88)					
2001 1996 1995 1987 1986 1988 1988 1988 1983 67-6740-27102 Interest Revenue 2019 2018 2017 2016 2015 2014 2013 2012 2011 2010 2009 2008 2008 2005 20002 2001 1987 1986 1986 1986 1986 1988	\$1.74	2002				
1995 1987 1986 1985 1984 1983 67-6740-27102 Interest Revenue 2019 2018 2017 2016 2015 2014 2013 2012 2011 2010 2009 2008 2008 2009 2008 20005 2001 1987 1986 1988 1988	\$1.61					
1995 1987 1986 1985 1984 1983 67-6740-27102 Interest Revenue 2019 2018 2017 2016 2015 2014 2013 2012 2011 2010 2009 2008 2008 2009 2008 20005 2001 1987 1986 1988 1988	\$0.24	1996				
1987 1986 1985 1984 1983 67-6740-27102 Interest Revenue 2019 2018 2017 2016 2015 2014 2013 2012 2011 2010 2009 2009 2008 2005 2005 2002 2001 1987 1986 1985 1984	\$0.06					
1986 1985 1984 1983 67-6740-27102 Interest Revenue 2019 2018 2017 2016 2015 2014 2013 2012 2011 2010 2009 2008 2009 2008 2005 2002 2001 1987 1986 1985 1984	\$6.42					
1985 1984 1983 67-6740-27102 Interest Revenue 2019 2018 2017 2016 2015 2014 2013 2012 2011 2010 2009 2008 2008 2005 2002 2001 1987 1986 1985 1984	\$6.81					
1984 1983 67-6740-27102 Interest Revenue 2019 2018 2017 2016 2015 2014 2013 2012 2011 2010 2009 2009 2008 2005 2002 2001 1987 1986 1985 1984	\$8.20					
1983 67-6740-27102 Interest Revenue 2019 2018 2017 2016 2015 2014 2013 2012 2011 2010 2019 2009 2009 2008 2005 2002 2001 1987 1986 1988 1988	\$8.12					
67-6740-27102 Interest Revenue 2019 2018 2017 2016 2015 2015 2014 2013 2012 2011 2010 2009 2009 2008 2008 2005 2002 2001 1987 1986 1985 1984 1983	\$1.06					
2018 2017 2016 2015 2014 2013 2012 2011 2010 2009 2008 2008 2005 2002 2001 1987 1986 1985 1984	\$40.71		Interest Revenue	67-6740-27102		
2017 2016 2015 2014 2013 2012 2011 2010 2009 2008 2005 2002 2001 1987 1986 1985 1984	\$43.90					
2016 2015 2014 2013 2012 2011 2010 2009 2008 2005 2002 2001 1987 1986 1985 1984	\$52.11					
2015 2014 2013 2012 2012 2011 2010 2010 2009 2008 2005 2002 2001 1987 1986 1985 1984 1983	\$38.31					
2014 2013 2012 2011 2011 2010 2009 2008 2005 2002 2001 1987 1986 1985 1984 1983	\$28.79					
2013 2012 2011 2010 2010 2009 2008 2005 2002 2001 1987 1986 1985 1984 1983	\$22.59					
2012 2011 2010 2009 2008 2005 2002 2001 1987 1986 1985 1984	\$1.63					
2011 2010 2009 2008 2005 2002 2001 1987 1986 1985 1984	\$1.32					
2010 2009 2008 2005 2002 2001 1987 1986 1985 1984	\$1.78					
2009 2008 2005 2002 2001 1987 1986 1985 1984 1983	\$1.56					
2008 2005 2002 2001 1987 1986 1985 1984 1983	\$0.60					
2005 2002 2001 1987 1986 1985 1984 1983	\$0.90					
2002 2001 1987 1986 1985 1984 1983	(\$0.86)					
2001 1987 1986 1985 1984 1983	\$2.12					
1987 1986 1985 1984 1983	\$2.09					
1986 1985 1984 1983	\$17.72					
1985 1984 1983	\$19.25					
1984 1983	\$26.45					
1983	\$26.66					
	\$3.20					
67-6740-27103 Refund Interest Revenue 2020	\$0.00	2020	Refund Interest Revenue	67-6740-27103		
67-6740-27203 In Lieu Of 2020	\$173.68					
Fund Total:	\$2,379.24					



Run: 10/1/2020 11:01:39 AM

Fund Revenue Distribution For Period

From 09-01-2020 To 09-30-2020

istrict	Fund	Account	Description	Yea	ar Period Revenue
				District Total	al: \$2,379.24
				Totals by Year: 202	20 \$173.68
				201	19 \$1,016.67
				201	18 \$404.72
				201	17 \$304.77
				201	16 \$166.67
				201	15 \$96.90
				201	14 \$64.83
				201	13 \$5.10
				201	12 \$3.83
				201	11 \$4.73
				201	10 \$3.90
				200	9 \$1.41
				200	08 \$2.02
				200	05 (\$1.74)
				200)2 \$3.86
				200)1 \$3.70
				199	96 \$0.24
				199	95 \$0.06
				198	37 \$24.14
				198	36 \$26.06
				198	35 \$34.65

\$34.78

\$4.26



Run: 10/1/2020 11:01:39 AM

LANE COUNTY

Fund Revenue Distribution For Period

District	Fund	Account	Description		Year	Period Revenue
SHANGE	RI LA WA	TER DISTRICT				
	67-6900	SHANGRI LA WATER DISTRICT				
		67-6900-27101	Revenue		2019	\$52.65
					2018	\$19.27
					2017	\$13.61
					2016	\$6.89
					2015	\$3.70
					2014	\$2.29
					2013	\$0.18
					2012	\$0.13
					2011	\$0.16
					2010	\$0.12
		67-6900-27102	Interest Revenue		2019	\$2.20
					2018	\$2.35
					2017	\$2.80
					2016 2015	\$2.07 \$1.55
					2013	\$1.33 \$1.21
					2014	\$0.08
					2013	\$0.07
					2011	\$0.10
					2010	\$0.09
				Fund	Total:	\$111.52
				District	Total:	\$111.52
				Totals by Year:	2019	\$54.85
					2018	\$21.62
					2017	\$16.41
					2016	\$8.96
					2015	\$5.25
					2014	\$3.50
					2013	\$0.26
					2012	\$0.20
					2011	\$0.26
					2010	\$0.21



Run: 10/1/2020 11:01:39 AM

Fund Revenue Distribution For Period

From 09-01-2020 To 09-30-2020

District	Fund	Account	Description	Yea	ar	Period Revenue
				Report Tota	al:	\$1,742,331.51
				Totals by Year: 202	20	\$391,650.63
				201	19	\$586,526.81
				201	18	\$243,511.15
				201	17	\$185,182.83
				201	16	\$108,752.96
				201	15	\$62,996.83
				201	14	\$50,981.14
				201:	13	\$3,831.69
				201:	12	\$2,780.08
				201	11	\$3,628.92
				201	10	\$3,002.44
				200	09	\$1,290.99
				200	08	\$1,563.84
				200	05	(\$1,319.26)
				200	02	\$2,805.70
				200	01	\$2,663.85
				199	96	\$79.41
				199	95	\$20.59
				198	87	\$19,918.43
				198	86	\$20,209.08
				198	85	\$22,900.45
				198	84	\$22,947.76
				198	83	\$6,405.19

(End of Report)